

Technical Data for Configuring Alfabet with Alfabet Expand

Alfabet Reference Manual

Documentation Version Alfabet 10.13.0

Copyright © 2013 - 2022 Software AG, Darmstadt, Germany and/or Software AG USA Inc., Reston, VA, USA, and/or its subsidiaries and or/its affiliates and/or their licensors.

Use, reproduction, transfer, publication or disclosure is prohibited except as specifically provided for in your License Agreement with Software AG.

The name Software AG and all Software AG product names are either trademarks or registered trademarks of Software AG and/or Software AG USA Inc. and/or its subsidiaries and/or its affiliates and/or their licensors. Other company and product names mentioned herein may be trademarks of their respective owners.

This software may include portions of third-party products. For third-party copyright notices, license terms, additional rights or restrictions, please refer to "License Texts, Copyright Notices and Disclaimers of Third Party Products". For certain specific third-party license restrictions, please refer to section E of the Legal Notices available under "License Terms and Conditions for Use of Software AG Products / Copyright and Trademark Notices of Software AG Products". These documents are part of the product documentation, located at http://softwareag.com/licenses and/or in the root installation directory of the licensed product(s).

Software AG products provide functionality with respect to processing of personal data according to the EU General Data Protection Regulation (GDPR). Where applicable, appropriate steps are documented in the respective administration documentation.

Conventions used in the documentation

Convention	Meaning
Bold	Used for all elements displayed in the Alfabet interface including, for example, menu items, tabs, buttons, dialog boxes, page view names, and commands. Example: Click Finish when setup is completed.
Italics	Used for emphasis, titles of chapters and manuals. this Example: see the <i>Administration</i> reference manual.
Initial Capitals	Used for attribute or property values. Example: The object state Active describes
All Capitals	Keyboard keys Example: CTRL+SHIFT
File > Open	Used for menu actions that are to be performed by the user. Example: To exit an application, select File > Exit
<>	Variable user input Example: Create a new user and enter <user name="">. (Replace < > with variable data.)</user>
i	This is a note providing additional information.
4	This is a note providing procedural information.
	This is a note providing an example.
\triangle	This is a note providing warning information.

Table of Contents

Chapter 1:	Introduction	8
Chapter 2:	Mapping of Classes to Alfabet Capabilities	9
IT Transfo	rmation Server	9
Strategy S	ynchronization	19
Strategic F	Planning	24
IT Finance	Management	28
IT Risk and	l Compliance Management	30
Basic Class	ses	34
Chapter 3:	Business Functions and Their Sub-Functionalities	39
Chapter 4:	Overview of Configurable Features for Object Classes	73
Chapter 5:	Standard Class Keys of Protected Alfabet Object Classes	129
Chapter 6:	Overview of Protected Enumerations	158
Protected	Enumeration: AlfaDocCategory	159
Protected	Enumeration: AppGroupType	161
Protected	Enumeration: BusinessDataAttributeCardinality	161
Protected	Enumeration: BusinessDataAttributeType	161
Protected	Enumeration: ComponentTestResult	161
Protected	Enumeration: ComponentTestType	161
Protected	Enumeration: ContractDeliverableUnit	161
Protected	Enumeration: ContractDependencyType	162
Protected	Enumeration: ContractPaymentType	162
Protected	Enumeration: CustomDiagramViewType	162
Protected	Enumeration: DRP_Access	162
Protected	Enumeration: DRP_ArchivalRule	163
Protected	Enumeration: DRP_Storage	163
Protected	Enumeration: DRP_EncryptionLevel	163
Protected	Enumeration: DRP_Time	163
Protected	Enumeration: DemandClassification	163
Protected	Enumeration: DemandPriority	163
Protected	Enumeration: DiscussionGroupType	164
Protected	Enumeration: DomainType	164
Protected	Enumeration: EnvironmentDefClasses	164
Protected	Enumeration:IssuePriority	164
Protected	Enumeration: NetworkSpatialScope	164
Protected	Enumeration: OperationParameterType	165
Protected	Enumeration: PersonAvailabilityState	165
Protected	Enumeration: PrincipleType	165
Protected	Enumeration: PRJG_Type	165
Protected	Enumeration: ProjectDependencyType	165
Enumerati	on: ProjectArchitectureChangeCategory	166
Protected	Enumeration: Probability	166
Protected	Enumeration: RQICTO_Priority	166
Protected	Enumeration: ROICTO Classification	166

Protected	Enumeration: RQICTO_RequestedObjectTypes	166			
Protected	Enumeration: ServiceProductGroupType	166			
Protected	Enumeration: TimeSeriesGroup	167			
Protected	Enumeration: Feedback_ContactUs_Type	167			
Chapter 7:	Page Views Assigned to Explorer Root Nodes	168			
Chapter 8:	Alfabet Page Views with Preconfigured Editing and Navigation Behavior	171			
Chapter 9:	Standard Views Accessible via Administrative User Profiles	197			
Chapter 10:	Available Standard Reports for Base Object Classes in Configured Reports	205			
Chapter 11:	Overview of Preconfigured Text Templates and Their Variables	209			
•	lates for Activation of User Passwords	212			
Protecte	ed Text Template: ActivationEmailNewPassword	213			
Protecte	ed Text Template: ActivationEmailURLLink	213			
Text Temp	lates for Assignments	214			
Protecte	ed Text Template: AssignmentNew	215			
Protecte	ed Text Template: AssignmentNoteCreated	216			
Protecte	ed Text Template: AssignmentReassigned	217			
Protecte	ed Text Template: AssignmentReminderNotification	218			
Protecte	ed Text Template: AssignmentsReturned	219			
Protecte	ed Text Template: AssignmentStatusChanged	220			
Text Temp	lates for Workflows	221			
Protecte	ed Text Template: WorkflowActivityNew	222			
Protecte	ed Text Template: WorkflowChangeOwner	224			
Protecte	ed Text Template: WorkflowFinished	226			
Protecte	ed Text Template: WorkflowPaused	228			
Protecte	ed Text Template: WorkflowReminder	230			
Protecte	ed Text Template: WorkflowResumed	232			
Protecte	ed Text Template: WorkflowStepDelegated	234			
Protecte	ed Text Template: WorkflowStepEscalated	236			
Protecte	ed Text Template: WorkflowStepRefused	239			
Text Temp	lates for Discussions	241			
Protecte	ed Text Template: DSC_ActivationStandard	242			
Protecte	ed Text Template: DSC_ContributionNotification	243			
Text Temp	lates for Business Support Maps	244			
Protecte	ed Text Template: ITMapNoteCreated	245			
Text Temp	lates for Consistency Monitors	247			
Protecte	ed Text Template: ConsistencyMonitorDefault	248			
Protecte	ed Text Template: ConsistencyMonitorMail	249			
Text Temp	lates for Notification Monitors	250			
Protecte	ed Text Template: NotificationMonitorDefault	251			
Text Temp	lates for Activity, Inactivity, and Date Monitors	251			
Protecte	ed Text Template: MonitorObjectChanged	252			
Protecte	ed Text Template: MonitorObjectCountdownReview	253			
Protecte	ed Text Template: MonitorObjectDateAlert	254			
Protecte	ed Text Template: MonitorObjectNotChanged	255			
Text Temp	lates for the Feedback Bot	256			
Private ⁻	Text Template: FeedbackBot_ContactForm	257			
Private ⁻	Private Text Template: FeedbackBot_SpecificFeedback				

Text Templates for Organizational Changes	259
Protected Text Template: ASMT_ORG_Application	260
Protected Text Template: ASMT_ORG_BusinessProcess	261
Protected Text Template: ASMT_ORG_Demand	261
Protected Text Template: ASMT_ORG_Goal	262
Protected Text Template: ASMT_ORG_ICTObject	263
Protected Text Template: ASMT_ORG_Map	263
Protected Text Template: ASMT_ORG_MarketProduct	264
Protected Text Template: ASMT_ORG_Organization	264
Protected Text Template: ASMT_ORG_Project	265
Protected Text Template: ASMT_ORG_Solution	266
Protected Text Template: ASMT_ORG_Strategy	266
Protected Text Template: ASMT_ORG_Strategic_TacticalBS	267
Protected Text Template: ASMT_ORG_VirtualOrganization	267
Protected Text Template: ASMT_ORG_Artifact	268
Protected Text Template: ASMT_ORG_Change	269
Text Templates for Business Process Changes	269
Protected Text Template: ASMT_PROC_Application	270
Protected Text Template: ASMT_PROC_BusinessProcess	271
Protected Text Template: ASMT_PROC_Component	272
Protected Text Template: ASMT_PROC_Demand	272
Protected Text Template: ASMT_PROC_Map	273
Protected Text Template: ASMT_PROC_Organization	274
Protected Text Template: ASMT_PROC_Project	274
Protected Text Template: ASMT_PROC_Strategic_TacticalBS	275
Protected Text Template: ASMT_PROC_Artifact	275
Protected Text Template: ASMT_PROC_Change	276
Protected Text Template: TextTemp_ObjectChangeDefaultResponsible	277
Chapter 12: Overview of GUI Scheme Attributes	278
Attributes Displayed in the Grid Section: Application	279
Attributes Displayed in the Grid Section: Application Header	291
Attributes Displayed in the Grid Section: AlfaBot and Automated Assistant Positions	295
Attributes Displayed in the Grid Section: Caption Styling	296
Attributes Displayed in the Grid Section: Cockpits	297
Attributes Displayed in the Grid Section: Dataset Header Design	297
Attributes Displayed in the Grid Section: Data Rows Highlighting	298
Attributes Displayed in the Grid Section: Explorer Tree	300
Attributes Displayed in the Grid Section: Floating Presentation Toolbar	301
Attributes Displayed in the Grid Section: Global Control Skins	301
Attributes Displayed in the Grid Section: Light-Weight Text Pop-Ups	302
Attributes Displayed in the Grid Section: Login Form	304
Attributes Displayed in the Grid Section: Logos	308
Attributes Displayed in the Grid Section: Message Boxes	309
Attributes Displayed in the Grid Section: Popup Window	312
Attributes Displayed in the Grid Section: Presentation Gantt	312
Attributes Displayed in the Grid Section: Presentation Matrix	313
Attributes Displayed in the Grid Section: Secondary Window Skins	314
Attributes Displayed in the Grid Section: Slide-In Toolbar	319
Attributes Displayed in the Grid Section: Toolbars	321

Attributes Displayed in the Grid Section: View Tabs	322
Attributes Displayed in the Grid Section: Windows Caption Styling	324
Chapter 13: Overview of Views Available for Project Management	326
Standard Workspaces and Views Available for Projects	326
Standard Workspaces and Views Available for Project Baselines	337
Standard Workspaces and Views Available for Project Scenarios	342
Standard Workspaces and Views Available for Project Solutions	349
Chapter 14: Overview of Monitored Contexts	360
Chapter 15: Workflow Diagram Capability	362
Diagram Menu	362
Edit Menu	362
View Menu	363
Format Menu	363
Diagram Property Window	365
Index	369

Chapter 1: Introduction

This reference manual is an addendum to the reference manual *Configuring Alfabet with Alfabet Expand*. It provides various tables with information that will help you configure your Alfabet solution. The following information is available:

- <u>Introduction</u>
- Mapping of Classes to Alfabet Capabilities
- Business Functions and Their Sub-Functionalities
- Overview of Configurable Features for Object Classes
- Standard Class Keys of Protected Alfabet Object Classes
- Overview of Protected Enumerations
- Page Views Assigned to Explorer Root Nodes
- Alfabet Page Views with Preconfigured Editing and Navigation Behavior
- Standard Views Accessible via Administrative User Profiles
- Available Standard Reports for Base Object Classes in Configured Reports
- Overview of Preconfigured Text Templates and Their Variables
- Overview of GUI Scheme Attributes
- Overview of Views Available for Project Management
- Overview of Monitored Contexts
- Workflow Diagram Capability

Chapter 2: Mapping of Classes to Alfabet Capabilities

Each Alfabet object class is assigned to one of Alfabet's go-to-market capabilities. The following displays each capability and the object classes assigned to it. Please note that some object classes are not mapped to a capability. These are object classes are listed in the section Basic Classes and are available regardless of the capabilities your enterprise has purchased.

IT Transformation Server

Capability	Class Name	Class Caption
Application Architecture Def- inition	Application	Application
Application Architecture Definition	ApplicationDiagram	Application Diagram
Application Architecture Definition	BusinessSupport	Operational Business Support
Application Architecture Definition	CustomApplicationDiagram	Application Diagram
Application Architecture Definition	Deployment	Deployment
Application Architecture Definition	DeploymentDiagram	Deployment Diagram
Application Architecture Definition	ICT0bject	ICT Object
Application Architecture Definition	ICTObjectCategory	ICT Object Category
Application Architecture Definition	LocalComponent	Local Component
Application Architecture Def- inition	Peripheral	Peripheral

Capability	Class Name	Class Caption
Application Architecture Definition	SimpleDeployment	Simple Deployment
Application Architecture Def- inition	Stack	Stack
Application Portfolio Govern- ance	ApplicationGroup	Application Group
Application Portfolio Govern- ance	ICTObjectGroup	ICT Object Group
Application Portfolio Govern- ance	PeripheralGroup	Peripheral Group
Architecture Evaluation	AspectIndicator	Aspect Indicator
Architecture Evaluation	ColorRule	Color Rule
Architecture Evaluation	ColorRuleGroup	Color Rule Group
Architecture Evaluation	ColorRuleResult	Color
Architecture Evaluation	DiagramView	Diagram View
Architecture Evaluation	DiagramViewItem	Diagram View Item
Architecture Evaluation	EvaluationType	Evaluation Type
Architecture Evaluation	FrameworkGroup	Framework Group
Architecture Evaluation	FWG_NavigationDiagram	Framework Group Navigation Diagram
Architecture Evaluation	Indicator	Indicator

Capability	Class Name	Class Caption
Architecture Evaluation	IndicatorTimeSeries	Time Series Period
Architecture Evaluation	IndicatorType	Indicator Type
Architecture Evaluation	IndicatorTypeComputa- tionRule	Computation Rule
Architecture Evaluation	ITPortfolio	Portfolio
Architecture Evaluation	PrioritizationScheme	Prioritization Scheme
Architecture Evaluation	UserGlobalData	User Global Data
Business Capability Manage- ment	BFActivity	Activity
Business Capability Manage- ment	BFAssociation	Association
Business Capability Manage- ment	BFCategory	Business Function Category
Business Capability Manage- ment	BFDimension	Business Dimemsion Connection
Business Capability Manage- ment	BFEvent	Event
Business Capability Manage- ment	BFFlow	Flow
Business Capability Manage- ment	BFGateway	Gateway
Business Capability Manage- ment	BFMessageFlow	Message Flow

Capability	Class Name	Class Caption
Business Capability Manage- ment	BFSequenceFlow	Sequence Flow
Business Capability Manage- ment	BFServiceActivity	Service Activity
Business Capability Manage- ment	BPInformationFlow	Business Process Information Flow
Business Capability Manage- ment	BPRule	Business Process Rule
Business Capability Manage- ment	BusinessAppraisal	Business Appraisal
Business Capability Manage- ment	BusinessCapabilityMap	Capability Map
Business Capability Manage- ment	BusinessFunction	Business Function
Business Capability Manage- ment	BusinessProcessServiceDia- gram	Business Process Service Diagram
Business Capability Manage- ment	BusinessService	Business Service
Business Capability Manage- ment	CapabilityAspect	Capability Aspect
Business Capability Manage- ment	CapabilityIndicator	Capability Indicator
Business Capability Manage- ment	Domain	Domain
Business Capability Manage- ment	DomainApplicationDiagram	Domain Application Diagram

Capability	Class Name	Class Caption
Business Capability Manage- ment	DomainFunctionDiagram	Domain Function Diagram
Business Capability Manage- ment	DomainGroup	Domain Group
Business Capability Manage- ment	FunctionalModule	Functional Module
Business Capability Manage- ment	IFTargetService	Targeted Business Service
Business Capability Manage- ment	Operation	Business Function Operation
Business Capability Manage- ment	OperationParameter	Operation Parameter
Business Capability Manage- ment	ServiceMapping	Service Mapping
Business Capability Manage- ment	ValueStream	Value Stream
Business Capability Manage- ment	ValueStreamCondition	Value Stream Condition
Business Capability Manage- ment	ValueStreamGroup	Value Stream Group
Business Capability Manage- ment	ValueStreamStep	Value Stream Step
Business Capability Manage- ment	ValueStreamValue	Value Stream Delivered Value
Business Process Definition	BusinessDocument	Business Document

Capability	Class Name	Class Caption
Business Process Definition	BusinessProcess	Business Process
Business Process Definition	BusinessProcessDiagram	Business Process Diagram
Business Process Definition	BusinessProcessGroup	Business Process Group
Business Process Definition	BusinessProcessModel	Business Process Model
Business Process Definition	BusinessProcessModelVersion	Business Process Model Version
Business Process Definition	BusinessProcessVariant	Business Process Variant
Business Process Definition	BusinessProcessVersion	Business Process Version
Business Process Definition	BusinessRole	Business Role
Information Architecture Definition	BusinessData	Business Data
Information Architecture Definition	Business0bject	Business Object
Information Architecture Definition	ConnectionDataFormat	Connection Data Format
Information Architecture Definition	ConnectionFrequency	Connection Frequency
Information Architecture Definition	ConnectionMethod	Connection Method
Information Architecture Definition	ConnectionType	Connection Type
Information Architecture Definition	InformationFlow	Information Flow

Capability	Class Name	Class Caption
Information Architecture Definition	InterfaceSystem	Interface System
Information Portfolio Govern- ance	BusinessDataAttribute	Business Data Attribute
Information Portfolio Govern- ance	BusinessDataUsage	Business Data Usage
Information Portfolio Govern- ance	BusinessObjectCategory	Business Object Category
Information Portfolio Govern- ance	ProposedInformationFlow	Proposed Information Flow
Organization Definition	Legal0wnership	Legal Ownership
Organization Definition	OrgaUnit	Organization
Organization Definition	Vendor	Vendor
Roadmapping	ICT0bjectVirtual	ICT Object Virtual
Roadmapping	TimeStatus	Time Status
Technology Architecture Definition	Component	Component
Technology Architecture Definition	DeploymentElement	Deployment Element
Technology Architecture Definition	DeploymentInformationFlow	Deployment Information Flow
Technology Architecture Definition	Device	Device

Capability	Class Name	Class Caption
Technology Architecture Definition	DeviceDiagram	Device Diagram
Technology Architecture Definition	Network	Network
Technology Architecture Definition	NetworkDiagram	Network Diagram
Technology Architecture Definition	NetworkRoute	Network Route
Technology Architecture Definition	Platform	Platform
Technology Architecture Definition	PlatformDiagram	Platform Diagram
Technology Architecture Definition	PlatformElement	Platform Element
Technology Architecture Definition	PlatformInformationFlow	Platform Information Flow
Technology Architecture Definition	PlatformLayer	Platform Layer
Technology Architecture Definition	PlatformTemplate	Platform Template
Technology Architecture Definition	PlatformTier	Platform Tier
Technology Architecture Definition	Service	Technical Service
Technology Architecture Definition	ServiceDataTypes	Technical Service Data Types

Capability	Class Name	Class Caption
Technology Architecture Definition	ServiceOperation	Technical Service Operation
Technology Architecture Definition	ServiceOperationMethod	Technical Service Operation Method
Technology Architecture Definition	ServiceOperationMethodPa- rameter	Technical Service Operation Method Parameter
Technology Architecture Definition	StackElement	Stack Element
Technology Architecture Definition	StackItem	Stack Item
Technology Architecture Definition	StandardPlatform	Standard Platform
Technology Architecture Definition	StandardPlatformDiagram	Standard Platform Diagram
Technology Portfolio Govern- ance	ComponentCatalog	Component Catalog
Technology Portfolio Govern- ance	ComponentCatalogElement	Component Catalog Element
Technology Portfolio Govern- ance	ComponentCategory	Component Category
Technology Portfolio Govern- ance	ComponentGroup	Component Group
Technology Portfolio Govern- ance	ComponentTest	Component Test
Technology Portfolio Govern- ance	DeviceComposition	Device Composition

Capability	Class Name	Class Caption
Technology Portfolio Govern- ance	DeviceDetail	Device Detail
Technology Portfolio Govern- ance	DeviceGroup	Device Group
Technology Portfolio Govern- ance	EnvironmentDef	Technical Environment Definition
Technology Portfolio Govern- ance	EnvironmentItem	Technical Environment Item
Technology Portfolio Govern- ance	EnvironmentItemDef	Technical Environment Definition Item
Technology Portfolio Govern- ance	ICTObjectCatalogElement	ICT Object Catalog Element
Technology Portfolio Govern- ance	ITCapability	IT Capability
Technology Portfolio Govern- ance	ITCapabilityMap	Technology Support Map
Technology Portfolio Govern- ance	ITCapabilityMapFolder	Technology Support Map Folder
Technology Portfolio Govern- ance	ITCapUsage	IT Capability Usage
Technology Portfolio Govern- ance	MasterPlatform	Master Platform
Technology Portfolio Govern- ance	MasterPlatformCategory	Master Platform Category
Technology Portfolio Govern- ance	MasterPlatformElement	Master Platform Element

Capability	Class Name	Class Caption
Technology Portfolio Govern- ance	PlatformCatalogElement	Standard Platform Catalog Element
Technology Portfolio Govern- ance	PlatformElementDependency	Platform Element Dependency
Technology Portfolio Govern- ance	ProposedLocalComponent	Proposed Local Component
Technology Portfolio Govern- ance	StandardPlatformCategory	Standard Platform Category
Technology Portfolio Govern- ance	Technology	Technology
Technology Portfolio Govern- ance	TechnologyGroup	Technology Group

Strategy Synchronization

Capability	Class Name	Class Caption
Business Capability Manage- ment	BFActivity	Activity
Business Capability Manage- ment	BFAssociation	Association
Business Capability Manage- ment	BFCategory	Business Function Category
Business Capability Manage- ment	BFDimension	Business Dimemsion Connection
Business Capability Manage- ment	BFEvent	Event

Capability	Class Name	Class Caption
Business Capability Manage- ment	BFFlow	Flow
Business Capability Manage- ment	BFGateway	Gateway
Business Capability Manage- ment	BFMessageFlow	Message Flow
Business Capability Manage- ment	BFSequenceFlow	Sequence Flow
Business Capability Manage- ment	BFServiceActivity	Service Activity
Business Capability Manage- ment	BPInformationFlow	Business Process Information Flow
Business Capability Manage- ment	BPRule	Business Process Rule
Business Capability Manage- ment	BusinessAppraisal	Business Appraisal
Business Capability Manage- ment	BusinessCapabilityMap	Capability Map
Business Capability Manage- ment	BusinessFunction	Business Function
Business Capability Manage- ment	BusinessProcessServiceDia- gram	Business Process Service Diagram
Business Capability Manage- ment	BusinessService	Business Service
Business Capability Manage- ment	CapabilityAspect	Capability Aspect

Capability	Class Name	Class Caption
Business Capability Manage- ment	CapabilityIndicator	Capability Indicator
Business Capability Manage- ment	Domain	Domain
Business Capability Manage- ment	DomainApplicationDiagram	Domain Application Diagram
Business Capability Manage- ment	DomainFunctionDiagram	Domain Function Diagram
Business Capability Manage- ment	DomainGroup	Domain Group
Business Capability Manage- ment	FunctionalModule	Functional Module
Business Capability Manage- ment	IFTargetService	Targeted Business Service
Business Capability Manage- ment	Operation	Business Function Operation
Business Capability Manage- ment	OperationParameter	Operation Parameter
Business Capability Manage- ment	ServiceMapping	Service Mapping
Business Capability Manage- ment	ValueStream	Value Stream
Business Capability Manage- ment	ValueStreamCondition	Value Stream Condition
Business Capability Manage- ment	ValueStreamGroup	Value Stream Group

Capability	Class Name	Class Caption
Business Capability Manage- ment	ValueStreamStep	Value Stream Step
Business Capability Manage- ment	ValueStreamValue	Value Stream Delivered Value
Business IT Synchronization	ITPolicy	Policy
Business IT Synchronization	ITPolicyArch	Policy Architecture Connection
Business IT Synchronization	ITPolicyGroup	Policy Group
Business IT Synchronization	ITStrategy	IT Strategy
Business IT Synchronization	ITStrategyMap	IT Strategy Map
Business IT Synchronization	ITStrategyMapFolder	IT Strategy Folder
Business IT Synchronization	Principle	Principle
Business IT Synchronization	StrategicBusinessSupport	Strategic Business Support
Business Model Definition	Brand	Brand
Business Model Definition	BusinessRoleArch	Business Role Relationship
Business Model Definition	CustomerSegment	Customer Segment
Business Model Definition	Market	Market
Business Model Definition	MarketProduct	Market Product
Business Model Definition	MarketProductGroup	Market Product Group

Capability	Class Name	Class Caption
Business Model Definition	SalesChannel	Sales Channel
Business Strategy Validation	IndicatorTimeSeriesGroup	Time Series Group
Business Strategy Validation	ValueArc	Value Arc
Business Strategy Validation	ValueNode	Value Node
Business Strategy Validation	ValueNodeArch	Value Node Architecture Connection
Business Strategy Validation	VMMeasure	Measure
Business Strategy Validation	VMMeasureCategory	Measure Type Category
Business Strategy Validation	VMMeasureType	Measure Type
Business Strategy Validation	VMMeasureTypeArch	Measure Type Architecture Connection
Business Strategy Validation	VMObjective	Objective
Business Strategy Validation	VMPerspective	Perspective
Operating Model Planning	BusinessSupport	Operational Business Support
Operating Model Planning	Virtual0rgaUnit	Virtual Organization

Strategic Planning

Capability	Class Name	Class Caption
Agile Portfolios and Feature Management	Feature	Feature
Demand Management	Demand	Demand
Demand Management	DemandArch	Demand Architecture Connection
Demand Management	DemandGroup	Demand Group
Demand Management	ProcessGap	Business Process Gap
Demand Management	RequestICTO	ICT Object Request
Project and Release Design	AdHocMilestone	Ad-Hoc Milestone
Project and Release Design	EnterpriseMilestone	Enterprise Milestone
Project and Release Design	EnterpriseRelease	Enterprise Release
Project and Release Design	Milestone	Milestone
Project and Release Design	OrganizationGroup	Organization Group
Project and Release Design	ProjectDependency	Project Dependency
Project and Release Design	ProjectTemplate	Project Template
Project and Release Design	ReleaseItem	Enterprise Release Item
Project and Release Design	Skill	Skill
Project and Release Design	SkillOffer	Skill Offer

Capability	Class Name	Class Caption
Project and Release Design	SkillRequest	Skill Request
Project and Release Design	Staff	Staff
Project Portfolio Governance	AsIsArchitectureDiagram	As-Is Architecture Diagram
Project Portfolio Governance	BlockoutCalendar	Enterprise Calendar
Project Portfolio Governance	BlockoutCalendarItem	Calendar Item
Project Portfolio Governance	CCAllocScenario	Cost Center Allocation Scenario
Project Portfolio Governance	Issue	Issue
Project Portfolio Governance	PersonCalendar	Personal Calendar
Project Portfolio Governance	Project	Project
Project Portfolio Governance	ProjectArch	Project Architecture Connection
Project Portfolio Governance	ProjectBucketAllocation	Project Bucket Allocation
Project Portfolio Governance	ProjectGroup	Project Group
Project Portfolio Governance	ProjectRank	Project Portfolio Rank
Project Portfolio Governance	Timesheet	Timesheet
Project Portfolio Governance	TimeTrack	Time Tracking
Scenario Management	ITSolutionMap	Solution Map
Scenario Management	ProjectDeliverable	Project Deliverable

Capability	Class Name	Class Caption
Scenario Management	SolutionApplication	Solution Application
Scenario Management	SolutionApplicationDiagram	Solution Architecture Diagram
Scenario Management	SolutionBusinessData	Solution Business Data
Scenario Management	SolutionBusinessProcess	Solution Business Process
Scenario Management	SolutionBusinessProcess- Model	Solution Business Process Model
Scenario Management	SolutionBusinessService	Solution Business Service
Scenario Management	SolutionBusinessSupport	Solution Business Support
Scenario Management	SolutionComponent	Solution Component
Scenario Management	SolutionDevice	Solution Device
Scenario Management	SolutionDomain	Solution Domain
Scenario Management	SolutionDomainProject	Solution Domain Project
Scenario Management	SolutionFunctionalModule	Solution Functional Module
Scenario Management	SolutionInformationFlow	Solution Information Flow
Scenario Management	SolutionLocalComponent	Solution Local Component
Scenario Management	SolutionPeripheral	Solution Peripheral
Scenario Management	SolutionPlatform	Solution Platform

Capability	Class Name	Class Caption
Scenario Management	SolutionPlatformElement	Solution Platform Element
Scenario Management	SolutionPlatformInfor- mationFlow	Solution Platform Information Flow
Scenario Management	SolutionService	Solution Technical Service
Scenario Management	SolutionServiceMethod	Solution Technical Service Operation Method
Scenario Management	SolutionServiceOperation	Solution Technical Service Operation
Scenario Management	SolutionStandardPlatform	Solution Standard Platform
Service Product Portfolio Governance	ITResource	Resource Request
Service Product Portfolio Governance	ServiceItem	Service Product Item
Service Product Portfolio Governance	ServiceProduct	Service Product
Service Product Portfolio Governance	ServiceProductGroup	Service Product Group
Service Product Portfolio Governance	SLA	Service Level Agreement
Target Architecture Design	BPMFilter	Business Process Model Filter
Target Architecture Design	BPMFilterItem	Business Process Model Filter Item
Target Architecture Design	ITMapView	Map View
Target Architecture Design	ITMasterPlan	Master Plan

Capability	Class Name	Class Caption
Target Architecture Design	ITMasterPlanFolder	Master Plan Folder
Target Architecture Design	ITMasterPlanMap	Master Plan Map
Target Architecture Design	Migration	Migration
Target Architecture Design	MigrationDiagram	Migration Diagram
Target Architecture Design	MigrationGroup	Migration Group
Target Architecture Design	MigrationLink	Migration Rule
Target Architecture Design	SBBDiagram	Solution Building Block Diagram
Target Architecture Design	SBBInformationFlow	Solution Building Block Information Flow
Target Architecture Design	SystemBuildingBlock	Solution Building Block
Target Architecture Design	TacticalBusinessSupport	Tactical Business Support

IT Finance Management

Capability	Class Name	Class Caption
Contract and Vendor Management	Contract	Contract
Contract and Vendor Management	ContractDeliverable	Contract Deliverable
Contract and Vendor Management	ContractDeliverableUsage	Contract Deliverable Usage
Contract and Vendor Management	ContractDependency	Contract Dependency

Capability	Class Name	Class Caption
Contract and Vendor Management	ContractGroup	Contract Group
Contract and Vendor Management	ContractItem	Contract Item
Contract and Vendor Management	ContractPayment	Contract Payment
Contract and Vendor Management	Vendor	Vendor
Contract and Vendor Management	VendorGroup	Vendor Group
Contract and Vendor Management	VendorProduct	Vendor Product
Contract and Vendor Management	VendorProductCategory	Vendor Product Category
Contract and Vendor Management	VendorProductGroup	Vendor Product Group
Investment Optimization	BenefitValue	Benefit Value
Investment Optimization	Bucket	Bucket
Investment Optimization	BudgetValue	Budget Value
Investment Optimization	BusinessCase	Business Case
Investment Optimization	CashoutValue	Cashout Value
Investment Optimization	CostCentreAllocation	Cost Center Allocation
Investment Optimization	IncomeType	Income Type
Investment Optimization	SpendLimit	Spend Limit
Opex Optimization	BudgetValue	Budget Value

Capability	Class Name	Class Caption
Opex Optimization	CostCentre	Cost Center
Opex Optimization	CostCentreAllocation	Cost Center Allocation
Opex Optimization	CostCentreGroup	Cost Center Group
Opex Optimization	CostCentreType	Cost Center Type
Opex Optimization	ServiceContract	Service Contract
Opex Optimization	ServiceContractContribution	Service Contract Contribution
Opex Optimization	ServiceContractTemplate	Service Contract Template

IT Risk and Compliance Management

Capability	Class Name	Class Caption
Application Risk Manage- ment	IndicatorLookupTable	Indicator Lookup Table
Application Risk Manage- ment	Risk	Risk
Application Risk Manage- ment	RiskClassSetting	Class-Based Risk Management Tem- plate
Application Risk Manage- ment	RiskGroup	Risk Management Group
Application Risk Manage- ment	RiskManagementTemplate	Risk Management Template

Capability	Class Name	Class Caption
Application Risk Manage- ment	RiskMitigation	Risk Mitigation
Application Risk Manage- ment	RiskObject	Risk Object
Application Risk Manage- ment	RiskSet	Risk Template
Application Risk Manage- ment	Threat	Threat
Application Risk Manage- ment	ThreatGroup	Threat Group
Compliance Management	ComplianceControl	Compliance Control
Compliance Management	ComplianceControllnstance	Compliance Project Control
Compliance Management	ComplianceControlSet	Compliance Control Set
Compliance Management	ComplianceControlSet- Instance	Compliance Project
Compliance Management	ComplianceDomain	Compliance Domain
Compliance Management	ComplianceIndicator	Compliance Indicator
Compliance Management	CompliancePolicy	Compliance Policy
Information Risk Manage- ment	DataRetentionPolicy	Data Retention Policy
Information Risk Manage- ment	IndicatorLookupTable	Indicator Lookup Table

Capability	Class Name	Class Caption
Information Risk Manage- ment	Risk	Risk
Information Risk Manage- ment	RiskClassSetting	Class-Based Risk Management Tem- plate
Information Risk Manage- ment	RiskGroup	Risk Management Group
Information Risk Manage- ment	RiskManagementTemplate	Risk Management Template
Information Risk Manage- ment	RiskMitigation	Risk Mitigation
Information Risk Manage- ment	RiskObject	Risk Object
Information Risk Manage- ment	RiskSet	Risk Template
Project Risk Management	IndicatorLookupTable	Indicator Lookup Table
Project Risk Management	MilestoneHistory	Milestone History Object
Project Risk Management	ProjectIndicator	Project Indicator
Project Risk Management	Risk	Risk
Project Risk Management	RiskClassSetting	Class-Based Risk Management Tem- plate
Project Risk Management	RiskGroup	Risk Management Group
Project Risk Management	RiskManagementTemplate	Risk Management Template

Capability	Class Name	Class Caption
Project Risk Management	RiskMitigation	Risk Mitigation
Project Risk Management	RiskObject	Risk Object
Project Risk Management	RiskSet	Risk Template
Risk Management	AffectedArch	Risk Mitigation Architecture Connection
Risk Management	DataRetentionPolicy	Data Retention Policy
Risk Management	IndicatorLookupTable	Indicator Lookup Table
Risk Management	MilestoneHistory	Milestone History Object
Risk Management	ProjectIndicator	Project Indicator
Risk Management	Risk	Risk
Risk Management	RiskClassSetting	Class-Based Risk Management Tem- plate
Risk Management	RiskGroup	Risk Management Group
Risk Management	RiskManagementTemplate	Risk Management Template
Risk Management	RiskMitigation	Risk Mitigation
Risk Management	RiskMitigationCategory	Risk Mitigation Template Category
Risk Management	RiskMitigationTemplate	Risk Mitigation Template
Risk Management	RiskObject	Risk Object

Capability	Class Name	Class Caption
Risk Management	RiskSet	Risk Template
Risk Management	Threat	Threat
Risk Management	ThreatGroup	Threat Group

Basic Classes

Class Name	Class Caption
ALFA_DATACAPTURETEMPLATE	Data Capture Template
ALFA_FEEDBACK_INFO	User Feedback Information
ALFA_JOB_SCHEDULE	Alfabet Job Schedule
ALFA_REPORT	Report
ALFA_REPORTFOLDER	Report Folder
ALFA_SHORTCUT	Bookmark
ALFA_SHORTCUT_FOLDER	Bookmark Folder
ALFA_URI	URL Link
ALFA_USERLOGIN_DETAIL	User Login Details
ALFA_USERPROFILE	User Profile
Alfabet_DBConnection	Alfabet Database Connection

Class Name	Class Caption
AlfabetLocalDatasetsConnection	Analytics Dashboard Data Provider
Annotation	Annotation
Answer	Answer
AnswerSet	Answer Set
AnswerSetCategory	Answer Set Category
APIGateway_DBConnection	API Gateway Data Connection
Apigee_DBConnection	Apigee Data Connection
APIPortal_DBConnection	API Portal Data Connection
ARIS_DBConnection	ARIS Database Connection
ArisDiagramLink	ARIS Diagram Link
Assignment	Assignment
AzureDevOps_DBConnection	Azure DevOps Database Connection
BookmarkDiagram	Storyboard
BusinessQuestion	Business Question
CentraSite_DBConnection	CentraSite Connection
Collaboration	Collaboration Topic
CollaborationPost	Collaboration Post

Class Name	Class Caption
Cost	Cost
CostType	Cost Type
Deputy	Deputy
DiscussionGroup	Discussion Group
DiscussionItem	Discussion Item
GenericAffectedArch	Generic Architecture Connection
GenericReferenceData	Generic Reference Data
Glossary	Glossary
GlossaryFolder	Glossary Folder
GlossaryItem	Glossary Item
JIRA_DBConnection	JIRA Connection
Location	Location
LocationDiagram	Location Diagram
MicrosoftProjectPlan_Mappings	MS Project Methodology
Person	Person
PersonAvailability	Availability
PersonProxy	Proxy

Class Name	Class Caption
PROFILE_REQUEST	User Profile Request
Questionary	Questionnaire
QuestionaryIndicator	Questionnaire Indicator
QuestionnaireEvaluation	Questionnaire Evaluation
QuestionPolicy	Questionnaire Policy
QuestionSet	Question Set
QuestionSetCategory	Question Set Category
ReportDiagram	Custom Diagram
Role	Role
RoleType	Role Type
RoleTypeConfig	Role Type Configuration
TeamsCollaboration	MS Teams Channel Connection
TeamsCollaborationPost	MS Teams Message
TeamsMeeting	MS Teams Meeting
TeamsMeeting_Sync	MS Teams Meeting Synchronization
TeamsMeetingAttendees	MS Teams Meeting Invitees
UserGroup	User Group

Class Name	Class Caption
webMethodsTN_DBConnection	webMethods Trading Networks Connection
Workflow	Workflow
WorkflowStep	Workflow Step
WorkflowTemplate	Workflow Template

Chapter 3: Business Functions and Their Sub-Functionalities

The table below lists all business functions that are available in Alfabet as well as any subordinate functionalities assigned to them. These business functions are listed in the **Business Function** field in the attribute grid for user profiles.

Please note that the Package column displays the sales packages that were in use prior to the introduction of the go-to-market capabilities. The information is only valid for customers with an existing contract based on sales packages instead of the go-to-market capabilities.

Name of Business Function	Caption of Busi- ness Function	Description	Sub-Functions	User Type	Package
AdHocReporting	Ad Hoc Reporting	This functionality is obsolete.	none	Viewer	Base
ADMIN_AdifJobs	ADIF Jobs Ad- ministration	Initiate a job based on an ADIF scheme and track the progress of the job.	none	Func- tional	Base
ADMIN_ArchiveManager	Archive Manager	Delete and archive Alfabet objects in order to remove unwanted objects from the Alfabet database.	none	Func- tional	Base
ADMIN_AutomatedHelpCon- tentManager	Automated Assistants Adminstration	Re-enable automated assistants that have been disabled by users.	none	Func- tional	Base
ADMIN_AutomatedTransla- tionReview	Automated Data Translations	Review the strings for data translation that have been retrieved by means of the automated translation capability.	none	Func- tional	Base

Name of Business Function	Caption of Busi- ness Function	Description	Sub-Functions	User Type	Package
ADMIN_BroadcastMessages	Broadcast Mes- sages	Define and activate broadcast messages for the user community.	none	Func- tional	Base
ADMIN_ContactsOverview	Contact Admin- istration	Manage and administrate the contacts that don't have access to Alfabet.	none	Func- tional	Base
ADMIN_DiscussionGroups	Discussion Groups	Configure and administrate discussion groups for the discussion capability.	none	Func- tional	Base
ADMIN_EnvironmentDef	Technical Envi- ronments	Configure technical environment definitions and their technical environment definition items.	none	Func- tional	Base
ADMIN_Events	Event Admin- istration	Review the success of triggered events.	none	Func- tional	Base
ADMIN_Feedback	Feedback Review	Review the feedback provided by users in your user community.	none	Func- tional	Base
ADMIN_FullTextSearch	Full Text Search	Access the full-text search to create and update search indices	none	Func- tional	Base

Name of Business Function	Caption of Busi- ness Function	Description	Sub-Functions	User Type	Package
ADMIN_In- stanceLeadLanguageReview	Statutory Lan- guage Review for Data Translations	Review the statutory language specified for an object.	none	Func- tional	Base
ADMIN_MessageLogging	Email Message Log	View a log displaying the email notifications that have been sent.	none	Func- tional	Base
ADMIN_PreProcessedIn- tentsReview	AlfaBot Interac- tion Analysis	Review the success of user entries for intents and amend the training phrases according to determined demands.	none	Func- tional	Base
ADMIN_Profiles	User Profile Ad- ministration	Define and maintain the user profiles available for the user community.	none	Func- tional	Base
ADMIN_Publications	Publication Man- ager	Delete publications from the Alfabet database.	none	Func- tional	Base
ADMIN_QuestionaryIndicators	Questionnaires Management	Track the completeness of questionnaires.	none	Func- tional	Base
ADMIN_Reports	Report Admin- istration	Administrate user access to configured reports.	none	Func- tional	Base

Name of Business Function	Caption of Busi- ness Function	Description	Sub-Functions	User Type	Package
ADMIN_RiskManagemntTem- plates	Risk Management Template Ex- plorer	Create risk management templates that serve as a blueprint used to evaluate and assess the risk to objects in the enterprise.	none	Func- tional	Base
ADMIN_Users0verview	User Administra- tion	Define new users for Alfabet and manage the users that have access to Alfabet.	none	Func- tional	Base
ADMIN_Vocabulary_Reviewer	Review Vocabu- lary Strings	Review the English vocabulary strings in your solution configuration and propose corrections to relevant strings.	none	Func- tional	Base
ADMIN_VocabularyImple- menter	Implement Changed Vocab- ulary Strings	Review the proposed changes the English vocabulary strings in your solution configuration and implement the changes as needed.	none	Func- tional	Base
ADMINTRIAL_UsersOverview	Trial User Admin- istration	Manage and administrate the trial users that have access to Alfabet.	none	Func- tional	Base
APP_Alphabetically	Applications Alphabetically	View and define applications structured alphabetically in an explorer.	none	Func- tional	Application
APP_CaptureApplications	Capture Applica- tions	Capture and manage the applications in the enterprise.	none	Da- taEntry	Base

Name of Business Function	Caption of Busi- ness Function	Description	Sub-Functions	User Type	Package
APP_CaptureApplications_Ex	Capture Applica- tions	Capture and manage the applications in the enterprise in a view that allows filtering based on user group authorization.	none	Da- taEntry	Base
APPG_AdminDesktop	Application Group Admin- istration	Modify the assignment of objects that result from changes to the application group structure.	none	Func- tional	Base
APPG_Explorer	Application Group Explorer	Capture, manage, and view application groups and their applications in an explorer.	none	Func- tional	Application
Application_Architecture	Application Ar- chitecture	Document, maintain, and view the applications in the architecture via various explorers.	none	Func- tional	Application
Application_Portfolio	Analyze Applica- tion Portfolio	Explore and Analyze the Application Portfolio	none	Func- tional	Application
BF_UserLastVisited0bjects	List of Last Vis- ited Objects	View the objects that the current user last visited.	none	Viewer	Base
BF_UserLastVisitedReports	List of Last Vis- ited Reports	View the configured reports that the current user last visited.	none	Viewer	Base

Name of Business Function	Caption of Busi- ness Function	Description	Sub-Functions	User Type	Package
BFNC_Explorer	Business Func- tions	View and define business functions structured according to business function categories in an explorer.	none	Func- tional	Base
BKT_Explorer	Buckets Manager	View projects structured according to project groups in an explorer.	none	Func- tional	Portfolio
BMK_Desktop	Bookmark Desk- top	Organize and structure bookmarks to easily and efficiently navigation to bookmarked objects and views.	none	Viewer	Base
BMK_DGRM_Design	Storyboard Man- agement	Create and design storyboards.	none	Func- tional	Base
BMK_DGRM_Navigation	Storyboard Ex- plorer	Access storyboards structured in an explorer.	none	Viewer	Base
BMK_DGRM_Start	Start Storyboard Navigation	Specify storyboards to access the Mobile Portfolio Manager.	none	Viewer	Base
B0_Explorer	Business Objects	Capture, manage, and view business object categories, business objects and business data in an explorer.	none	Func- tional	Base

Name of Business Function	Caption of Busi- ness Function	Description	Sub-Functions	User Type	Package
BRND_CaptureBrands	Capture Brands	Capture and manage the brands in the enterprise.	none	Func- tional	Enterprise Operat- ing Model Planning
Browse	Browse	Search for data in an explorer structure.	Supports limiting to a list of classes	Viewer	Base
Business_Architecture	Business Archi- tecture	Document, maintain, and view the business aspect of the architecture via various explorers.	none	Func- tional	Base
Business_Standards	Define Business Standards	View business objects and business data structured according to business object categories in an explorer.	Explorer: BFNC_Explorer	Func- tional	EAM
BusinessProcessPlanning	Business Process Planning	Design solution business process models as potential alternative business process models.	none	Func- tional	ESMP
CapabilityManagement	Business Capa- bility Manage- ment	Define and manage the structure of the business capabilities in your enterprise. Assess the performance of business capabilities and derive actions.	none	Func- tional	Value
CAPM_Explorer	Business Capa- bility Map	Define business capabilities in an explorer.	none	Func- tional	Value

Name of Business Function	Caption of Busi- ness Function	Description	Sub-Functions	User Type	Package
CaptureData	Data Capture Templates	Create MS Excel-based data collection templates to capture objects and upload them to Alfabet.	none	Da- taEntry	EAM
CaptureDataNextGen	Data Capture Templates	Create MS-Excel based data collection templates to capture objects and references and upload them to Alfabet.	none	Func- tional	Base
Class_Configuration	Class Configura- tion Explorer	Perform class-wise configuration of the properties, including available portfolios and default roles	none	Func- tional	Base
CLBR_Explorer	My Collaboration Topics	View all collaboration topics that you are invited to participate in.	none	Viewer	Base
CNTR_CaptureContracts	Capture Con- tracts	Capture and manage the contracts in the enterprise.	none	Func- tional	EAM
CNTR_CaptureContracts_Ex	Capture Con- tracts	Capture and manage the contracts in the enter- prise in a view that allows filtering based on user group authorization.	none	Func- tional	EAM
ColorRulesManager	Color Rules Man- ager	Define color rules that support the clustering of objects in business support maps and diagrams.	none	Da- taEntry	Base

Name of Business Function	Caption of Busi- ness Function	Description	Sub-Functions	User Type	Package
COM_CaptureComponents	Capture Compo- nents	Capture and manage the components in the enterprise.	none	Da- taEntry	Base
COM_CaptureCompo- nents_Ex	Capture Compo- nents	Capture and manage the components in the enterprise in a view that allows filtering based on user group authorization.	none	Da- taEntry	Base
COM_Explorer	Components	Capture, manage, and view component categories and their components in an explorer.	none	Func- tional	EAM
COMCT_Explorer	Component Cat- alogs	Capture, manage, and view component catalogs in an explorer.	none	Func- tional	EAM
COMG_AdminDesktop	Component Group Admin- istration	Modify the assignment of objects that result from changes to the component group structure.	none	Func- tional	Base
COMG_Explorer	Component Group Explorer	Capture, manage, and view component groups and their components in an explorer.	none	Func- tional	EAM
ComplianceConfiguration	Compliance Configuration	Configure a compliance project including the compliance control sets and compliance domains.	none	Func- tional	Compliance

Name of Business Function	Caption of Business Function	Description	Sub-Functions	User Type	Package
ComplianceInstances	Compliance Project Explorer	Create and manage compliance projects in the enterprise.	none	Func- tional	Compliance
CONF_BlockoutCalen- darOverview	Enterprise Calen- dars	Define calenders for the enterprise.	none	Func- tional	Base
CONF_Chatbot	AlfaBot Configu- ration	Set up and activate the AlfaBot capability.	none	Func- tional	Base
CONF_ConsistencyMonitors	Consistency Monitors	Create and define system-wide consistency monitors.	none	Func- tional	Base
CONF_CostCentres	Cost Centers	View and maintain the cost centers and their associated information	none	Func- tional	Base
CONF_DateMonitorsFunction	System Date Monitor Manage- ment	Define and maintain the system wide date monitors	none	Func- tional	Base
CONF_Integration	Integration Solu- tions Configura- tion	Configure semantic database connections necessary for various integration solutions.	none	Func- tional	Base

Name of Business Function	Caption of Busi- ness Function	Description	Sub-Functions	User Type	Package
CONF_MonitorManagement	Monitor Manage- ment	Create and manage activity monitors, inactivity monitors, and date monitors.	none	Func- tional	Base
CONF_NotificationMonitors	Notification Mon- itors	Create and manage notification monitors.	none	Func- tional	Base
ContractManagement	Contract Man- agement	View and define contracts and contract items structured according to contract groups in an explorer.	none	Func- tional	Contract Manage- ment
COSTCG_Management	Cost Center Group Manage- ment	Capture, manage, and view cost center groups and their cost centers in an explorer.	none	Func- tional	EAM
CostManagement	Cost Manage- ment	Capture and manage the cost centers in the enterprise.	Explorer:COSTCG_Ex- plorer	Func- tional	EAM
CSGM_CaptureCustomerSeg- ments	Capture Cus- tomer Segments	Capture and manage the customer segments in the enterprise.	none	Func- tional	Enterprise Operat- ing Model Planning
DEM_CaptureDemands	Capture De- mands	Capture and manage the demands in the enter- prise in a simple view.	none	Da- taEntry	Demand

Name of Business Function	Caption of Busi- ness Function	Description	Sub-Functions	User Type	Package
DEM_GroupsManagement	Demand Groups	Capture, manage, and view demand groups and their demands in an explorer.	none	Func- tional	Demand
DEM_Management	Demand Manage- ment	Capture and manage the demands in the enter- prise in a view with many options to filter the data.	none	Func- tional	Demand
Deployment_Architecture	Deployment Ar- chitecture	Document, maintain, and view the deployment aspect of the architecture via various explorers.	none	Func- tional	Base
DevExpressDashboards	Analytics Dash- boards	Create and design analytics dashboards and manage their access permissions.	none	Func- tional	Base
DGRMV_Administration	Diagram View Ex- plorer	Define and maintain diagram views	none	Func- tional	Base
Document_Application	Document Appli- cations	Document and maintain the applications you are responsible for.	none	Da- taEntry	Base
Document_Component	Document Components	Document and maintain the components you are responsible for.	none	Da- taEntry	Base

Name of Business Function	Caption of Busi- ness Function	Description	Sub-Functions	User Type	Package
Document_Devices	Document Devices	Document and maintain the devices you are responsible for.	none	Da- taEntry	Base
Document_ICTObjects	Document ICT Objects	Document and maintain the ICT objects you are responsible for.	none	Da- taEntry	Base
Document_Peripherals	Document Pe- ripherals	Document and maintain the peripherals you are responsible for.	none	Da- taEntry	Base
Document_VendorProducts	Document Ven- dor Products	Document and maintain the vendor products you are responsible for.	none	Da- taEntry	EAM
DOM_AdminDesktop	Domain Admin- istration	Modify the assignment of objects that result from changes to the domain structure.	none	Func- tional	Base
DOM_Explorer	Functional Do- mains	Capture, manage, and view domains or business capabilities in an explorer.	none	Func- tional	EAM
DomainPlanning	Domain Planning	Plan and design an alternative hierarchy of domains for a part of the domain model via solution domain projects.	none	Func- tional	ESMP

Name of Business Function	Caption of Busi- ness Function	Description	Sub-Functions	User Type	Package
DOMG_Explorer	Domain Group Explorer	Capture, manage, and view domain groups and their domains in an explorer.	none	Func- tional	EAM
DSC_PersonDiscussions	My Discussions	Access, contribute to, and track the discussions associated with the discussion groups that you are a member of.	none	Da- taEntry	Base
DVC_CaptureDevices	Capture Devices	Capture and manage the devices in the enterprise.	none	Da- taEntry	Base
DVC_CaptureDevices_Ex	Capture Devices	Capture and manage the devices in the enter- prise in a view that allows filtering based on user group authorization.	none	Da- taEntry	Base
DVCG_Explorer	Device Group Ex- plorer	Capture, manage, and view device groups and their devices in an explorer.	none	Func- tional	Base
ENT_Milestones	Enterprise Mile- stones	Define corporate milestones for activities that are critical to the enterprise	none	Func- tional	ESMP
Enterprise_Portfolio	Analyze Enter- prise Portfolio	Explore and analyze the enterprise-wide portfolio of applications, ICT objects, business processes, organizations, etc.	none	Func- tional	EAM

Name of Business Function	Caption of Business Function	Description	Sub-Functions	User Type	Package
ENTRLS_CaptureReleases	Capture Enter- prise Releases	Capture, manage, and view the enterprise releases in order to capture and manage project deliverables designed to provide architectural change to the IT landscape.	none	Func- tional	Enterprise Release Management
Evaluations_Portfolios	Evaluations and Portfolios	Define evaluation types and their aggregation in prioritization schemes and portfolios charts	none	Func- tional	Base
FWDesigner	Corporate Framework De- signer	Design the corporate frameworks	none	Func- tional	ESMP
FWNavigator	Corporate Frameworks	Navigate the enterprise architecture via a corporate framework.	none	Viewer	ESMP
GenericSearch	Simple Search Functionality	Quickly and easily find an object for all object classes that have been configured as searchable for the current user profile via a simple search, browse search, and full-text search functionalities.	none	Viewer	Base
GlobalFullTextSearch	Full-Text Search	Use the full-text search to find objects in the Alfabet repository.	none	Viewer	Base

Name of Business Function	Caption of Busi- ness Function	Description	Sub-Functions	User Type	Package
Glossary	Glossary	Define, maintain and search the enterprise glossaries	none	Da- taEntry	Base
Home_ComplianceObjects	Compliance Evaluations	View and assess the compliance objects that you are responsible for.	none	Da- taEntry	Compliance
Home_Publications	My Publications	Delete the publications that you are responsible for.	none	Da- taEntry	Base
Home_SentAssign- mentsFunction	Sent Assign- ments	View and access the assignments you have created.	none	Da- taEntry	Base
Home_Start	My Assignments	View and access the assignments that you are responsible for.	none	Da- taEntry	Base
ICTO_APP_Explorer	ICT Objects & Applications	Capture, manage, and view applications structured according to the ICT objects that own them in an explorer.	none	Func- tional	EAM
ICTO_Applications	Applications by ICT Objects	Capture, manage, and view applications structured according to the ICT objects that own them in an explorer.	none	Func- tional	EAM

Name of Business Function	Caption of Busi- ness Function	Description	Sub-Functions	User Type	Package
ICTO_CaptureICTObjects	Capture ICT Ob- jects	Capture and manage the ICT objects in the enterprise .	none	Da- taEntry	Base
ICTO_CaptureICTObjects_Ex	Capture ICT Objects	Capture and manage the ICT objects in the enter- prise in a view that allows filtering based on user group authorization.	none	Da- taEntry	Base
ICTOC_AdminDesktop	ICT Object Cate- gory Administra- tion	Modify the assignment of objects that result from changes to the ICT object category structure.	none	Func- tional	Base
ICTOC_Explorer	ICT Objects by ICT Category	Capture, manage, and view ICT object categories and their ICT objects in an explorer.	none	Func- tional	EAM
ICTOG_Explorer	ICT Objects by ICT Group	Capture, manage, and view ICT object groups and their ICT objects in an explorer.	none	Func- tional	EAM
IDOC_Manager	Internal Docu- ments	Upload documents to document folders and administrate access permissions to the document folders.	none	Func- tional	Base
ImportDataSearch	Import Data Search	This functionality is obsolete.	none	Func- tional	Base

Name of Business Function	Caption of Busi- ness Function	Description	Sub-Functions	User Type	Package
INDTG_Indica- torTimeSeriesGroupManager	Time Series Group Manage- ment	Create time series groups that bundle a specified set of time series periods.	none	Func- tional	Base
INDTS_Indica- torTimeseriesManager	Time Series Pe- riod Management	Create time series periods used for time series evaluations or measure types.	none	Func- tional	Base
Information_Architecture	Information Ar- chitecture	Document, maintain, and view the information aspect of the architecture via various explorers.	none	Func- tional	Base
InitiateWorkflow	Manage My Work- flows	Start workflows and track their progress from start to completion as well as see which workflow step is currently being performed in the workflow.	none	Da- taEntry	Base
IT_Standards	Define IT Stand- ards	Define and maintain IT standards, including components, vendor products, and technical platforms	Explorer:COM_Explorer	Func- tional	EAM
ITCAP_Explorer	IT Capability Ex- plorer	Capture, manage, and view IT capabilities in an explorer.	none	Func- tional	EAM

Name of Business Function	Caption of Busi- ness Function	Description	Sub-Functions	User Type	Package
ITCAPMAP_Explorer	Technology Us- age Explorer	Capture, manage, and view technology support map folders and their technology support maps in an explorer.	none	Func- tional	EAM
ITMP_Explorer	Review To-Be Ar- chitecture	Define master plans to roadmap the medium- term to-be architecture including master plan maps that allow master planning to be divided into domains of responsibility, affinity, or com- monality.	none	Func- tional	ESMP
ITMPM_CaptureMaps	Capture Master Plan Maps	Capture and manage the master plan maps in the enterprise.	none	Func- tional	ESMP
ITMPM_CaptureMaps_Ex	Capture Master Plan Maps	Capture and manage the master plan maps in the enterprise in a view that allows filtering based on user group authorization.	none	Func- tional	ESMP
ITPLCG_Explorer	Policy Explorer	Capture, manage, and view policy groups and their policies in an explorer.	none	Func- tional	Value
ITS_Explorer	Plan To-Be Ar- chitecture	Define IT strategy plans for the long-term target architecture including IT strategy maps that allows strategy planning to be divided into domains of responsibility, affinity, or commonality.	none	Func- tional	ESMP

Name of Business Function	Caption of Busi- ness Function	Description	Sub-Functions	User Type	Package
JobSchedule	Job Schedule	Schedule the one-time or recurring execution of ADIF jobs and their batch jobs.	none	Func- tional	Base
JobScheduleReport	Job Schedule Report	View the success of execution for scheduled jobs.	none	Func- tional	Base
LOC_Explorer	Locations	Capture, manage, and view the enterprise's locations in an explorer.	none	Func- tional	Base
ManageBusinessDocuments	Manage Business Documents	Capture and manage business documents that constitute enterprise assets.	none	Stand- ard	EAM
ManagelCTO	Manage ICT Ob- jects	Create and manage applications and the ICT objects that own them.	Explorer:ICTO_APP_Ex- plorer	Func- tional	EAM
ManageMasterPlanMaps	Manage Master Plan Maps	Search for existing master plan maps and IT strategy maps based on a specific business process, domain, organization, or market product.	none	Func- tional	ESMP
ManageOrgaUnits	Manage Organi- zations	Create and manage organizations.	none	Func- tional	Base

Name of Business Function	Caption of Busi- ness Function	Description	Sub-Functions	User Type	Package
ManageProcesses	Manage Business Processes	Create and manage business process models and their business processes.	none	Func- tional	Base
ManageProducts	Manage Market Products	Capture, manage, and view market product groups and their market products in an explorer.	none	Func- tional	EAM
MGR_Explorer	Migration Man- agement	Capture and manage migration groups with migration rules that define the steps required to migration the enterprise's as-is architecture to the targeted to-be architecture.	none	Func- tional	ESMP
Monitors	Monitor Explorer	View and access your activity, inactivity and date monitors	none	Func- tional	Base
MPL_Explorer	Master Platforms	Capture, manage, and view master platform categories and their master platforms in an explorer.	none	Func- tional	EAM
MRKT_CaptureMarkets	Capture Markets	Capture and manage the markets in the enterprise.	none	Func- tional	Enterprise Operat- ing Model Planning
NET_Explorer	Networks	Capture, manage, and view networks and their devices in an explorer.	none	Func- tional	Base

Name of Business Function	Caption of Busi- ness Function	Description	Sub-Functions	User Type	Package
New_Objects	New Objects	Displays the objects that are new or that have recently been changed.	none	Viewer	Base
New_Recent_Objects	New or Recent Objects	Displays the objects that are new or that have recently been changed.	none	Viewer	Base
ORG_AdminDesktop	Organization Ad- ministration	Modify the assignment of objects that result from changes to the organization structure.	none	Func- tional	Base
ORG_APP_Consumer	Applications by Consumer	Capture, manage, and view applications structured according to the organizations that consume them in an explorer.	none	Func- tional	EAM
ORG_APP_Consumer_Ex- plorer	Application Consumers	Capture, manage, and view applications structured according to the organizations that consume them in an explorer.	none	Func- tional	EAM
ORG_APP_Owner	Applications by Owner	Capture, manage, and view applications structured according to the organizations that own them in an explorer.	none	Func- tional	EAM
ORG_APP_Owner_Explorer	Application Own- ers	Capture, manage, and view applications structured according to the organizations that own them in an explorer.	none	Func- tional	EAM

Name of Business Function	Caption of Busi- ness Function	Description	Sub-Functions	User Type	Package
ORG_Explorer	Organizations	Capture, manage, and view organizations in an explorer.	none	Func- tional	Base
ORG_PROC_Explorer	Business Pro- cesses by Organ- izations	Capture, manage, and view business processes structured according to their owning organizations in an explorer.	none	Func- tional	EAM
Personal_Items	Personal Info	View and access your personal information, such as your profiles or the objects that you are responsible for	none	Da- taEntry	Base
PersonCalendars	My Calendars	Define your personal calendars.	none	Func- tional	Base
PersonTasks	My Tasks & Time Reporting	Define the time spent working on the tasks assigned to you.	none	Func- tional	РРМ
PersonTimesheetApproval	Timesheet Ap- proval	Approve or reject the timesheets that you are responsible for.	none	Func- tional	РРМ
PersonTimesheets	My Timesheets	Review the timesheets that you are responsible for.	none	Func- tional	PPM

Name of Business Function	Caption of Busi- ness Function	Description	Sub-Functions	User Type	Package
PersonTimeTracks	My Time-Track- ing Entries	Review and submit timesheets document the hours worked on tasks that have been assigned to you.	none	Func- tional	PPM
PFTMPL_Explorer	Platform Tem- plates	Capture and manage platform templates, platform tiers, and platform layers.	none	Func- tional	Base
PopularReports	Popular Reports	View a word cloud report showing the most popular configured reports that users in the user community have visited.	none	Viewer	Base
PRF_CapturePeripherals	Capture Periph- erals	Capture and manage the peripherals in the enterprise.	none	Da- taEntry	Base
PRF_CapturePeripherals_Ex	Capture Periph- erals	Capture and manage the peripherals in the enter- prise in a view that allows filtering based on user group authorization.	none	Da- taEntry	Base
PRFG_Explorer	Peripheral Group Explorer	Capture, manage, and view peripheral groups and their peripherals in an explorer.	none	Func- tional	EAM
PRJ_CaptureProjects	Capture Projects	Capture and manage the projects in the enterprise.	none	Func- tional	Portfolio

Name of Business Function	Caption of Busi- ness Function	Description	Sub-Functions	User Type	Package
PRJ_CaptureProjects_Ex	Capture Projects	Capture and manage the projects in the enter- prise in a view that allows filtering based on user group authorization.	none	Func- tional	Portfolio
PRJ_Management	Capture Projects	Capture and manage the projects in the enter- prise in a view with many options to filter the data.	none	Func- tional	Portfolio
PRJ_SkillIsManager	Skill Management	Capture and manage the internal and external resource pools of skill offerings for organization groups and their organizations.	none	Func- tional	Portfolio
PRJG_Management	Project Group Ex- plorer	Capture, manage, and view project groups and their projects in an explorer.	none	Func- tional	Portfolio
PRMD_Explorer	Business Pro- cesses	Capture, manage, and view business process models and their business models in an explorer.	none	Func- tional	Base
PRNCP_Manager	Principles Man- ager	Define the enterprise's overarching principles that guide architecture definition and decision-making across the enterprise.	none	Func- tional	Value

Name of Business Function	Caption of Busi- ness Function	Description	Sub-Functions	User Type	Package
PROCG_Explorer	Business Process Group Explorer	Capture, manage, and view business product groups and their business products in an explorer.	none	Func- tional	EAM
PROD_Explorer	Market Products	View market products structured according to market product groups in an explorer.	none	Func- tional	EAM
PublicationEngine	Publication Engine	Publish standard template-based reports from the Alfabet repository.	none	Func- tional	Base
QuestionaryCreation	Questionnaire Creation	Create questionnaires for data-driven ad-hoc surveys.	none	Func- tional	Base
QuestionSets_Structure- AndPolicies	Questionnaire Structures & Pol- icies	Configure question sets, answer sets, and questionnaire polices for data-driven ad-hoc surveys.	none	Func- tional	Base
Recent_Objects	Recent Objects	Displays the objects that the current user has recently viewed.	none	Viewer	Base
Reference_Data	Reference Data Explorer	Configure reference data, including cost types and roles	none	Func- tional	Base

Name of Business Function	Caption of Busi- ness Function	Description	Sub-Functions	User Type	Package
ReportPublications	Report Publications	Download MS Word or PPT publications created via Alfabet Publication Framework.	none	Viewer	Base
Reports	Reports	Manage and run reports defined by your administrator in order to analyze objects.	none	Viewer	Base
ReportsOnly	Configured Report	Execute a configured report.	none	Viewer	Base
RISK_Evaluatuion_UC	Risk Evaluation	Evaluate the risk objects that you are responsible for.	none	Func- tional	Risk and Compli- ance
RiskDocumentation	Risk Documenta- tion Explorer	Edit and manage the risk objects assigned to the user groups that you are a member of.	none	Func- tional	Compliance
RiskManagement	Risk Management Explorer	Capture, manage, and view the risk management groups and assign the relevant objects that shall be evaluated for base risk exposure to the risk management group.	none	Da- taEntry	Compliance
RISKMTGC_Explorer	Risk Mitigation Templates Ex- plorer	Capture, manage, and view risk mitigation template categories and their risk mitigation templates in an explorer.	none	Func- tional	Risk and Compli- ance

Name of Business Function	Caption of Busi- ness Function	Description	Sub-Functions	User Type	Package
RM_Application	Applications	Define operational detail for the applications, such as stacks and deployments	none	Func- tional	ReleaseManage- ment
RM_Component	Components	Define operational detail for the components, such as stacks and deployments	none	Func- tional	ReleaseManage- ment
RM_StandardPlatform	Standard Plat- forms	Define operational detail for the standard plat- forms, such as stacks and deployments	none	Func- tional	ReleaseManage- ment
SCHNL_CaptureSalesChan- nels	Capture Sales Channels	Capture and manage the sales channels in the enterprise.	none	Func- tional	Enterprise Operat- ing Model Planning
SCONT_Management	Manage Service Contracts	Define and maintain service contracts and service contract templates	Explorer:ORG_FC_Ex- plorer	Func- tional	EAM
SCONT_Templates	Service Contract Template Ex- plorer	Capture, manage, and view service contract templates.	Explorer:SCONT_Ex- plorer	Func- tional	EAM
Simple_Reporting	Ad Hoc Reporting	This functionality is obsolete.	Supports limiting to a list of classes	Viewer	Base

Name of Business Function	Caption of Busi- ness Function	Description	Sub-Functions	User Type	Package
Simple_Search	Simple Search (*)	Search for objects by specifying search criteria in various filters.	Supports limiting to a list of classes	Viewer	Base
SPL_CaptureStandardPlat- forms	Capture Standard Platforms	Capture and manage the standard platforms in the enterprise.	none	Da- taEntry	EAM
SPL_CaptureStandardPlat- forms_Ex	Capture Standard Platforms	Capture and manage the standard platforms in the enterprise in a view that allows filtering based on user group authorization.	none	Da- taEntry	EAM
SPL_Explorer	Standard Plat- forms	Capture, manage, and view standard platform categories and their standard platforms.	none	Func- tional	EAM
SRVPRD_Explorer	Enterprise Ser- vice Products Catalog	View the service products that have no providing organization defined.	none	Func- tional	Service Product Portfolio Manage- ment
SRVPRDG_Explorer	Service Product Groups	Capture, manage, and view service product groups and their service products in an explorer.	none	Func- tional	Service Product Portfolio Manage- ment
Target_Architecture	Plan Target Ar- chitecture	Enforce definition of long-term architectures for the enterprise	none	Func- tional	ESMP

Name of Business Function	Caption of Busi- ness Function	Description	Sub-Functions	User Type	Package
Technical_Architecture	Technical Archi- tecture	Document, maintain, and view the technical aspect of the architecture via various explorers.	none	Func- tional	EAM
ThreatManagement	Threat Manage- ment	Capture, manage, and view threat groups and the threats that are potentially relevant for the IT enterprise.	none	Func- tional	Risk and Compli- ance
TLG_Explorer	Technology Groups	Capture, manage, and view technology groups and their technologies in an explorer.	none	Func- tional	EAM
ToBe_Architecture	Review To-Be Ar- chitecture	Review and consolidate the enterprise-wide to- be architecture	none	Func- tional	ESMP
USER_AdifJobs	My ADIF Jobs	Track the progress of ADIF jobs that you have triggered.	none	Func- tional	Base
USER_AutomatedHelpCon- tentManager	My Automated Assistants	Re-enable the assistants that you have disabled.	none	Func- tional	Base
USER_Events	My Events	Review the success of the events that you have triggered.	none	Func- tional	Base

Name of Business Function	Caption of Busi- ness Function	Description	Sub-Functions	User Type	Package
USER_MS_MyTeamsCollabo- rations	My MS Teams Collaborations	View all MS Teams collaboration topics that you initiated or that you are invited to.	none	Func- tional	Base
USER_MS_MyTeamsMeetings	My MS Teams Meetings	View all Alfabet object-related MS Teams meetings that are scheduled for you.	none	Func- tional	Base
USER_QuestionaryIndicators	My Question- naires	Manage your questionnaire contributions and answer the questions that you are responsible for.	none	Func- tional	Base
USRG_Administration	User Group Ad- ministration	Define and maintain the user groups	none	Func- tional	Base
VDR_CaptureVendors	Capture Vendors	Capture and manage the vendors in the enterprise.	none	Func- tional	EAM
VDR_CaptureVendors_Ex	Capture Vendors	Capture and manage the vendors in the enter- prise in a view that allows filtering based on user group authorization.	none	Func- tional	EAM
VDR_Explorer	Vendors	Capture, manage, and view vendors in an explorer.	none	Func- tional	EAM

Name of Business Function	Caption of Busi- ness Function	Description	Sub-Functions	User Type	Package
VDRG_Explorer	Vendor Groups Explorer	Capture, manage, and view vendor groups and their vendors in an explorer.	none	Func- tional	EAM
View_AsIs_ToBe	View As-Is and To-Be	View the as-is application landscape with the information flows; browse the consolidated as-is and to-be business support.	Explorer:AS_IS_Ex- plorer	Viewer	ESMP
VM_StrategyDeduction	Strategy Deduc- tion	Capture, manage, and view value nodes in order to articulate the enterprise's strategic intentions and understand which architecture elements are impacted by those strategic intentions.	none	Func- tional	Value
VORG_Explorer	Virtual Organiza- tions	Capture, manage, and view virtual organizations in an explorer.	none	Func- tional	EAM
VP_CaptureVendorProducts	Capture Vendor Products	Capture and manage the vendor products in the enterprise.	none	Da- taEntry	EAM
VP_CaptureVendorProd- ucts_Ex	Capture Vendor Products	Capture and manage the vendor products in the enterprise in a view that allows filtering based on user group authorization.	none	Da- taEntry	EAM

Name of Business Function	Caption of Busi- ness Function	Description	Sub-Functions	User Type	Package
VPC_Explorer	Vendor Products by Vendor Prod- uct Category	Capture, manage, and view vendor product categories and their vendor products in an explorer.	none	Func- tional	EAM
VPG_Explorer	Vendor Product Group Explorer	Capture, manage, and view vendor product groups and their vendor products in an explorer.	none	Func- tional	EAM
VSTG_Explorer	Value Stream Group Explorer	Capture, manage, and view value stream groups and their value streams in an explorer.	none	Func- tional	EAM
WF_Activities	Manage My Work- flow Activities	Perform and manage the workflow steps that you are the responsible user of.	none	Da- taEntry	Base
WF_ActivitiesFiltered	Manage My Work- flow Activities - Filtered	Perform and manage the workflow steps that you are the responsible user of using various filters.	none	Da- taEntry	Base
WF_ActivitiesWithInitiation	Manage My Work- flow Activities - Workflow Owner	Perform and manage the workflow steps that you are the responsible user of and start new workflows from workflow templates you are permitted to use.	none	Da- taEntry	Base

Name of Business Function	Caption of Busi- ness Function	Description	Sub-Functions	User Type	Package
WF_Administration	Workflow Admin- istration	Administrate and track the progress of workflows and resolve existing conflicts in running workflows.	none	Func- tional	WorkflowConfigu- ration
WFS_Explorer	Workflow Activi- ties Explorer	Perform and manage the workflow steps that you are the responsible user of in a configured user-friendly view that is similar to established email management systems.	none	Da- taEntry	WorkflowConfigu- ration
Workflows	Workflows	Perform and manage workflows and workflow steps via the My Workflows, My Workflow Activities, My Workflow Activities - Filtered, and My Workflow Activities - Workflow Owner functionalities.	none	Da- taEntry	Base

Chapter 4: Overview of Configurable Features for Object Classes

This table provides an overview of the availability of the following features of Alfabet for each object class. Each column in the table is explained:

- **Object Class Stereotype**: An X indicates that object class stereotypes can be configured for the object class. For more information about the configuration of stereotypes, see the section *Configuring Object Class Stereotypes for Object Classes* in the reference manual *Configuring Alfabet with Alfabet Expand*.
- **Mandate**: An X indicates that the federated architecture capability is available for the object class and mandates can be configured for the object class. For more information about the configuration of the federated architecture capability, see the section *Implementing the Mandate Capability for a Federated Architecture* in the reference manual *Configuring Alfabet with Alfabet Expand*.
- **History Tracking**: An X indicates that Alfabet provides a standard **Object Audit** view available via the **Audit** button in the object profile. If no X is displayed in the column, a report should be configured if history tracking is required. For more information about the configuration of history tracking, see the section *Specifying History Tracking for an Object Class* in the reference manual *Configuring Alfabet with Alfabet Expand*.
- **Searchable**: An X indicates that the object class is by default searchable in the standard Alfabet search functionalities. For more information about the configuration of searchability for an object class, see the section *Configuring Class Settings for Object Classes and Object Class Stereotypes* in the reference manual *Configuring Alfabet with Alfabet Expand*.
- **Full-Text Search**: An X indicates that the full-text search capability for an object-centric search can be configured for the object class. For more information about the configuration of the full-text search, see the section *Configuring the Full-Text Search Capability* in the reference manual *Configuring Alfabet with Alfabet Expand*.
- **Release Status**: An X indicates that release statuses can be configured for the object class. For more information about the configuration of release statutes, see the section *Configuring Release Status Definitions for Object Classes* in the reference manual *Configuring Alfabet with Alfabet Expand*.
- **Object State**: An X indicates that object states can be configured for the object class. For more information about the configuration of object states, see the section *Configuring Object State Definitions for Object Classes* in the reference manual *Configuring Alfabet with Alfabet Expand*.
- **Lifecycle**: An X indicates that a lifecycle definition can be configured for the object class. If more than one X is displayed in the column, then multiple views in which the lifecycle can be defined for that object class. For more information about the configuration of lifecycle definitions, see the section *Configuring Lifecycle Definitions for Object Classes* in the reference manual *Configuring Alfabet with Alfabet Expand*.
- **Wizard**: An X indicates that one or more wizards can be configured for the object class. For more information about the configuration of wizards, see the section Configuring Custom Wizards in the reference manual *Configuring Alfabet with Alfabet Expand*.

- **Workflow Base Class**: An X indicates that workflow templates can be configured for the object class. For more information about the configuration of workflow templates, see the section *Configuring Workflows* in the reference manual *Configuring Alfabet with Alfabet Expand*.
- **Navigable from Reports**: An X indicates that the object class can be navigated to from within a configured report. For more information about the configuration of reports, see the section *Configuring Reports* in the reference manual *Configuring Alfabet with Alfabet Expand*.
- Inherits Access Permissions: Indicates that the object class inherits its access permissions from the object listed in the column. For general information about the configuration of access permissions, see the section Configuring Access Permissions for Alfabet in the reference manual Configuring Alfabet with Alfabet Expand.
- **Discussions**: An X indicates that class-based discussion groups can be configured for the object class. For more information about the configuration of class-based discussion groups, see the section *Defining Discussion Groups for Collaborative Discussions* in the reference manual *User and Solution Administration*.
- **Assignments**: An X indicates that assignments can be created for the object class. For more information about the implementation of assignments, see the section *Sending and Receiving Assignments for Alfabet Objects* in the reference manual *Getting Started with Alfabet*.
- **Deputies**: An X indicates that deputies can be defined for objects in the object class. For more information about the implementation of deputies, see the section *Managing Your Objects and Object Responsibilities* in the reference manual *Getting Started with Alfabet*.
- **User Groups**: An X indicates that user groups can be defined for objects in the object class. For more information about the implementation of user groups, see the section *Defining and Managing User Groups* in the reference manual *User and Solution Administration*.
- **Documents**: An X indicates that documents can be attached to objects in the object class. For more information about the implementation of attachments, see the section *Uploading Documents and Managing User Permissions to Document Folders in the Internal Document Selector* in the reference manual *User and Solution Administration*.
- **Web Links**: An X indicates that Web links can be attached to objects in the object class. For more information about the configuration of Web links, see the section *Configuring Dynamic Web Links That Users Can Access* in the reference manual *Configuring Alfabet with Alfabet Expand*.

Object Class Name	Object Class Caption	Inherits Access Rights	Object Class Stereotype	Mandate	History Tracking	Searchable	Full-Text Search	Release Status	Object State	Lifecycle	Wizard	Workflow Base Class	Navigable from Reports	Discussions	Assignments	Deputies	User Groups	Documents	Web Links
AdHocMilestone	Ad-Hoc Milestone										X							X	
AffectedArch	Risk Mitigation Ar- chitecture Connec- tion										X								
Alfabet_DBConnection	Alfabet Database Connection							X			X								
AlfabetLocalDataset- sConnection	Analytics Dash- board Data Pro- vider		X					X			X								
Annotation	Annotation							X			X	X	X						
Answer	Answer										X								
AnswerSet	Answer Set										Х								

Object Class Name	Object Class Caption	Inherits Access Rights	Object Class Stereotype	Mandate	History Tracking	Searchable	Full-Text Search	Release Status	Object State	Lifecycle	Wizard	Workflow Base Class	Navigable from Reports	Discussions	Assignments	Deputies	User Groups	Documents	Web Links
AnswerSetCategory	Answer Set Cate- gory										X								
APIGateway_DBCon- nection	API Gateway Data Connection							X			X								
Apigee_DBConnection	Apigee Data Con- nection							X			X								
APIPortal_DBConnection	API Portal Data Connection							X			X								
Application	Application		Х	Х	Х		X	X	X	X		X	X	X	Х	X	Х	X	X
ApplicationDiagram	Application Dia- gram										X								
ApplicationGroup	Application Group		Х	X	Х	Х	Х	X			Х	X	Х		X	X	Х	X	X

Object Class Name	Object Class Caption	Inherits Access Rights	Object Class Stereotype	Mandate	History Tracking	Searchable	Full-Text Search	Release Status	Object State	Lifecycle	Wizard	Workflow Base Class	Navigable from Reports	Discussions	Assignments	Deputies	User Groups	Documents	Web Links
Apptio_DBConnection	Apptio Connection							X			X								
ARIS_DBConnection	ARIS Database Connection							X			X								
ArisDiagramLink	ARIS Diagram Link										X								
AsIsArchitectureDia- gram	As-Is Architecture Diagram										X								
AspectIndicator	Aspect Indicator										X								
Assignment	Assignment	Artifact			X			X			X							Х	X
AzureDevOps_DBCon- nection	Azure DevOps Da- tabase Connection							X			X								

Object Class Name	Object Class Caption	Inherits Access Rights	Object Class Stereotype	Mandate	History Tracking	Searchable	Full-Text Search	Release Status	Object State	Lifecycle	Wizard	Workflow Base Class	Navigable from Reports	Discussions	Assignments	Deputies	User Groups	Documents	Web Links
BenefitValue	Benefit Value										X								
BFActivity	Activity										X							X	X
BFAssociation	Association										X								
BFCategory	Business Function Category				X	X					X	X	X		X	X	X	X	X
BFDimension	Business Dimemsion Con- nection		X								X				X				
BFEvent	Event										X								
BFFlow	Flow										X								

Object Class Name	Object Class Caption	Inherits Access Rights	Object Class Stereotype	Mandate	History Tracking	Searchable	Full-Text Search	Release Status	Object State	Lifecycle	Wizard	Workflow Base Class	Navigable from Reports	Discussions	Assignments	Deputies	User Groups	Documents	Web Links
BFGateway	Gateway										Х								
BFMessageFlow	Message Flow										X								
BFSequenceFlow	Sequence Flow										X								
BFServiceActivity	Service Activity										X							X	X
BlockoutCalendar	Enterprise Calen- dar					X					X	X	X		X	X	X	X	X
BlockoutCalendarItem	Calendar Item										X								
BookmarkDiagram	Storyboard										X								
BPInformationFlow	Business Process Information Flow				X						X							X	X

Object Class Name	Object Class Caption	Inherits Access Rights	Object Class Stereotype	Mandate	History Tracking	Searchable	Full-Text Search	Release Status	Object State	Lifecycle	Wizard	Workflow Base Class	Navigable from Reports	Discussions	Assignments	Deputies	User Groups	Documents	Web Links
BPMFilter	Business Process Model Filter	BusinessProcessModel									X								
BPMFilterItem	Business Process Model Filter Item	BPMFilter									X								
BPRule	Business Process Rule				X						X								
Brand	Brand		X	X	Х	X					X	X	X		Х	X	X	X	X
Bucket	Bucket			X	X	X					х	X	X		Х	X	Х	X	X
BudgetValue	Budget Value										X								
BusinessAppraisal	Business Appraisal				Х				X		Х	X	X					X	Х

Object Class Name	Object Class Caption	Inherits Access Rights	Object Class Stereotype	Mandate	History Tracking	Searchable	Full-Text Search	Release Status	Object State	Lifecycle	Wizard	Workflow Base Class	Navigable from Reports	Discussions	Assignments	Deputies	User Groups	Documents	Web Links
BusinessCapabilityMap	Capability Map				X						X	X	Х					X	X
BusinessCase	Business Case				X						X								
BusinessData	Business Data		Х		Х	X	Х				X	Х	X	Х	Х	X	X	X	X
BusinessDataAttribute	Business Data At- tribute				X						X								
BusinessDataUsage	Business Data Us- age	BusinessProcess,BusinessFunction,Application,Component,Local-Component,Solution-Application,SolutionComponent,SolutionLocalComponent,ICTObject,SolutionBusinessService,BusinessService,Operation,SystemBuildingBlock			X						×							X	

Object Class Name	Object Class Caption	Inherits Access Rights	Object Class Stereotype	Mandate	History Tracking	Searchable	Full-Text Search	Release Status	Object State	Lifecycle	Wizard	Workflow Base Class	Navigable from Reports	Discussions	Assignments	Deputies	User Groups	Documents	Web Links
BusinessDocument	Business Docu- ment										X	X	X		X			X	X
BusinessFunction	Business Function				X	Х	Х				Х	X	Х	X	Х	Х	Х	Х	Х
BusinessObject	Business Object		X		X	Х	X				X	X	Х	X	Х	Х	Х	X	Х
BusinessObjectCate- gory	Business Object Category				X	X					X	X	X		X	X	X	X	X
BusinessProcess	Business Process			X	X	X	X				X	X	Х	X	Х	X	Х	X	Х
BusinessProcessDi- agram	Business Process Diagram										X								
BusinessProcessGroup	Business Process Group		X								Х	X	X		Х			X	X

Object Class Name	Object Class Caption	Inherits Access Rights	Object Class Stereotype	Mandate	History Tracking	Searchable	Full-Text Search	Release Status	Object State	Lifecycle	Wizard	Workflow Base Class	Navigable from Reports	Discussions	Assignments	Deputies	User Groups	Documents	Web Links
BusinessProcessModel	Business Process Model			X	X	X	X				X	X	X	X	X	X	X	X	X
BusinessProcess- ModelVersion	Business Process Model Version	BusinessProcessModel						X			X	Х	X		X			X	X
BusinessProcessSer- viceDiagram	Business Process Service Diagram										X								
BusinessProcessVari- ant	Business Process Variant	BusinessProcess									X	Х	X		X			X	X
BusinessProcessVer- sion	Business Process Version	BusinessProcess						X			X	X	X		X			X	X
BusinessQuestion	Business Question							X			X								

Object Class Name	Object Class Caption	Inherits Access Rights	Object Class Stereotype	Mandate	History Tracking	Searchable	Full-Text Search	Release Status	Object State	Lifecycle	Wizard	Workflow Base Class	Navigable from Reports	Discussions	Assignments	Deputies	User Groups	Documents	Web Links
Busi- nessQuestionGroup											X								
BusinessQuestion- OptOut	Business Question Opt-Out										X								
BusinessRole	Business Role		X								Х							X	
BusinessRoleArch	Business Role Re- lationship										X							X	
BusinessService	Business Service	Application,Busi- nessProcess,Mar- ketProduct,Compo- nent,LocalCompo- nent,OrgaUnit,IC- TObject			X						X	X	X		X			Х	X
BusinessSupport	Operational Business Support				X				X	X	X	X	Х		X	X	Х	Х	X

Object Class Name	Object Class Caption	Inherits Access Rights	Object Class Stereotype	Mandate	History Tracking	Searchable	Full-Text Search	Release Status	Object State	Lifecycle	Wizard	Workflow Base Class	Navigable from Reports	Discussions	Assignments	Deputies	User Groups	Documents	Web Links
CapabilityAspect	Capability Aspect				Χ						X	Χ	Х					X	X
CapabilityIndicator	Capability Indicator										X								
CashoutValue	Cashout Value				X						X								
CCAllocScenario	Cost Center Alloca- tion Scenario										X								
CentraSite_DBCon- nection	CentraSite Con- nection							X			X								
ClassConfiguration	Class Configuration		X								X								
Collaboration	Collaboration Topic		Х	Х							X								
CollaborationPost	Collaboration Post										X								

Object Class Name	Object Class Caption	Inherits Access Rights	Object Class Stereotype	Mandate	History Tracking	Searchable	Full-Text Search	Release Status	Object State	Lifecycle	Wizard	Workflow Base Class	Navigable from Reports	Discussions	Assignments	Deputies	User Groups	Documents	Web Links
ColorRule	Color Rule										X								
ColorRuleGroup	Color Rule Group										X								
ColorRuleResult	Color										Х								
ComplianceControl	Compliance Control	ComplianceControlSet			X	X					X	X	Х		X			X	X
ComplianceControlIn- stance	Compliance Project Control	ComplianceControl- SetInstance			X						X								
ComplianceControlSet	Compliance Control Set			X	X	X		X			X	X	X		X	Х	X	X	X
ComplianceControlSet- Instance	Compliance Project			Х	Х			Х			Х	Х	X						

Object Class Name	Object Class Caption	Inherits Access Rights	Object Class Stereotype	Mandate	History Tracking	Searchable	Full-Text Search	Release Status	Object State	Lifecycle	Wizard	Workflow Base Class	Navigable from Reports	Discussions	Assignments	Deputies	User Groups	Documents	Web Links
ComplianceDomain	Compliance Do- main				X						X	X	X		X	X	X	X	X
ComplianceIndicator	Compliance Indica- tor										X								
CompliancePolicy	Compliance Policy	ComplianceControl- Set,ComplianceCon- trolSetInstance			X						X								
Component	Component		X	X	Х	X	X	X	X	X	Х	X	X	X	Х	X	Х	X	Х
ComponentCatalog	Component Cata- log			X	X	X					X	X	X		X	X	X	X	X
ComponentCatalogEle- ment	Component Cata- log Element				X					Х	X	Х	Х		Х	X	X	Х	X

Object Class Name	Object Class Caption	Inherits Access Rights	Object Class Stereotype	Mandate	History Tracking	Searchable	Full-Text Search	Release Status	Object State	Lifecycle	Wizard	Workflow Base Class	Navigable from Reports	Discussions	Assignments	Deputies	User Groups	Documents	Web Links
ComponentCategory	Component Cate- gory				X	X					X	X	X		X	X	X	X	X
ComponentGroup	Component Group		X	X	X	X	X				X	X	X		X	X	X	X	Х
ComponentTest	Component Test				X	X		X			X	X	X		X	X	X	X	Х
ConnectionDataFormat	Connection Data Format										X								
ConnectionFrequency	Connection Frequency										X								
ConnectionMethod	Connection Method										Х								
ConnectionType	Connection Type										X								

Object Class Name	Object Class Caption	Inherits Access Rights	Object Class Stereotype	Mandate	History Tracking	Searchable	Full-Text Search	Release Status	Object State	Lifecycle	Wizard	Workflow Base Class	Navigable from Reports	Discussions	Assignments	Deputies	User Groups	Documents	Web Links
ContextComment	Context Comment						Х							X	X	X	X	X	Х
Contract	Contract			Х	Х	Х		Х			Х				X	X	Х	X	Х
ContractDeliverable	Contract Delivera- ble		X					X			X				X			X	
ContractDelivera- bleUsage	Contract Delivera- ble Usage							X			X								
ContractDependency	Contract Depend- ency										X								
ContractGroup	Contract Group		X	X		Х					Х	X	X		X	X	X	X	Х
Contractitem	Contract Item	Contract			X			Х			X				X			X	

Object Class Name	Object Class Caption	Inherits Access Rights	Object Class Stereotype	Mandate	History Tracking	Searchable	Full-Text Search	Release Status	Object State	Lifecycle	Wizard	Workflow Base Class	Navigable from Reports	Discussions	Assignments	Deputies	User Groups	Documents	Web Links
ContractPayment	Contract Payment	Contract,ContractItem						X			Х				X			X	
Cost	Cost										Х								
CostCentre	Cost Center		X		Χ	Х					Х	Х	Х			X	Х	X	X
CostCentreAllocation	Cost Center Allocation										X								
CostCentreGroup	Cost Center Group		X		Х	X					Х	X	Х			X	Х	X	X
CostCentreType	Cost Center Type										Х								
CostType	Cost Type										X								
CostTypeReadOnly	Read-Only Cost Type Definition										X								

Object Class Name	Object Class Caption	Inherits Access Rights	Object Class Stereotype	Mandate	History Tracking	Searchable	Full-Text Search	Release Status	Object State	Lifecycle	Wizard	Workflow Base Class	Navigable from Reports	Discussions	Assignments	Deputies	User Groups	Documents	Web Links
Currency	Currency					Х					X								
CurrencyExchangeRate	Currency Exchange Rate										X								
CustomApplicationDi- agram	Application Dia- gram										X								
CustomerSegment	Customer Segment		Х	Х	X	Х					X	X	Х		X	X	X	X	X
DataRetentionPolicy	Data Retention Policy					х					Х								
Demand	Demand		Х	Х	X	Х	Х	X			X	X	Х	Х	X	X	X	X	Х
DemandArch	Demand Architecture Connection				Х						X								

Object Class Name	Object Class Caption	Inherits Access Rights	Object Class Stereotype	Mandate	History Tracking	Searchable	Full-Text Search	Release Status	Object State	Lifecycle	Wizard	Workflow Base Class	Navigable from Reports	Discussions	Assignments	Deputies	User Groups	Documents	Web Links
DemandFeatureIssue	Demand or Feature Issue Association										X								
DemandGroup	Demand Group		Х	Х	Х	Х					Х	Х	Х		Х	Х	Х	Х	X
Deployment	Deployment		Х	X	X	Х		Х	X	Х	х	X	Х	X	Х	Х	Х	X	Х
DeploymentDiagram	Deployment Dia- gram										X								
DeploymentElement	Deployment Ele- ment	Deployment			X				X		X							X	
DeploymentInfor- mationFlow	Deployment Infor- mation Flow										X								
Deputy	Deputy	Artifact									X								

Object Class Name	Object Class Caption	Inherits Access Rights	Object Class Stereotype	Mandate	History Tracking	Searchable	Full-Text Search	Release Status	Object State	Lifecycle	Wizard	Workflow Base Class	Navigable from Reports	Discussions	Assignments	Deputies	User Groups	Documents	Web Links
DevExpressDashboard	Analytics Dash- board							X			X	X	X						
Device	Device		Х	X	X			X	X	X		X	X	X	X	X	X	Χ	X
DeviceComposition	Device Composition	Device	X								X								
DeviceDetail	Device Detail	Device	X								X								
DeviceDiagram	Device Diagram										X								
DeviceGroup	Device Group		X	X	X	X					X	X	Х		X	X	Х	Χ	Х
DiagramView	Diagram View										X								
DiagramViewItem	Diagram View Item										X								

Object Class Name	Object Class Caption	Inherits Access Rights	Object Class Stereotype	Mandate	History Tracking	Searchable	Full-Text Search	Release Status	Object State	Lifecycle	Wizard	Workflow Base Class	Navigable from Reports	Discussions	Assignments	Deputies	User Groups	Documents	Web Links
DiscussionGroup	Discussion Group				Х						Х	Х	X						
DiscussionItem	Discussion Item							X			X								
Domain	Domain		X	Х	Х	Х	X				Х	X	Х	Х	Х	Х	Х	X	X
DomainApplicationDi- agram	Domain Application Diagram										Х								
DomainFunctionDi- agram	Domain Function Diagram										X								
DomainGroup	Domain Group		X								X	X	X		X			X	Х
EnterpriseMilestone	Enterprise Mile- stone										X	X	X						

Object Class Name	Object Class Caption	Inherits Access Rights	Object Class Stereotype	Mandate	History Tracking	Searchable	Full-Text Search	Release Status	Object State	Lifecycle	Wizard	Workflow Base Class	Navigable from Reports	Discussions	Assignments	Deputies	User Groups	Documents	Web Links
EnterpriseRelease	Enterprise Release					Х		Х			Х	Х	Х		Х	Х	X	X	Х
EnvironmentDef	Technical Environ- ment Definition				X						Х								
EnvironmentItem	Technical Environ- ment Item				X						X								
EnvironmentItemDef	Technical Environ- ment Definition Item				X						х								
EvaluationType	Evaluation Type										X								
Feature	Feature	Component, Application, ICTObject, Standard Platform, Local-Component, Platform Element, Service	X			X		X			X	X	X		X	X	X	X	X

Object Class Name	Object Class Caption	Inherits Access Rights	Object Class Stereotype	Mandate	History Tracking	Searchable	Full-Text Search	Release Status	Object State	Lifecycle	Wizard	Workflow Base Class	Navigable from Reports	Discussions	Assignments	Deputies	User Groups	Documents	Web Links
FrameworkGroup	Framework Group				X		Х				Х	Х	Х		Х	Х	Х	Х	X
FunctionalModule	Functional Module				X	X					X	X	X	X	Х	X	Х	Х	X
FWG_NavigationDi- agram	Framework Group Navigation Diagram										X								
GAI_DBConnection	Generic API Integration Database Connection							X			X								
GenericAffectedArch	Generic Architecture Connection		X								X				X				
GenericAttribute	Generic Attribute										X								
GenericReferenceData	Generic Reference Data		X								X	Х	X						

Object Class Name	Object Class Caption	Inherits Access Rights	Object Class Stereotype	Mandate	History Tracking	Searchable	Full-Text Search	Release Status	Object State	Lifecycle	Wizard	Workflow Base Class	Navigable from Reports	Discussions	Assignments	Deputies	User Groups	Documents	Web Links
GenericREST_DBCon- nection	Generic REST API Connection							X			X								
Glossary	Glossary				X		X				X	X	X			X	X	X	X
GlossaryFolder	Glossary Folder	Glossary									X								
GlossaryItem	Glossary Item	Artifact									X							Х	
ICT0bject	ICT Object		Х	Х	X	X	X	Х	X	Х	X	Х	Х	Х	Х	Х	Х	Х	Х
ICTObjectCatalogEle- ment	ICT Object Catalog Element										X	X	X		X	Х	Х	X	X
ICTObjectCategory	ICT Object Cate- gory				X	Х					Х	Х	X		X	X	X	X	X

Object Class Name	Object Class Caption	Inherits Access Rights	Object Class Stereotype	Mandate	History Tracking	Searchable	Full-Text Search	Release Status	Object State	Lifecycle	Wizard	Workflow Base Class	Navigable from Reports	Discussions	Assignments	Deputies	User Groups	Documents	Web Links
ICTObjectGroup	ICT Object Group		Х	Х	Х	Х	Х				Х	X	Х		Х	X	X	X	Х
ICT0bjectVirtual	ICT Object Virtual				Х				X		X	X	X						
IFTargetService	Targeted Business Service				X						X								
IncomeType	Income Type										X								
Indicator	Indicator	SEMANTICCLASS			Х						Х								
IndicatorLookupTable	Indicator Lookup Table										X								
IndicatorTimeSeries	Time Series Period										Х								

Object Class Name	Object Class Caption	Inherits Access Rights	Object Class Stereotype	Mandate	History Tracking	Searchable	Full-Text Search	Release Status	Object State	Lifecycle	Wizard	Workflow Base Class	Navigable from Reports	Discussions	Assignments	Deputies	User Groups	Documents	Web Links
Indica- torTimeSeriesGroup	Time Series Group										X								
IndicatorType	Indicator Type										X								
IndicatorTypeCompu- tationRule	Computation Rule										X								
InformationFlow	Information Flow			Х	Х			Х	Х		X	X	Х		X	X	X	X	Χ
IntegrationConnec- tionDetails	Integration Con- nection Detail										X								
IntegrationConnection- Usage	Integration Con- nection Usage										Х								
InterfaceSystem	Interface System	InformationFlow,Solu- tionInformationFlow			X						X				X			X	

Object Class Name	Object Class Caption	Inherits Access Rights	Object Class Stereotype	Mandate	History Tracking	Searchable	Full-Text Search	Release Status	Object State	Lifecycle	Wizard	Workflow Base Class	Navigable from Reports	Discussions	Assignments	Deputies	User Groups	Documents	Web Links
Issue	Issue	Artifact,Applica- tion,BusinessSup- port,Component,De- ployment,Periph- eral,Project,Standard- Platform,Service- Product,VendorProd- uct,Service	X					X			X	X	X		X			X	
IssueAssoc	Issue Association										X								
ITCapability	IT Capability				X						X	X	X	X	X	X	Х	X	X
ITCapabilityMap	Technology Sup- port Map				X						X	Х	X		X	Х	X	X	X
ITCapabilityMapFolder	Technology Sup- port Map Folder				X						X	X	X						
ITCapUsage	IT Capability Usage				X						X								

Object Class Name	Object Class Caption	Inherits Access Rights	Object Class Stereotype	Mandate	History Tracking	Searchable	Full-Text Search	Release Status	Object State	Lifecycle	Wizard	Workflow Base Class	Navigable from Reports	Discussions	Assignments	Deputies	User Groups	Documents	Web Links
ITMapView	Map View	ITMasterPlanMap,IT- StrategyMap			Х						X	X	X					X	
ITMasterPlan	Master Plan			X	X	X					X	X	X						
ITMasterPlanFolder	Master Plan Folder	ITMasterPlan									X								
ITMasterPlanMap	Master Plan Map				Х						X	X	X		Х	X	Х	X	X
ITPolicy	Policy		X			X		X	Χ		X	X	Х	X	Х	X	Х	X	X
ITPolicyArch	Policy Architecture Connection										X								
ITPolicyGroup	Policy Group		X			Х					X	Х	Х		Х	X	Х	X	X
ITPortfolio	Portfolio										X								

Object Class Name	Object Class Caption	Inherits Access Rights	Object Class Stereotype	Mandate	History Tracking	Searchable	Full-Text Search	Release Status	Object State	Lifecycle	Wizard	Workflow Base Class	Navigable from Reports	Discussions	Assignments	Deputies	User Groups	Documents	Web Links
ITResource	Resource Request		X			X					Х								
ITSolutionMap	Solution Map				Х						Х	Х	Х		X	Х	Х	X	X
ITStrategy	IT Strategy			X	Х	Х					Х	X	Х		Х	Х	Х	X	Х
ITStrategyMap	IT Strategy Map				X						Х	X	Х		X	X	Х	X	X
ITStrategyMapFolder	IT Strategy Folder	ITStrategy									X								
JIRA_DBConnection	JIRA Connection										X								
LegalOwnership	Legal Ownership										X							X	
LocalComponent	Local Component	Application,Compo- nent			X				X		X	X	х		Х			X	X

Object Class Name	Object Class Caption	Inherits Access Rights	Object Class Stereotype	Mandate	History Tracking	Searchable	Full-Text Search	Release Status	Object State	Lifecycle	Wizard	Workflow Base Class	Navigable from Reports	Discussions	Assignments	Deputies	User Groups	Documents	Web Links
Location	Location		Х	Х	Х	Х					Х	Х	Х	Х	X	X	Х	X	X
LocationDiagram	Location Diagram										Х								
Market	Market		х	Х	Х	Х					X	X	X		X	X	Х	х	Х
MarketProduct	Market Product		Х	Х	Х	X	Х			Х	X	X	Х	Х	Х	X	X	X	X
MarketProductGroup	Market Product Group		X	X	X	X	X				X	Х	X		X	Х	X	Х	X
MasterPlatform	Master Platform		Х		Х	Х		Х	X	X	X	X	X	X	X	X	X	X	Х
MasterPlatformCate- gory	Master Platform Category				Х	Х					X	X	X		X	X	X	X	X

Object Class Name	Object Class Caption	Inherits Access Rights	Object Class Stereotype	Mandate	History Tracking	Searchable	Full-Text Search	Release Status	Object State	Lifecycle	Wizard	Workflow Base Class	Navigable from Reports	Discussions	Assignments	Deputies	User Groups	Documents	Web Links
MasterPlatformEle- ment	Master Platform El- ement	MasterPlatform			X						X								
MicrosoftProject- Plan_Mappings	MS Project Meth- odology							X			X								
Migration	Migration			Х	Х	Х		Х			X	X	X	X	Х	X	Х	X	X
MigrationDiagram	Migration Diagram										X								
MigrationGroup	Migration Group		X	X	X	X					X	Х	Х		Х	X	Х	X	X
MigrationLink	Migration Rule	Migration			Х						X							X	X
Milestone	Milestone	Project,EnterpriseRe- lease			X						X							X	

Object Class Name	Object Class Caption	Inherits Access Rights	Object Class Stereotype	Mandate	History Tracking	Searchable	Full-Text Search	Release Status	Object State	Lifecycle	Wizard	Workflow Base Class	Navigable from Reports	Discussions	Assignments	Deputies	User Groups	Documents	Web Links
MilestoneHistory	Milestone History Object										X								
Network	Network		X					X	X		X	X	X	X	X	X	Х	X	X
NetworkDiagram	Network Diagram										X								
NetworkRoute	Network Route							X	Х		X	X	Х	Х	Х	X	Х	X	X
ObjectAssociations	Object Associa- tions										X								
ObjectComments	Object Comments										X								
Operation	Business Function Operation	BusinessFunction			X						X							X	X

Object Class Name	Object Class Caption	Inherits Access Rights	Object Class Stereotype	Mandate	History Tracking	Searchable	Full-Text Search	Release Status	Object State	Lifecycle	Wizard	Workflow Base Class	Navigable from Reports	Discussions	Assignments	Deputies	User Groups	Documents	Web Links
OperationParameter	Operation Parame- ter				X						X								
OrganizationGroup	Organization Group		Х	X	X	X					X	X	X		X			X	Х
OrgaUnit	Organization		Х	X	X	X	X	X	Х	X	X	X	X	X	X	X	X	X	Х
Peripheral	Peripheral		X	X	X	X			X		X	X	Х	Х	Х	X	Х	X	Χ
PeripheralGroup	Peripheral Group		X	X	X	X					X	X	X		Х	X	Х	Х	Χ
Person	Person		Х								X								Х
PersonAvailability	Availability				Х						X								
PersonCalendar	Personal Calendar										Х								

Object Class Name	Object Class Caption	Inherits Access Rights	Object Class Stereotype	Mandate	History Tracking	Searchable	Full-Text Search	Release Status	Object State	Lifecycle	Wizard	Workflow Base Class	Navigable from Reports	Discussions	Assignments	Deputies	User Groups	Documents	Web Links
PersonProxy	Proxy				Х						X								
Platform	Platform	Application,Compo- nent			X			X			X	X	X						
PlatformCatalogEle- ment	Standard Platform Catalog Element									X	X	X	X		X	X	X	X	X
PlatformDiagram	Platform Diagram										X								
PlatformElement	Platform Element	StandardPlatform			X						X								
PlatformEle- mentDependency	Platform Element Dependency										X								
PlatformInformation- Flow	Platform Infor- mation Flow	StandardPlat- form,Platform			X						X							X	X

Object Class Name	Object Class Caption	Inherits Access Rights	Object Class Stereotype	Mandate	History Tracking	Searchable	Full-Text Search	Release Status	Object State	Lifecycle	Wizard	Workflow Base Class	Navigable from Reports	Discussions	Assignments	Deputies	User Groups	Documents	Web Links
PlatformLayer	Platform Layer				Х	Х					X	Х	Х		X		Х	X	X
PlatformTemplate	Platform Template				X	X					X	X	X		X		X	X	X
PlatformTier	Platform Tier				X	Х					X	X	X		X		Х	X	Х
Principle	Principle		X		X	X					X	X	X		X	X	Х	X	X
PrioritizationScheme	Prioritization Scheme										X								
ProcessGap	Business Process Gap										Х								
PROFILE_REQUEST	User Profile Re- quest										X								

Object Class Name	Object Class Caption	Inherits Access Rights	Object Class Stereotype	Mandate	History Tracking	Searchable	Full-Text Search	Release Status	Object State	Lifecycle	Wizard	Workflow Base Class	Navigable from Reports	Discussions	Assignments	Deputies	User Groups	Documents	Web Links
Project	Project		X	Х	Х	X		X			X			X	X	X	Х	X	X
ProjectArch	Project Architec- ture Connection				X						X								
ProjectBucketAlloca- tion	Project Bucket Al- location										X								
ProjectDeliverable	Project Deliverable				X						X								
ProjectDependency	Project Depend- ency				X						X							X	
ProjectGroup	Project Group		Х	Х	Х	Х					X				Х	X	Х	Х	X
ProjectIndicator	Project Indicator										X								

Object Class Name	Object Class Caption	Inherits Access Rights	Object Class Stereotype	Mandate	History Tracking	Searchable	Full-Text Search	Release Status	Object State	Lifecycle	Wizard	Workflow Base Class	Navigable from Reports	Discussions	Assignments	Deputies	User Groups	Documents	Web Links
ProjectRank	Project Portfolio Rank										X								
ProjectTemplate	Project Template										X								
ProposedInformation- Flow	Proposed Infor- mation Flow							X			X							X	X
ProposedLocalCompo- nent	Proposed Local Component										X				X			X	X
QuestIndSubstitut- edQuestions	Question Substitu- tion Rule										X								
Question	Question										X								
Questionary	Questionnaire							X			X								

Object Class Name	Object Class Caption	Inherits Access Rights	Object Class Stereotype	Mandate	History Tracking	Searchable	Full-Text Search	Release Status	Object State	Lifecycle	Wizard	Workflow Base Class	Navigable from Reports	Discussions	Assignments	Deputies	User Groups	Documents	Web Links
QuestionaryIndicator	Questionnaire Indi- cator										X								
QuestionDependency	Question Depend- ency										X								
QuestionnaireEvalua- tion	Questionnaire Evaluation							X			X								
QuestionPolicy	Questionnaire Pol- icy										X								
QuestionSet	Question Set										X								
QuestionSetCategory	Question Set Cate- gory										X								

Object Class Name	Object Class Caption	Inherits Access Rights	Object Class Stereotype	Mandate	History Tracking	Searchable	Full-Text Search	Release Status	Object State	Lifecycle	Wizard	Workflow Base Class	Navigable from Reports	Discussions	Assignments	Deputies	User Groups	Documents	Web Links
ReleaseItem	Enterprise Release Item	Application,Component,Project,StandardPlatform						X			X	X	X					X	
ReportDiagram	Custom Diagram										Х								
RequestICTO	ICT Object Request		Х		X	X		X			Х	X	Х	Х	X	Х	Х	X	Х
Risk	Risk				X						Х							X	Х
RiskClassSetting	Class-Based Risk Management Tem- plate				X						Х								
RiskGroup	Risk Management Group		X	Х	X						Х	Х	Х	Х	X	Х	Х	X	X

Object Class Name	Object Class Caption	Inherits Access Rights	Object Class Stereotype	Mandate	History Tracking	Searchable	Full-Text Search	Release Status	Object State	Lifecycle	Wizard	Workflow Base Class	Navigable from Reports	Discussions	Assignments	Deputies	User Groups	Documents	Web Links
RiskManagementTem- plate	Risk Management Template				X						X								
RiskMitigation	Risk Mitigation										X	X	Х		X			X	X
RiskMitigationCategory	Risk Mitigation Template Category					X					Х	X	X						X
RiskMitigationTemplate	Risk Mitigation Template					X					X	X	X						X
RiskObject	Risk Object				X						X	X	X	X	X	X	X	X	
RiskSet	Risk Template				X						Х								
Role	Role	Artifact			Х						X								

Object Class Name	Object Class Caption	Inherits Access Rights	Object Class Stereotype	Mandate	History Tracking	Searchable	Full-Text Search	Release Status	Object State	Lifecycle	Wizard	Workflow Base Class	Navigable from Reports	Discussions	Assignments	Deputies	User Groups	Documents	Web Links
RoleType	Role Type										X								
RoleTypeConfig	Role Type Configu- ration										X								
SalesChannel	Sales Channel		Х	X	Х	X					X	X	X		Х	X	Х	X	X
SBBDiagram	Solution Building Block Diagram										X								
SBBInformationFlow	Solution Building Block Information Flow										X								
Service	Technical Service	Component,Local- Component	X		X			×	X			X	X		X			Х	X
ServiceContract	Service Contract	OrgaUnit			X						X								

Object Class Name	Object Class Caption	Inherits Access Rights	Object Class Stereotype	Mandate	History Tracking	Searchable	Full-Text Search	Release Status	Object State	Lifecycle	Wizard	Workflow Base Class	Navigable from Reports	Discussions	Assignments	Deputies	User Groups	Documents	Web Links
ServiceContractContri- bution	Service Contract Contribution				X						X								
ServiceContractTem- plate	Service Contract Template				X						X	X	X		X	X	X	X	X
ServiceDataTypes	Technical Service Data Types	Service									X								
ServiceItem	Service Product Item	ServiceProduct	X								X							X	
ServiceMapping	Service Mapping				Χ						Χ								
ServiceOperation	Technical Service Operation	Service	Х		X						X							X	

Object Class Name	Object Class Caption	Inherits Access Rights	Object Class Stereotype	Mandate	History Tracking	Searchable	Full-Text Search	Release Status	Object State	Lifecycle	Wizard	Workflow Base Class	Navigable from Reports	Discussions	Assignments	Deputies	User Groups	Documents	Web Links
ServiceOperation- Method	Technical Service Operation Method	Service	X								X							X	
ServiceOperationMe- thodParameter	Technical Service Operation Method Parameter	Service									X							X	
ServiceProduct	Service Product		x	X	X	X		х	х		Х	X	Х		Х	X	Х	X	X
ServiceProductGroup	Service Product Group		x	X		X					х	X	X		X	Х	х	х	Х
SimpleDeployment	Simple Deployment										X								
Skill	Skill										Х								
SkillOffer	Skill Offer				Х						х								

Object Class Name	Object Class Caption	Inherits Access Rights	Object Class Stereotype	Mandate	History Tracking	Searchable	Full-Text Search	Release Status	Object State	Lifecycle	Wizard	Workflow Base Class	Navigable from Reports	Discussions	Assignments	Deputies	User Groups	Documents	Web Links
SkillRequest	Skill Request	Project,ProjectTem- plate,ResourcePlan			X						X								
SkillRequestAssigned- Capacity	Skill Request Ca- pacity Assignment										X								
SLA	Service Level Agreement	ServiceProduct	X								X							X	
SolutionApplication	Solution Applica- tion		X		X				X	X	X	X	X		X	X	X	X	X
SolutionApplicationDi- agram	Solution Architec- ture Diagram										×								
SolutionBusinessData	Solution Business Data				X						Х	Х	Х		Х	Х	Х	Х	X

Object Class Name	Object Class Caption	Inherits Access Rights	Object Class Stereotype	Mandate	History Tracking	Searchable	Full-Text Search	Release Status	Object State	Lifecycle	Wizard	Workflow Base Class	Navigable from Reports	Discussions	Assignments	Deputies	User Groups	Documents	Web Links
SolutionBusinessPro- cess	Solution Business Process	SolutionBusinessPro- cessModel			X		X				X	X	X		X	X	X	X	X
SolutionBusinessPro- cessModel	Solution Business Process Model				X		X				X	X	X		X	X	X	X	X
SolutionBusinessSer- vice	Solution Business Service	SolutionApplica- tion,SolutionLocal- Component,Solu- tionBusinessPro- cess,SolutionCompo- nent			X						X	X	X					X	X
SolutionBusinessSup- port	Solution Business Support				X					X	X				X	X	X	X	X
SolutionComponent	Solution Compo- nent		X		X				×	X	Х	X	×		X	X	×	Х	X
SolutionDevice	Solution Device		Х	Х					Х		X	Х	Х		X	X	Х	X	Х

Object Class Name	Object Class Caption	Inherits Access Rights	Object Class Stereotype	Mandate	History Tracking	Searchable	Full-Text Search	Release Status	Object State	Lifecycle	Wizard	Workflow Base Class	Navigable from Reports	Discussions	Assignments	Deputies	User Groups	Documents	Web Links
SolutionDomain	Solution Domain		X								Х	Х	Х	Х	Х	Х	Х	Х	X
SolutionDomainProject	Solution Domain Project										X	X	X		X	X	X	X	X
SolutionFunctional- Module	Solution Functional Module				х						X	X	X					X	X
SolutionInformation- Flow	Solution Infor- mation Flow				X				X		×	X	X		X	X	X	X	X
SolutionLocalCompo- nent	Solution Local Component	SolutionApplica- tion,SolutionCompo- nent	X		X				Х	X	X	X	X					Х	X
SolutionPeripheral	Solution Peripheral			Х					X		Х	Х	Х		X	Х	Х	X	X

Object Class Name	Object Class Caption	Inherits Access Rights	Object Class Stereotype	Mandate	History Tracking	Searchable	Full-Text Search	Release Status	Object State	Lifecycle	Wizard	Workflow Base Class	Navigable from Reports	Discussions	Assignments	Deputies	User Groups	Documents	Web Links
SolutionPlatform	Solution Platform	SolutionApplica- tion,SolutionCompo- nent			X						X	X	X						
SolutionPlatformEle- ment	Solution Platform Element	StandardPlatform			X						X								
SolutionPlatformInfor- mationFlow	Solution Platform Information Flow	SolutionStandardPlat- form			X						X								
SolutionService	Solution Technical Service				X						X				X			X	X
SolutionServiceMethod	Solution Technical Service Operation Method										X								
SolutionServiceOpera- tion	Solution Technical Service Operation	SolutionService									X							X	

Object Class Name	Object Class Caption	Inherits Access Rights	Object Class Stereotype	Mandate	History Tracking	Searchable	Full-Text Search	Release Status	Object State	Lifecycle	Wizard	Workflow Base Class	Navigable from Reports	Discussions	Assignments	Deputies	User Groups	Documents	Web Links
SolutionStandardPlat- form	Solution Standard Platform		X						X		X	X	X		X	X	X	X	X
SpendLimit	Spend Limit										X								
Stack	Stack		Х	Х	Х	X		X	X	X	X	X	X	X	X	X	Х	X	X
StackElement	Stack Element	Stack			Х				X		X							X	X
StackItem	Stack Item	Stack			Х				X		X							X	X
Staff	Staff	OrgaUnit									X								
StandardPlatform	Standard Platform		X		Х	Х	X	Х	Х	Х	X	Х	Х	Х	Х	X	Х	X	X
StandardPlatformCate- gory	Standard Platform Category				X	X					Х	Х	Х		Х	X	X	X	X

Object Class Name	Object Class Caption	Inherits Access Rights	Object Class Stereotype	Mandate	History Tracking	Searchable	Full-Text Search	Release Status	Object State	Lifecycle	Wizard	Workflow Base Class	Navigable from Reports	Discussions	Assignments	Deputies	User Groups	Documents	Web Links
StandardPlatformDia- gram	Standard Platform Diagram										X								
StrategicBusinessSup- port	Strategic Business Support				X			X	X		X	X	X		X	X	X	X	X
SystemBuildingBlock	Solution Building Block		X			X		X	X		X	X	X		X	x	X	X	X
TacticalBusinessSup- port	Tactical Business Support				X			X	X	X	X	X	X		X	×	X	X	X
TeamsCollaboration	MS Teams Channel Connection		X				X							X	X	Х	X	X	X
TeamsCollabora- tionPost	MS Teams Message						X							X	х	X	Х	X	X

Object Class Name	Object Class Caption	Inherits Access Rights	Object Class Stereotype	Mandate	History Tracking	Searchable	Full-Text Search	Release Status	Object State	Lifecycle	Wizard	Workflow Base Class	Navigable from Reports	Discussions	Assignments	Deputies	User Groups	Documents	Web Links
TeamsMeeting	MS Teams Meeting						Х							Х	X	Х	Х	Х	Х
TeamsMeeting_Sync	MS Teams Meeting Synchronization						X							X	X	X	X	X	X
TeamsMeet- ingAttendees	MS Teams Meeting Invitees						X							X	X	X	X	X	Х
Technology	Technology		Х		X	X		Х		Х	Х	X	Х	Х	X	X	Х	X	Х
TechnologyGroup	Technology Group		Х		Х	X					X	X	Х		Х	X	Х	Х	Х
Threat	Threat		X			X		Х			X	X	Х		Х	X	Х	Х	Х
ThreatGroup	Threat Group		X			Х					X	X	X		X	X	X	X	Х
Timesheet	Timesheet										X								

Object Class Name	Object Class Caption	Inherits Access Rights	Object Class Stereotype	Mandate	History Tracking	Searchable	Full-Text Search	Release Status	Object State	Lifecycle	Wizard	Workflow Base Class	Navigable from Reports	Discussions	Assignments	Deputies	User Groups	Documents	Web Links
TimeStatus	Time Status				Х						Х								
TimeTrack	Time Tracking										X								
UserGlobalData	User Global Data										X								
UserGroup	User Group										Х								
ValueArc	Value Arc				Х				X		Х								
ValueNode	Value Node		X	X	X	X			X		X	X	Х		X	X	X	X	Χ
ValueNodeArch	Value Node Archi- tecture Connection				X						X								
ValueStream	Value Stream					Х					Х	X	Х	Х	X	X	X	X	Х

Object Class Name	Object Class Caption	Inherits Access Rights	Object Class Stereotype	Mandate	History Tracking	Searchable	Full-Text Search	Release Status	Object State	Lifecycle	Wizard	Workflow Base Class	Navigable from Reports	Discussions	Assignments	Deputies	User Groups	Documents	Web Links
ValueStreamCondition	Value Stream Condition	ValueStreamStep	X								X							X	
ValueStreamFlow	Value Stream Flow	ValueStream									X							X	
ValueStreamGroup	Value Stream Group		X			X					X	X	X		X			X	X
ValueStreamStep	Value Stream Step	ValueStream									X			Х	X				
ValueStreamValue	Value Stream De- livered Value	ValueStreamStep									X							X	
Vendor	Vendor		Х	Х	Х	X					Х	Х	Х	X	Х	X	Х	Х	Х
VendorGroup	Vendor Group		Х								Х	Х	X		X	X	Х	Х	Х

Object Class Name	Object Class Caption	Inherits Access Rights	Object Class Stereotype	Mandate	History Tracking	Searchable	Full-Text Search	Release Status	Object State	Lifecycle	Wizard	Workflow Base Class	Navigable from Reports	Discussions	Assignments	Deputies	User Groups	Documents	Web Links
VendorProduct	Vendor Product		Х	Х	Х	Х		Х	Х	Х	X	X	Х	Х	Х	X	Х	X	Х
VendorProductCate- gory	Vendor Product Category				X	X					X	X	X		X	X	X	X	X
VendorProductGroup	Vendor Product Group		X			X					X	X	X		X	X	X	X	Х
Virtual0rgaUnit	Virtual Organiza- tion				X						X	X	X		X	X	X	X	X
VMMeasure	Measure										X								
VMMeasureCategory	Measure Type Cat- egory					X					X	Х	X		X	Х	X	Х	
VMMeasureType	Measure Type	VMMeasureCategory									X							X	Х

Object Class Name	Object Class Caption	Inherits Access Rights	Object Class Stereotype	Mandate	History Tracking	Searchable	Full-Text Search	Release Status	Object State	Lifecycle	Wizard	Workflow Base Class	Navigable from Reports	Discussions	Assignments	Deputies	User Groups	Documents	Web Links
VMMeasureTypeArch	Measure Type Ar- chitecture Connec- tion	VMMeasureType									Х				X				
VM0bjective	Objective	ValueNode									X	X	X						
VMPerspective	Perspective										X								
webMeth- odsIS_DBConnection	webMethods IS In- tegration Connec- tion							X			X								
webMeth- odsTN_DBConnection	webMethods Trad- ing Networks Con- nection							X			Х								
Workflow	Workflow										X								

Object Class Name	Object Class Caption	Inherits Access Rights	Object Class Stereotype	Mandate	History Tracking	Searchable	Full-Text Search	Release Status	Object State	Lifecycle	Wizard	Workflow Base Class	Navigable from Reports	Discussions	Assignments	Deputies	User Groups	Documents	Web Links
WorkflowEventTable	Workflow Event Ta- ble										X								
WorkflowStep	Workflow Step										Χ								
WorkflowTemplate	Workflow Template										X								

Chapter 5: Standard Class Keys of Protected Alfabet Object Classes

Class keys specify one or a combination of properties for an object class. For the defined properties, the following applies:

- An index is created that enhances the speed and performance of query-based search.
- If the attribute **Unique** of the class key is set to True, the class key defines a unique key for the object class and the defined property or combination of properties must be unique for each object of the respective class.

Customers can define class keys for standards object classes. Preconfigured keys override customer-defined class keys. You cannot create a key that duplicates or neutralizes an existing preconfigured class key.

The following table lists all preconfigured keys in the standard Alfabet class model.

Class Name	Class Caption	Key Name	Properties	Unique	Accessi- bility
AffectedArch	Risk Mitigation Architecture Connection	AffectedArch_OBJECT	Object	false	Private
ALFA_JOB_SCHEDULE	Alfabet Job Schedule	ALFA_JOB_SCHEDULE_Name	Name	true	Protected
ALFA_REPORT	Report	Name	NAME	true	Private
ALFA_REPORTFOLDER	Report Folder	Name	NAME	true	Private
ALFA_URI	URL Link	ALFA_URI_Key1	OBJECT	false	Private

Class Name	Class Caption	Key Name	Properties	Unique	Accessi- bility
Answer	Answer	Answer_Key1	Name,AnswerSet	true	Protected
AnswerSet	Answer Set	AnswerSet_Key1	Name,AnswerSetCategory	true	Protected
AnswerSetCategory	Answer Set Category	AnswerSetCategory_Key1	Name	true	Protected
APIGateway_DBConnection	API Gateway Data Connection	Connection_Key	Connection	true	Private
Apigee_DBConnection	Apigee Data Connection	Connection_Key	Connection	true	Private
APIPortal_DBConnection	API Portal Data Connection	Connection_Key	Connection	true	Private
Application	Application	NameVersion	Name,Version	true	Protected
Application	Application	Application_Key1	ICTObject	false	Private
Application	Application	Application_Key2	Domain	false	Private
ApplicationGroup	Application Group	ApplicationGroup_Key1	BelongsTo	false	Private

Class Name	Class Caption	Key Name	Properties	Unique	Accessi- bility
AspectIndicator	Aspect Indicator	AspectIndicator_Key1	Object,Aspect	false	Private
AspectIndicator	Aspect Indicator	AspectIndicator_OBJECT	Object	false	Private
AspectIndicator	Aspect Indicator	AspectIndicator_ASPECT	Aspect	false	Private
Assignment	Assignment	Assignment_Key1	AssignedTo	false	Private
Assignment	Assignment	Assignment_Key2	BelongsTo	false	Private
BFCategory	Business Function Category	BFCategory_Key1	BelongsTo	false	Private
BlockoutCalendar	Enterprise Calendar	BOC_Key1	Name, Year	true	Private
BlockoutCalendarItem	Calendar Item	BOCI_Key1	Calendar,Date,Name	true	Private
BPInformationFlow	Business Process Infor- mation Flow	BPInformationFlow_Key1	From	false	Private

Class Name	Class Caption	Key Name	Properties	Unique	Accessi- bility
BPInformationFlow	Business Process Infor- mation Flow	BPInformationFlow_Key2	То	false	Private
Brand	Brand	Brand_Name	Name	true	Protected
Bucket	Bucket	Bucket_Key1	BelongsTo	false	Private
BudgetValue	Budget Value	BudgetValue_Key1	Owner	false	Private
BusinessData	Business Data	BusinessData_Key1	Туре	false	Private
BusinessDataUsage	Business Data Usage	BusinessDataUsage_Key1	Object,Data	true	Private
BusinessDataUsage	Business Data Usage	BusinessDataUsage_Key2	Data	false	Private
BusinessDataUsage	Business Data Usage	BusinessDataUsage_Key3	Object	false	Private
BusinessDocument	Business Document	DOCTMPL_Key1	Name	true	Private
BusinessFunction	Business Function	BusinessFunction_Key1	Category	false	Private

Class Name	Class Caption	Key Name	Properties	Unique	Accessi- bility
Business0bject	Business Object	Business0bject_Key1	Domain	false	Private
BusinessObject	Business Object	Business0bject_Key2	Category	false	Private
BusinessObjectCategory	Business Object Category	BusinessObjectCategory_Key1	BelongsTo	false	Private
BusinessProcess	Business Process	BusinessProcess_Key1	BelongsTo	false	Private
BusinessProcess	Business Process	BusinessProcess_Key2	Domain	false	Private
BusinessProcess	Business Process	BusinessProcess_Key3	Model	false	Private
BusinessRole	Business Role	BRL_Key1	Name	true	Protected
BusinessService	Business Service	BusinessService_Key1	Function	false	Private
BusinessService	Business Service	BusinessService_Key2	Object	false	Private
BusinessService	Business Service	BusinessService_Key3	Provider	false	Private

Class Name	Class Caption	Key Name	Properties	Unique	Accessi- bility
BusinessSupport	Operational Business Support	BusinessSupport_Key1	Object,XObject,YObject	false	Private
CapabilityIndicator	Capability Indicator	CapabilityIndicator_Key1	Object,Aspect,IndicatorType,Evaluation- Type	false	Private
CentraSite_DBConnection	CentraSite Connection	Connection_Key	Connection	true	Private
ColorRule	Color Rule	NameKey	Name	true	Private
ColorRule	Color Rule	ColorRule_Key1	Group	false	Private
ColorRuleGroup	Color Rule Group	Name	Name	true	Private
ColorRuleResult	Color	ColorRuleResult_Key1	Owner	false	Private
ColorRuleResult	Color	ColorRuleResult_Key2	Object	false	Private
ComplianceControlSet	Compliance Control Set	Name	Name	true	Protected

Class Name	Class Caption	Key Name	Properties	Unique	Accessi- bility
Component	Component	Component_Key1	Category	false	Private
Component	Component	Component_Key2	ICTObject	false	Private
Component	Component	Component_Key3	Domain	false	Private
Component	Component	Component_Key4	Vendor	false	Private
ComponentCatalogElement	Component Catalog Element	ComponentAndCatalog	Component,Catalog	true	Private
ComponentCategory	Component Category	ComponentCategory_Key1	BelongsTo	false	Private
ComponentGroup	Component Group	ComponentGroup_Key1	BelongsTo	false	Private
ComponentTest	Component Test	ComponentTest_Key1	Object	false	Private
ConnectionDataFormat	Connection Data Format	ConnectionDataFormat_Key1	Name	true	Protected
ConnectionFrequency	Connection Frequency	ConnectionFrequency_Key1	Name	true	Protected

Class Name	Class Caption	Key Name	Properties	Unique	Accessi- bility
ConnectionMethod	Connection Method	ConnectionMethod_Key1	Name	true	Protected
ConnectionType	Connection Type	ConnectionType_Key1	Name	true	Protected
ContractGroup	Contract Group	Name	Name	true	Protected
CostCentre	Cost Center	CostCentre_Key1	Owner	false	Private
CostCentreGroup	Cost Center Group	CostCentreGroup_Key1	BelongsTo	false	Private
CustomerSegment	Customer Segment	CustomerSegment_Name	Name	true	Protected
DataRetentionPolicy	Data Retention Policy	DRP_Key1	Name	true	Private
Demand	Demand	Demand_Key1	AssignedToProject	false	Private
Demand	Demand	Demand_Key2	ProjectCreator	false	Private
Demand	Demand	Demand_Key3	OutputOfProject	false	Private

Class Name	Class Caption	Key Name	Properties	Unique	Accessi- bility
DemandArch	Demand Architecture Con- nection	DemandArch_Key1	Demand	false	Private
DemandArch	Demand Architecture Con- nection	DemandArch_Key2	Object	false	Private
DemandGroup	Demand Group	DemandGroup_Key1	BelongsTo	false	Private
Deployment	Deployment	Deployment_Key1	Object	false	Private
Deployment	Deployment	Deployment_Key2	Stack	false	Private
DeploymentElement	Deployment Element	DeploymentElement_Key1	Deployment,StackElement,Component,Device,Object	false	Private
DeploymentElement	Deployment Element	DeploymentElement_Key2	Object	false	Private
DeploymentElement	Deployment Element	DeploymentElement_Key3	Device	false	Private
Deputy	Deputy	Deputy_Key1	Object	false	Private

Class Name	Class Caption	Key Name	Properties	Unique	Accessi- bility
Deputy	Deputy	Deputy_Key2	Deputy	false	Private
Device	Device	Device_Key1	Location	false	Private
DeviceComposition	Device Composition	DeviceComposition_Key1	UsingDevice	false	Private
DeviceComposition	Device Composition	DeviceComposition_Key2	UsedDevice	false	Private
DeviceDetail	Device Detail	DeviceDetail_Key1	Owner	false	Private
DeviceGroup	Device Group	DeviceGroup_Key1	BelongsTo	false	Private
DiagramView	Diagram View	Name	Name	true	Private
DiagramViewItem	Diagram View Item	Name	Name	true	Private
Domain	Domain	Domain_Key1	BelongsTo	false	Private
EnvironmentItem	Technical Environment Item	EnvironmentItem_Key1	EnvironmentDef,ItemDef,Object	true	Private

Class Name	Class Caption	Key Name	Properties	Unique	Accessi- bility
EvaluationType	Evaluation Type	Name	Name	true	Private
FunctionalModule	Functional Module	FunctionalModule_Key1	Domain	false	Private
GlossaryFolder	Glossary Folder	GlossaryFolder_Key1	BelongsTo	false	Private
GlossaryItem	Glossary Item	GlossaryItem_Key1	Glossary,ArtifactReference,GlossaryFolder	false	Private
ICT0bject	ICT Object	Name	Name	true	Protected
ICT0bject	ICT Object	ICT0bject_Key1	Owner	false	Private
ICT0bject	ICT Object	ICTObject_Key2	Domain	false	Private
ICTObject	ICT Object	ICTObject_Key3	Category	false	Private
ICTObjectCategory	ICT Object Category	ICTObjectCategory_Key1	BelongsTo	false	Private
ICT0bjectGroup	ICT Object Group	ICTObjectGroup_Key1	BelongsTo	false	Private

Class Name	Class Caption	Key Name	Properties	Unique	Accessi- bility
Indicator	Indicator	Indicator_Key1	Object,Aspect,IndicatorType,Evaluation- Type	false	Private
Indicator	Indicator	Indicator_Key2	Object,IndicatorType,EvaluationType	false	Private
Indicator	Indicator	Indicator_Key3	Object	false	Private
Indicator	Indicator	Indicator_Key4	Aspect	false	Private
IndicatorType	Indicator Type	EvaluationType,Name	EvaluationType,Name	true	Private
InformationFlow	Information Flow	InformationFlow_Key1	From,To,FromOwner,ToOwner	false	Private
InterfaceSystem	Interface System	InterfaceSystem_Key1	InformationFlow,System,LocalComponent	false	Private
ITCapability	IT Capability	ITCapability_Key1	Parent	false	Private
ITCapabilityMap	Technology Support Map	ITCapabilityMap_Key1	Owner	false	Private

Class Name	Class Caption	Key Name	Properties	Unique	Accessi- bility
ITCapabilityMapFolder	Technology Support Map Folder	ITCapabilityMapFolder_Key1	Parent	false	Private
ITCapUsage	IT Capability Usage	ITCapUsage_Key1	Capability,Location,Technology,Type	false	Private
ITMapView	Map View	ITMapView_Key1	ІТМар	false	Private
ITMasterPlanFolder	Master Plan Folder	ITMasterPlanFolder_Key1	BelongsTo,ITMasterPlan	false	Private
ITMasterPlanMap	Master Plan Map	ITMasterPlanMap_Key1	ITMasterPlan	false	Private
ITMasterPlanMap	Master Plan Map	ITMasterPlanMap_Key2	Folder	false	Private
ITPolicy	Policy	ITPolicy_Key1	Name	true	Protected
ITPolicyArch	Policy Architecture Connection	ITPolicyArch_Key1	Policy	false	Private
ITPolicyArch	Policy Architecture Connection	ITPolicyArch_Key2	Object	false	Private

Class Name	Class Caption	Key Name	Properties	Unique	Accessi- bility
ITPolicyGroup	Policy Group	ITPolicyGroup_Key1	Name	true	Protected
ITPortfolio	Portfolio	Name	Name	true	Private
ITResource	Resource Request	Resource_Key1	Requestor	false	Private
ITResource	Resource Request	Resource_Key2	Provider	false	Private
ITSolutionMap	Solution Map	ITSolutionMap_Key1	Project	false	Private
ITStrategyMap	IT Strategy Map	ITStrategyMap_Key1	Folder	false	Private
ITStrategyMap	IT Strategy Map	ITStrategyMap_Key2	ITStrategy	false	Private
ITStrategyMapFolder	IT Strategy Folder	ITStrategyMapFolder_Key1	BelongsTo,ITStrategy	false	Private
JIRA_DBConnection	JIRA Connection	Unique_Name_Key	Name	true	Private
LocalComponent	Local Component	LocalComponent_Key1	Owner	false	Private

Class Name	Class Caption	Key Name	Properties	Unique	Accessi- bility
Location	Location	Location_Key1	BelongsTo	false	Private
Market	Market	Market_Name	Name	true	Protected
MarketProduct	Market Product	MarketProduct_Key1	BelongsTo	false	Private
MarketProductGroup	Market Product Group	MarketProductGroup_Key1	BelongsTo	false	Private
MasterPlatform	Master Platform	MasterPlatform_Key1	Category	false	Private
MasterPlatform	Master Platform	MasterPlatform_Key2	ICTObject	false	Private
MasterPlatformCategory	Master Platform Category	MasterPlatformCategory_Key1	BelongsTo	false	Private
MasterPlatformElement	Master Platform Element	MasterPlatformElement_Key1	Owner	false	Private
MigrationGroup	Migration Group	MigrationGroup_Key1	BelongsTo	false	Private
MigrationLink	Migration Rule	FromToMigr	From,To,Migration	true	Private

Class Name	Class Caption	Key Name	Properties	Unique	Accessi- bility
OrganizationGroup	Organization Group	OrganizationGroup_Key1	BelongsTo	false	Private
OrgaUnit	Organization	OrgaUnit_Key1	BelongsTo	false	Private
PeripheralGroup	Peripheral Group	PeripheralGroup_Key1	BelongsTo	false	Private
Person	Person	USER_NAME_Key	USER_NAME	true	Private
Person	Person	ExternalSyncTime	EXTERNAL_SYNCTIME	false	Private
Person	Person	ExternalSource	EXTERNAL_SOURCE	false	Private
PersonAvailability	Availability	PersonAvailability_Key1	Person	false	Private
PersonCalendar	Personal Calendar	PCLNDR_Key1	Year,Owner	true	Private
PersonProxy	Proxy	PersonProxy_Key1	Person,Deputy,Category	false	Private
Platform	Platform	Platform_Key1	Object	false	Private

Class Name	Class Caption	Key Name	Properties	Unique	Accessi- bility
PlatformCatalogElement	Standard Platform Catalog Element	PlatformAndCatalog	Platform,Catalog	true	Private
PlatformElement	Platform Element	PlatformElement_Key1	Owner,Component	false	Private
PlatformElementDepend- ency	Platform Element Depend- ency	PlatformElementDepend- ency_Key1	DependentElement,Element	false	Private
PlatformInformationFlow	Platform Information Flow	PlatformInformation- Flow_Key1	From,To,Platform	false	Private
PrioritizationScheme	Prioritization Scheme	Name	Name	true	Private
Project	Project	Project_Key1	Parent	false	Private
Project	Project	Project_Key2	Solution0f	false	Private
Project	Project	Project_Key3	Primary0bject	false	Private
Project	Project	Project_Key4	Bucket	false	Private

Class Name	Class Caption	Key Name	Properties	Unique	Accessi- bility
ProjectArch	Project Architecture Con- nection	ProjectArch_Key1	Project,Object	false	Private
ProjectDeliverable	Project Deliverable	ProjectDeliverable_Key1	Project,Object	false	Private
ProjectDependency	Project Dependency	ProjectDependency_Key1	From,To,Type	false	Private
ProjectGroup	Project Group	ProjectGroup_Key1	BelongsTo	false	Private
ProjectIndicator	Project Indicator	ProjectIndicator_Key1	Object,Aspect,IndicatorType,Evaluation- Type	false	Private
ProjectIndicator	Project Indicator	ProjectIndicator_Key2	Object	false	Private
ProjectIndicator	Project Indicator	ProjectIndicator_Key3	Aspect	false	Private
ProjectRank	Project Portfolio Rank	ProjectRank_Key1	Project,Group	false	Private
Questionary	Questionnaire	Name	Name, Version	true	Protected

Class Name	Class Caption	Key Name	Properties	Unique	Accessi- bility
QuestionaryIndicator	Questionnaire Indicator	QuestionaryIndicator_Key1	Questionary,Question,User,Object	true	Protected
QuestionSet	Question Set	Name	Name,QuestionSetCategory	true	Protected
QuestionSetCategory	Question Set Category	QuestionSetCategory_Key1	Name	true	Protected
RiskGroup	Risk Management Group	RiskGroup_Key1	Parent	false	Private
RiskManagementTemplate	Risk Management Template	RiskManagementTem- plate_Key1	Name	true	Private
RiskObject	Risk Object	Group_Object	Group,Object	true	Private
Role	Role	Object_Key	Object	false	Private
Role	Role	Responsible_Key	Responsible	false	Private
RoleType	Role Type	Name	Name	true	Private
RoleTypeConfig	Role Type Configuration	RoleTypeClass	ClassConfiguration,RoleType	true	Private

Class Name	Class Caption	Key Name	Properties	Unique	Accessi- bility
SalesChannel	Sales Channel	SalesChannel_Name	Name	true	Protected
Service	Technical Service	Service_Key1	Owner	false	Private
ServiceItem	Service Product Item	ServiceItem_Key1	Owner	false	Private
ServiceItem	Service Product Item	ServiceItem_Key2	Object	false	Private
ServiceOperation	Technical Service Operation	ServiceOperation_Key1	Service	false	Private
ServiceProduct	Service Product	ServiceProduct_Key1	Provider	false	Private
ServiceProduct	Service Product	ServiceProduct_Key2	Name,Version	true	Protected
SimpleDeployment	Simple Deployment	SimplDepl	Device,Object	false	Private
Skill	Skill	Name	Name	true	Protected
SkillOffer	Skill Offer	SkillOffer_Key	Skill,Organization	false	Private

Class Name	Class Caption	Key Name	Properties	Unique	Accessi- bility
SkillRequest	Skill Request	SkillRequest_Key	Skill,Project	false	Private
SLA	Service Level Agreement	SLA_Key1	Object	false	Private
SolutionApplication	Solution Application	SolutionApplication_Key1	Project	false	Private
SolutionApplication	Solution Application	SolutionApplication_Key2	Inventory0bject	false	Private
SolutionBusinessData	Solution Business Data	SolutionBusinessData_Key1	Project	false	Private
SolutionBusinessData	Solution Business Data	SolutionBusinessData_Key2	Inventory0bject	false	Private
SolutionBusinessProcess	Solution Business Process	SolutionBusinessPro- cess_Key1	BelongsTo	false	Private
SolutionBusinessProcess	Solution Business Process	SolutionBusinessPro- cess_Key2	Model	false	Private
SolutionBusinessProcess- Model	Solution Business Process Model	SolutionBusinessProcess- Model_Key1	Base	false	Private

Class Name	Class Caption	Key Name	Properties	Unique	Accessi- bility
SolutionBusinessService	Solution Business Service	SolutionBusinessService_Key1	Project,Function,Object,Provider,InventoryObject	false	Private
SolutionBusinessSupport	Solution Business Support	SolutionBusinessSup- port_Key1	Object,XObject,YObject	false	Private
SolutionComponent	Solution Component	SolutionComponent_Key1	Project	false	Private
SolutionComponent	Solution Component	SolutionComponent_Key2	Inventory0bject	false	Private
SolutionDomain	Solution Domain	SolutionDomain_Key1	Project	false	Private
SolutionDomainProject	Solution Domain Project	SolutionDomainProject_Key1	SolutionDomain	false	Private
SolutionFunctionalModule	Solution Functional Module	SolutionFunctionalMod- ule_Key1	Project	false	Private
SolutionInformationFlow	Solution Information Flow	SolutionInformationFlow_Key1	From,To,FromOwner,ToOwner	false	Private
SolutionInformationFlow	Solution Information Flow	SolutionInformationFlow_Key2	Project	false	Private

Class Name	Class Caption	Key Name	Properties	Unique	Accessi- bility
SolutionInformationFlow	Solution Information Flow	SolutionInformationFlow_Key3	Inventory0bject	false	Private
SolutionLocalComponent	Solution Local Component	SolutionLocalCompo- nent_Key1	Owner	false	Private
SolutionLocalComponent	Solution Local Component	SolutionLocalCompo- nent_Key2	Project	false	Private
SolutionPlatform	Solution Platform	SolutionPlatform_Key1	Object	false	Private
SolutionPlatform	Solution Platform	SolutionPlatform_Key2	Project,InventoryObject	false	Private
SolutionPlatformElement	Solution Platform Element	PlatformElement_Key1	Owner,Component	false	Private
SolutionPlatformInfor- mationFlow	Solution Platform Infor- mation Flow	PlatformInformation- Flow_Key1	From,To,Platform	false	Private
SolutionServiceOperation	Solution Technical Service Operation	SolutionServiceOpera- tion_Key1	Service,InventoryObject	false	Private
SolutionServiceOperation	Solution Technical Service Operation	SolutionServiceOpera- tion_Key2	Project	false	Private

Class Name	Class Caption	Key Name	Properties	Unique	Accessi- bility
Stack	Stack	Stack_Key1	Owner	false	Private
Stack	Stack	Stack_Key2	Parent	false	Private
StackElement	Stack Element	StackElement_Key	Stack,Component	false	Private
StackItem	Stack Item	StackItem_Key	Stack,Component	false	Private
StandardPlatform	Standard Platform	StandardPlatform_Key1	ICTObject	false	Private
StandardPlatform	Standard Platform	StandardPlatform_Key2	Category	false	Private
StandardPlatform	Standard Platform	StandardPlatform_Key3	Domain	false	Private
StandardPlatformCategory	Standard Platform Category	StandardPlatformCate- gory_Key1	BelongsTo	false	Private
StrategicBusinessSupport	Strategic Business Support	StrategicBusinessSup- port_Key1	Object,XObject,YObject	false	Private

Class Name	Class Caption	Key Name	Properties	Unique	Accessi- bility
SystemBuildingBlock	Solution Building Block	SBB_Name	Name	true	Protected
TacticalBusinessSupport	Tactical Business Support	TacticalBusinessSupport_Key1	Object,XObject,YObject	false	Private
TeamsMeeting	MS Teams Meeting	TeamsMeeting_Key1	MeetingId	false	Private
TeamsMeeting	MS Teams Meeting	TeamsMeeting_Key2	ICALUID	false	Private
TeamsMeeting	MS Teams Meeting	TeamsMeeting_Key3	Organizer	false	Private
TeamsMeeting	MS Teams Meeting	TeamsMeeting_Key4	OrganizerInternalId	false	Private
TeamsMeeting	MS Teams Meeting	TeamsMeeting_Key5	Artifact	false	Private
TeamsMeeting	MS Teams Meeting	TeamsMeeting_Key6	StartDate,EndDate	false	Private
TeamsMeeting_Sync	MS Teams Meeting Synchro- nization	TeamsMeeting_Sync_Key1	Organizer	false	Private

Class Name	Class Caption	Key Name	Properties	Unique	Accessi- bility
TeamsMeeting_Sync	MS Teams Meeting Synchro- nization	TeamsMeeting_Sync_Key2	OrganizerId	false	Private
TeamsMeeting_Sync	MS Teams Meeting Synchro- nization	TeamsMeeting_Sync_Key3	OrganizerId,StartDate,EndDate	false	Private
TeamsMeetingAttendees	MS Teams Meeting Invitees	TeamsMeetingAttendees_Key1	A_REF	false	Private
TechnologyGroup	Technology Group	TechnologyGroup_Key1	BelongsTo	false	Private
Threat	Threat	Threat_Key1	Name	true	Protected
ThreatGroup	Threat Group	ThreatGroup_Key1	Name	true	Protected
TimeStatus	Time Status	TimeStatus_Key	Owner	false	Private
TimeTrack	Time Tracking	TimeTrack_Key1	Owner,Task,Date	true	Private
UserGlobalData	User Global Data	UserDashboard_Key1	USERREF	true	Private

Class Name	Class Caption	Key Name	Properties	Unique	Accessi- bility
ValueArc	Value Arc	ValueArc_Key1	Head	false	Private
ValueArc	Value Arc	ValueArc_Key2	Tail	false	Private
ValueNodeArch	Value Node Architecture Connection	ValueNodeArch_Key1	ValueNode	false	Private
ValueNodeArch	Value Node Architecture Connection	ValueNodeArch_Key2	Object	false	Private
VendorProduct	Vendor Product	NameVersionVendor	Name,Version,Vendor	true	Protected
VendorProduct	Vendor Product	VendorProduct_Key1	Owner	false	Private
VendorProduct	Vendor Product	VendorProduct_Key2	BelongsTo	false	Private
VendorProduct	Vendor Product	VendorProduct_Key3	Vendor	false	Private
VendorProduct	Vendor Product	VendorProduct_Key4	ICTObject	false	Private

Class Name	Class Caption	Key Name	Properties	Unique	Accessi- bility
VendorProduct	Vendor Product	VendorProduct_Key5	Category	false	Private
VendorProduct	Vendor Product	VendorProduct_Key6	Domain	false	Private
VendorProductCategory	Vendor Product Category	VendorProductCategory_Key1	BelongsTo	false	Private
VirtualOrgaUnit	Virtual Organization	VirtualOrgaUnit_Key1	BelongsTo	false	Private
VMMeasure	Measure	Type_TimePoint_Object	MeasureType,TimePoint,Object	false	Private
VMMeasureCategory	Measure Type Category	Name	Name	true	Private
VMMeasureType	Measure Type	Name	Name	true	Private
VMPerspective	Perspective	Name	Name	true	Private
webMethodsTN_DBCon- nection	webMethods Trading Net- works Connection	Connection_Key	Connection	true	Private
Workflow	Workflow	Workflow_Key1	Artifact	false	Private

Class Name	Class Caption	Key Name	Properties	Unique	Accessi- bility
Workflow	Workflow	Workflow_Key2	Name,Artifact	false	Private
Workflow	Workflow	Workflow_Key3	Artifact,Template	false	Private
WorkflowStep	Workflow Step	WorkflowStep_Key1	Workflow,State	false	Private
WorkflowStep	Workflow Step	WorkflowStep_Key2	Workflow,Artifact	false	Private
WorkflowTemplate	Workflow Template	Name	Name	true	Private

Chapter 6: Overview of Protected Enumerations

Below the Enums node in the Class Model explorer in the Meta Model tab, you will see a number of pro-

tected enumerations . These protected enumerations are standard enumerations required for specific functionalities in Alfabet. The protected enumerations may be assigned to one or more standard properties for various object classes. The protected enumerations are pre-populated with enumeration items that users can select in a drop-down field.

Protected enumerations and their enumeration items cannot be deleted. However, you can edit the enumeration items in order to customize the value options according to the needs of your enterprise. Additionally, you can resequence the enumeration items as well as configure custom tooltip texts that provide specific information to your user community about the meaning and definition of the enumeration and its enumeration items.

The following protected enumerations are available in Alfabet Expand:

- Protected Enumeration: AlfaDocCategory
- Protected Enumeration: AppGroupType
- Protected Enumeration: BusinessDataAttributeCardinality
- Protected Enumeration: BusinessDataAttributeType
- Protected Enumeration: ComponentTestResult
- Protected Enumeration: ComponentTestType
- Protected Enumeration: ContractDeliverableUnit
- Protected Enumeration: ContractDependencyType
- Protected Enumeration: ContractPaymentType
- Protected Enumeration: CustomDiagramViewType
- Protected Enumeration: DRP_Access
- Protected Enumeration: DRP_ArchivalRule
- Protected Enumeration: DRP_Storage
- Protected Enumeration: DRP_EncryptionLevel
- Protected Enumeration: DRP_Time
- Protected Enumeration: DemandClassification
- Protected Enumeration: DemandPriority
- Protected Enumeration: DiscussionGroupType
- Protected Enumeration: DomainType
- Protected Enumeration: EnvironmentDefClasses
- Protected Enumeration:IssuePriority

- Protected Enumeration: NetworkSpatialScope
- Protected Enumeration: OperationParameterType
- Protected Enumeration: PersonAvailabilityState
- Protected Enumeration: PrincipleType
- Protected Enumeration: PRJG_Type
- Protected Enumeration: ProjectDependencyType
- Enumeration: ProjectArchitectureChangeCategory
- Protected Enumeration: Probability
- Protected Enumeration: RQICTO_Priority
- Protected Enumeration: ROICTO_Classification
- Protected Enumeration: ROICTO_RequestedObjectTypes
- Protected Enumeration: ServiceProductGroupType
- Protected Enumeration: TimeSeriesGroup
- Protected Enumeration: Feedback_ContactUs_Type

Protected Enumeration: AlfaDocCategory

This enumeration allows you to specify the values for the document categories that users can assign to a document or Web link in the *Attachments Page View*, which is available for most objects. Each document or Web link can be assigned to a specific document category in order to support the organization and transparency of the documentation for the user community. The document types can be assigned to a document in the context of the **Internal Document Selector**, which is available via the *Attachments Page View* as well as in Alfabet Expand. The category can be assigned to a Web link when the Web link is defined in the *Attachments Page View*.

The document categories that can be assigned to a document or Web link can be configured in Alfabet Expand by editing the **AlfaDocCategory** enumeration. To configure the document categories in the **AlfaDocCategory** enumeration:

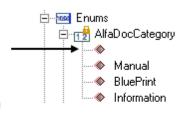
1)	Go to the Meta-Model tab and click the + symbol next to the Enums node. You will see all existing
	protected enumerations represented with the icon and any existing custom enumerations
	represented with the icon.



- 2) In the **Enums** node, click the **AlfaDocCategory** enumeration. The attribute window opens in which you can define the attributes for the enumeration.
- 3) Next, create the enumeration items for the enumeration. To do so, right-click the custom enumeration and select **Add New Enumeration Items**. The text editor opens.

The first enumeration item has no value defined.

This enumeration item will appear as an empty value in the drop-down list of values that can be selected in an editor field.



4) In the text editor, type in the items that should be displayed for the enumeration. These are the values that will appear in the relevant editor fields or object filters. An empty line should be included in the list of items if the users will not be required to select a specific value. A value should only be entered once in the text editor, otherwise it will be repeated in the interface control. Click OK to close the editor.



Only ASCII characters made be used in the name of an enumeration item. Please note that NO error will be displayed if you use characters that are not conform to ASCII.

- 5) Next, order the sequence of the enumeration items as they should appear in the editor field. To do so, click the **Browse** button in the **Sort Enumeration Items** field. In the editor that opens, click an enumeration item and click the **Up/Down** buttons to sequence the items. Click **OK** to save the defined sequence of enumeration items.
- 6) In order to provide the user community with information about the enumeration and the enumeration values, you can optionally provide additional tooltip text for the associated property. The tooltip text you define in the context of the enumeration configuration will be added to the hover box for the associated custom object class property. The text defined in the **Hint** attribute for the enumeration will be line-separated and appended below the text for the standard tooltip. The text defined in the **Hint** attributes for the enumeration items will be line-separated and appended below the text for the enumeration tooltip. The enumeration item tooltips will be listed in the sequence defined in the **Sort Enumeration Items** attribute of the enumeration. To define additional tooltip text providing information about the enumeration and enumeration items:
 - Click the custom enumeration to open its attribute window in the right pane. In the **Hint** field, click the **Browse** button and enter the tooltip text in the editor. Click **OK** to save the hint text.
 - Click the custom enumeration item to open its attribute window in the right pane. In the **Hint** field, click the **Browse** button and enter the tooltip text in the editor. Click **OK** to save the hint text. Repeat for all enumeration items that require tooltip text.
- 7) In the toolbar, click the **Save** button

Protected Enumeration: AppGroupType

The **AppGroupType** enumeration is relevant for the object class property Type for the object class ApplicationGroup. This enumeration allows you to specify the values that can be selected by users for the **Type** field in the **Application Group** editor. For more information, see the section *Editing an Application Group's Attributes* in the Alfabet online Help.

Protected Enumeration: BusinessDataAttributeCardinality

The BusinessDataAttributeCardinality enumeration is relevant for the object class property Cardinality for the object class BusinessDataAttribute. This enumeration allows you to specify the values that can be selected to define the cardinality of the business data attribute to the business data/business objects that the business data attribute references. The enumeration values can be selected in the **Cardinality** column in **Business Data Attributes** tab in the **Business Data** editor. For more information, see the section *Editing a Business Data's Attributes* in the Alfabet online Help.

Protected Enumeration: BusinessDataAttributeType

The BusinessDataAttributeType enumeration is relevant for the object class property Type for the object class BusinessDataAttribute. This enumeration allows you to specify the values that can be selected by users when defining a business data's attributes. The enumeration values can be selected in the **Cardinality** column in **Business Data Attributes** tab in the **Business Data** editor. For more information, see the section *Editing a Business Data's Attributes* in the Alfabet online Help.

Protected Enumeration: ComponentTestResult

The ComponentTestResult enumeration is relevant for the object class property TestResult for the object class ComponentTest. The enumeration allows you to specify the values that can be selected by users for the **Component Test Result** field in the **Component Test** editor. For more information, see the section *Editing a Business Capability Aspect's Attributes* in the Alfabet online Help.

Protected Enumeration: ComponentTestType

The ComponentTestType enumeration is relevant for the object class property TestType for the object class ComponentTest. This enumeration allows you to specify the values that can be selected by users for the **Component Test Type** field in the **Component Test** editor. For more information, see the section *Editing a Business Capability Aspect's Attributes* in the Alfabet online Help.

Protected Enumeration: ContractDeliverableUnit

The <code>ContractDeliverableUnit</code> enumeration is relevant for the object class property <code>Unit</code> for the object class <code>ContractDeliverable</code>. This enumeration allows you to specify the values that can be selected by

users for the **Unit** field in the **Contract Deliverable** editor in the context of Contract Management. For more information about the configuration of protected enumerations for the **Contract Management** capability, see the section *Configuring the Protected Enumerations Implemented in Contract Management* in the reference manual *Configuring Alfabet with Alfabet Expand*.

Protected Enumeration: ContractDependencyType

The ContractDependencyType enumeration is relevant for the object class property DependencyType for the object class ContractDependency. This enumeration allows you to specify the values that can be selected by users for the **Dependency Type** field in the **Contract Dependency** editor in the context of Contract Management. For more information about the configuration of protected enumerations for the **Contract Management** capability, see the section *Configuring the Protected Enumerations Implemented in Contract Management* in the reference manual *Configuring Alfabet with Alfabet Expand*.

Protected Enumeration: ContractPaymentType

The ContractPaymentType enumeration is relevant for the object class property Type for the object class ContractPayment This enumeration allows you to specify the values that can be selected by users for the **Type** field in the **Contract Payment** editor in the context of Contract Management. For more information about the configuration of protected enumerations for the **Contract Management** capability, see the section *Configuring the Protected Enumerations Implemented in Contract Management* in the reference manual *Configuring Alfabet with Alfabet Expand*.

Protected Enumeration: CustomDiagramViewType

The protected enumeration <code>CustomDiagramViewType</code> is relevant for the definition of diagram views displayed in the context of custom diagrams. The enumeration items defined for the <code>CustomDiagramViewType</code> enumeration can be selected in the <code>Type</code> field in the <code>Diagram View</code> editor. The text you define in the <code>Hint</code> attribute will help the user configuring the diagram view to understand which type of custom diagram.

The query specified for the <code>DiagramView</code> filter field for the <code>DiagramViewReport</code> report must refer to the relevant standard or custom diagram view type. The diagram views based on the standard or custom diagram view type can selected in configured reports based on the <code>DiagramViewReport</code> report template. For more information about configuring diagram views, see the section <code>Configuring Diagram Views</code> for <code>Diagrams</code> in the reference manual <code>Configuring Evaluation</code> and <code>Reference Data</code> in <code>Alfabet</code>.

Protected Enumeration: DRP_Access

The *DRP_Access* enumeration is relevant for the object class property Access for the object class Data-RetentionPolicy. This enumeration allows you to specify the values that can be selected by users for the **Permissible Means of Access** field in the **Data Retention Policy** editor. For more information, see the section *Configuring Data Retention Policies* in the reference manual *Configuring Evaluation and Reference Data in Alfabet*.

Protected Enumeration: DRP_ArchivalRule

The *DRP_ArchivalRule* enumeration is relevant for the object class property <code>ArchivalRule</code> for the object class <code>DataRetentionPolicy</code>. This enumeration allows you to specify the values that can be selected by users for the <code>ArchivalRule</code> field in the <code>DataRetentionPolicy</code> editor. For more information, see the section <code>Configuring Data Retention Policies</code> in the reference manual <code>Configuring Evaluation and Reference Data in Alfabet</code>.

Protected Enumeration: DRP_Storage

The **DRP_Storage** enumeration is relevant for the object class property Storage for the object class DataRetentionPolicy. This enumeration allows you to specify the values that can be selected by users for the **Permissible Means of Storage** field in the **Data Retention Policy** editor. For more information, see the section *Configuring Data Retention Policies* in the reference manual *Configuring Evaluation and Reference Data in Alfabet*.

Protected Enumeration: DRP_EncryptionLevel

The **DRP_EncryptionLevel** enumeration is relevant for the object class property EncryptionLevel for the object class <code>DataRetentionPolicy</code>. This enumeration allows you to specify the values that can be selected by users for the **Minimum Encryption Level** field in the **Data Retention Policy** editor. For more information, see the section *Configuring Data Retention Policies* in the reference manual *Configuring Evaluation and Reference Data in Alfabet*.

Protected Enumeration: DRP_Time

The **DRP_Time** enumeration is relevant for the object class property Time for the object class DataRetentionPolicy. This enumeration allows you to specify the values that can be selected by users for the **Retention Time** field in the **Data Retention Policy** editor. For more information, see the section *Configuring Data Retention Policies* in the reference manual *Configuring Evaluation and Reference Data in Alfabet*.

Protected Enumeration: DemandClassification

The DemandClassification enumeration is relevant for the Classification property for the object class Demand. This enumeration allow you to specify the values that can be selected by users for the object class property **Classification** in the **Demand** editor. For more information, see the section *Working with Demands* in the Alfabet online Help.

Protected Enumeration: DemandPriority

The DemandPriority enumeration is relevant for the object class property Priority for the object class Demand. This enumeration allow you to specify the values that can be selected by users for the **Priority**

field in the **Demand** editor. For more information, see the section *Working with Demands* in the Alfabet online Help.

Protected Enumeration: DiscussionGroupType

The <code>DiscussionGroupType</code> enumeration is relevant for the object class property <code>GroupType</code> for the object class <code>DiscussionGroup</code>. This enumeration allows users to specify the values that can be selected by users for the <code>DiscussionType</code> field in the <code>DiscussionGroup</code> editor. For more information about defining a discussion group in Alfabet, see the section <code>Defining Discussion Groups</code> for <code>Collaborative Discussions</code> in the reference manual <code>User and Solution Administration</code>.

Protected Enumeration: DomainType

The DomainType enumeration is relevant for the object class property Type for the object class Domain. This enumeration allows users to specify the values that can be selected by users for the **Type** field in the **Domain** editor.

Protected Enumeration: EnvironmentDefClasses

The EnvironmentDefClasses enumeration is relevant for the object class property ApplyToClasses in the class EnvironmentDef. This enumeration allows you to specify the values that can be selected by users for the **Apply to Classes** field in the **Technical Environment** editor. If object class stereotype are defined for a relevant object class, a corresponding entry (for example, <ClassName>:<StereotypeName>) must be added to the enumeration. Furthermore, object classes listed in this enumeration may be removed from the list. For more information, see the section *Editing a Technical Environment Definition's Attributes* in the Alfabet online Help.

Please note that adding an object class to the enumeration will not result in the **Artifact Environment** page views being available in the object class' profile. For more information about adding an object class to this functionality, please contact Software AG Support.

Protected Enumeration: Issue Priority

The IssuePriority enumeration is relevant for the object class property IssuePriority for the object class Issue. This enumeration allows you to specify the values that can be selected for the **Issue Priority** attribute in the **Issue** editor. For more information, see the section *Editing a Value Stream Step's Attributes* in the Alfabet online Help.

Protected Enumeration: NetworkSpatialScope

The NetworkSpatialScope enumeration is relevant for the object class property SpatialScope for the object class Network. This enumeration allows you to specify the values that can be selected for the

Spatial Scope attribute in the **Network** editor. For more information, see the section *Editing a Value Stream Step's Attributes* in the Alfabet online Help.

Protected Enumeration: OperationParameterType

The OperationParameterType enumeration is relevant for the object class property Type for the object class OperationParameter. This enumeration allows you to specify the values that can be selected by users for the **Type** property for parameters and return values in the (business function) **Operation** editor. For more information, see the section *Editing a Business Function Operation's Attributes* in the Alfabet online Help.

Protected Enumeration: PersonAvailabilityState

The PersonAvailabilityState enumeration is relevant for the object class property State for the object class PersonAvailability. This enumeration allows you to specify the values that can be selected by users for the **Availability Type** field in the **Availability** editor in the *User's Availability Page View*.

Protected Enumeration: PrincipleType

The PrincipleType enumeration is relevant for the object class property Type for the object class Principle. This enumeration allows you to specify the values that can be selected by users for the **Type** field in the **Principle** editor. For more information, see the section *Editing an Enterprise Release's Attributes* in the Alfabet online Help.

Protected Enumeration: PRJG_Type

The PRJG_Type enumeration is relevant for the object class property Type for the object class Project-Group. This enumeration allows you to specify the values that can be selected by users for the **Type** field in the **Project Group** editor. For more information, see the section *Editing a Project Group's Attributes* in the Alfabet online Help.

Protected Enumeration: ProjectDependencyType

The ProjectDependencyType enumeration is relevant for the object class property Type for the object class ProjectDependency. This enumeration allows you to specify the values that can be selected by users for the **Type** field in the **<Project> Dependency** page view. For more information, see the **<Project> Dependency** Page View in the Alfabet online Help.

Enumeration: ProjectArchitectureChangeCategory

The ProjectArchitectureChangeCategory enumeration is relevant for the object class property ChangeCateogry for the object class PojectArch. This enumeration allows xou to specify the values that can be selected for the **Change Category** attribute in the **Change Category Editor** available in the *Affected Architecture Page View* in the Alfabet online Help.

Protected Enumeration: Probability

This enumeration allows you to specify the values for the object class properties Probability and DamagePotential for the object class ComplianceIndicator.

Protected Enumeration: RQICTO_Priority

The RQICTO_Priority enumeration is relevant for the object class propertyPriority for the object class RequestICTO. This enumeration allows you to specify the values that can be selected by users for the **Priority** field in the **Request ICT Object** editor. For more information, see the section *Editing an Request ICT Object's Attributes* in the Alfabet online Help.

Protected Enumeration: RQICTO_Classification

The RQICTO_Classification enumeration is relevant for the object class property Classification for the object class RequestICTO. This enumeration allows you to specify the values that can be selected by users for the **Classification** field in the **Request ICT Object** editor. For more information, see the section *Editing an Request ICT Object's Attributes* in the Alfabet online Help.

Protected Enumeration: RQICTO_RequestedObjectTypes

The RQICTO_RequestedObjectTypes enumeration is relevant for the object class property RequestedObjectTypes for the object class RequestICTO. This enumeration allows you to specify the object classes that are displayed in the **Requested Object Types** field in the **Request ICT Object** editor. The object classes that the user selects in the **Requested Object Types** field are the object classes for which objects can be requested. The options **Add** <ObjectClass> and **Create** <ObjectClass> will be available in the **Requested Objects** page view for all object classes selected in the **Request ICT Object** editor. For more information, see the section *Editing an Request ICT Object's Attributes* in the Alfabet online Help.

Protected Enumeration: ServiceProductGroupType

The ServiceProductGroupType enumeration is relevant for the object class property Type for the object class ServiceProductGroupType. This enumeration allows you to specify the values that can be selected by users for the **Type** field in the **Service Product Group** editor. For more information, see the section *Working with Service Product Groups* in the Alfabet online Help.

Protected Enumeration: TimeSeriesGroup

The TimeSeriesGroup enumeration is relevant for the object class property Group for the object class IndicatorTimeSeries. This enumeration allows you to specify a group that can be used to categorize a set of time series evaluation types. Time series evaluation types are assigned to the time series group in the **Time Series Period** editor in the **Time Series Manager** functionality. The time series group can also be implemented in the context of the **Strategy Deduction** capability. In this case, it must be specified in the XML object **ValueManager**.

For more information about defining time series evaluation types, see the section *Creating a Time Series*Period in the reference manual *Configuring Evaluation and Reference Data in Alfabet*. For more information about the configuration required for the **Strategy Deduction** capability, see the section *Configuring the*Strategy Deduction Capability in the reference manual *Configuring Alfabet with Alfabet Expand*.

Protected Enumeration: Feedback_ContactUs_Type

The **Feedback_ContactUs_Type** enumeration is relevant for the configuration of the Feedback Bot. The enumeration allows you to specify the values that a user providing feedback in the context of a contact form can select to describe the feedback type. The XML attribute <code>ShowTypeCombo</code> in the XML object **AlfaFeedbackBotConfig** must be set to "true" for the enumeration items for the protected enumeration: **Feedback_ContactUs_Type** to be displayed. For more information about implementing the Feedback Bot, see the section *Configuring the Feedback Bot* in the reference manual *Configuring Alfabet with Alfabet Expand*.

Chapter 7: Page Views Assigned to Explorer Root Nodes

The page views listed in the following table may be displayed in a custom explorer. For more information, see the section *Configuring Standard Business Functions* and *Custom Explorers* in the reference manual *Configuring Alfabet with Alfabet Expand*.

The following page views are explicitly defined for the class <code>Explorer Node</code>. In the case of some explorers, the page views are associated with the explorer root node by means of an object view.

Page View Name	PageView Caption	Description	Availability in Standard Explorers	Base Classes
APP_ApplicationsByIC- TObject	Applications by ICT Object	View an explorer hierarchy displaying applications grouped according to the organizations that own them.	ICTO_APP_Explorer (Applications by ICT Object)	Application, ICTObject
APP_ApplicationsReport	All Applications / Business Services	View all applications and their business services owned by all organizations defined in the Alfabet inventory.	ORG_Explorer (Organizations) ORG_PROC_Explorer (Business Processes by Organizations) VORG_Explorer (Virtual Organizations)	Application, Busi- nessService, OrgaUnit,
APPG_AllApplicationIn- dicatorReport	Application Evalua- tion Report	View an evaluation showing the aggregated indicators for all applications according to a selected prioritization scheme.	APPG_Explorer (Applications by Group)	Application, Evaluation- Type, Indicator, Prioriti- zationScheme
COMG_AllComponen- tsIndicatorReport	Component Evalu- ation Report	View an evaluation showing the aggregated indicators for all components according to a selected prioritization scheme.	COM_Explorer (Components) COMG_Ex- plorer (Components by Group)	Component, Evaluation- Type, Indicator, Prioriti- zationScheme

Page View Name	PageView Caption	Description	Availability in Standard Explorers	Base Classes
COMSR_ServicesExt	Technical Services from Repositories - With Filters	Create technical services and synchronize the technical services with the operational repositories.	COM_Explorer (Components)	
DVCG_AllDevicesIndica- torReport	Device Evaluation Report	View an evaluation showing the aggregated indicators for all devices according to a selected prioritization scheme.	DVCG_Explorer (Devices by Group)	Device, EvaluationType, Indicator, Prioritiza- tionScheme
ITCAP_Map	IT Capability Refer- ence Map	Find an existing IT capability in an overview displaying the hierarchical structure of all IT capabilities that have been defined.	ITCAP_Explorer (IT Capabilities)	
MGR_MigrationSearch	Migrations Search	Search for existing migrations.	MGR_Explorer (Migration Groups Manager)	
SPLC_AllStandardPlat- formsIndicatorReport	Standard Platform Evaluation Report	View an evaluation showing the aggregated indicators for all standard platforms according to a selected prioritization scheme.	SPL_Explorer (Standard Platforms)	EvaluationType, Indica- tor, Prioritiza- tionScheme, Standard- Platform
TLG_TechnologySearch	Technologies Search	Search for existing technologies.	TLG_Explorer (Technology Groups)	
VM_RootPolicies_Gen- eral	Policies	Define policies at the top level of the policy hierarchy.		

Page View Name	PageView Caption	Description	Availability in Standard Explorers	Base Classes
VMND_WeightsReport	Weights Report	Compute all value node arc weights in the strategy network and view a report displaying the weights for a selected value node stereotype.	VMND_Explorer (Strategy Network)	
VPG_AllVendorProd- uctsIndicatorReport	Vendor Product Evaluation Report	View an evaluation showing the aggregated indicators for all vendor products according to a selected prioritization scheme.	VPC_Explorer (Vendor Products) VPG_Explorer (Vendor Product Groups)	EvaluationType, Indicator, PrioritizationScheme, Vendor-Product

Chapter 8: Alfabet Page Views with Preconfigured Editing and Navigation Behavior

Some Alfabet page views have explicit preconfigured specifications regarding which editor opens when the **Edit** button is clicked or which page view opens when the **Navigate** button is clicked. In these cases, the preconfigured editor/page view supersedes any class setting definitions configured for a user profile. The table below lists the views in which the behavior of the **Edit** or **Navigate** button is preconfigured and therefor not customizable.

Page View Name	Page View Caption	Class	Class Editor	Class Object View
ADMIN_BroadcastMessages	Manage Broadcast Mes- sages	ALFA_BROAD- CAST_MESSAGE	BCMSG_Editor	
ADMINTRIAL_UsersOverview	Overview	Person	TrialPerson_Editor	
AffectingComplianceProjects	Affecting Compliance Projects	ComplianceControlSet- Instance		GraphicView:ObjectComplianceProject- Evaluations
APP_AspectEvaluation	Aspect Evaluation	IndicatorType	ObjectEvaluation	
APP_Lifecycle	Lifecycle	ICT0bject	ObjectLifecycleEditor	
APP_Lifecycle	Lifecycle	Application	ObjectLifecycleEditor	
APPG_Application- sTimeSchedule	Application Lifecycle	ICTObject	ObjectLifecycleEditor	

Page View Name	Page View Caption	Class	Class Editor	Class Object View
APPG_Application- sTimeSchedule	Application Lifecycle	Application	ObjectLifecycleEditor	
APPG_Diagrams	Additional Diagrams	CustomApplicationDi- agram	CustomApplicationDi- agram	GraphicView:ApplicationDiagramStatusLink
ApplicationsMaps	Application Maps	ApplicationMap	ІТМар	
ApplicationsMaps	Application Maps	ApplicationDeployment- Map	ІТМар	
ApplicationVariants	Variants	Application	Application	
ASMT_SubAssignments	Sub-Assignments	Assignment	ASMT_SubAssignment	
BAMC_Diagrams	Diagrams	BAM_ChainDiagram		GraphicView:BAM_ChainDiagram
BMK_DGRM_Design	Storyboards	BookmarkDiagram	ObjectDiagram	
BMK_DGRM_Navigation	Storyboard	BookmarkDiagram		GraphicView:BMK_DGRM_Navigation

Page View Name	Page View Caption	Class	Class Editor	Class Object View
BMK_DGRM_StaticDiagram	Storyboard Diagram	BookmarkDiagram		GraphicView:BMK_DGRM_Navigation
BMKG_RootGroups	Root Bookmark Groups	BookmarkGroup	BMKG_Editor	
BMSVC_ServiceLevels	Business Service Levels	IndicatorType	Indicator_Editor	
COM_AspectEvaluation	Aspect Evaluation	IndicatorType	ObjectEvaluation	
COM_PlatformDiagrams	Platform Diagrams	PlatformDiagram	ObjectDiagram	GraphicView:COM_PlatformStaticDiagram
COM_SOL_TechServices- Mapping	Technical Service Map- ping	ServiceMapping		ObjectView:SVCOP_ObjectView
COM_TechServicesMapping	Technical Service Map- ping	ServiceMapping		ObjectView:SVCOP_ObjectView
COMCT_Lifecycle	Component Catalog Ele- ments Lifecycle	ComponentCatalogEle- ment	ObjectLifecycleEditor	
COMCT_Lifecycle	Component Catalog Ele- ments Lifecycle	PlatformCatalogElement	ObjectLifecycleEditor	

Page View Name	Page View Caption	Class	Class Editor	Class Object View
COMG_ComponentsLifecycle	Components Lifecycle	ICT0bject	ObjectLifecycleEditor	
COMG_ComponentsLifecycle	Components Lifecycle	Component	ObjectLifecycleEditor	
CONF_ConsistencyMonitors	Consistency Monitors	ConsistencyMonitor	CONF_ConsistencyMonitor	
CONF_CostCentreTypes	Cost Center Types	CostCentreType	NameDescriptionEditor	
CONF_Currency- ExchangeRateGantt	Currency Exchange Rates	Currency	CUR_ExchangeRate_Edi- tor	
CONF_DateMonitors	System Date Monitors	SystemDateMonitor	SystemDateMonitor	
CONF_PrioritizationSchemes	Prioritization Schemes	PrioritizationScheme		GraphicView:PRIOSCH_EvaluationTypes
DEM_ApplicationLifecycle	Application Lifecycle	ICT0bject	ObjectLifecycleEditor	
DEM_ApplicationLifecycle	Application Lifecycle	Application	ObjectLifecycleEditor	
DEM_ApplicationLifecycle	Application Lifecycle	Component	ObjectLifecycleEditor	

Page View Name	Page View Caption	Class	Class Editor	Class Object View
DEM_ApplicationLifecycle	Application Lifecycle	StandardPlatform	ObjectLifecycleEditor	
DEM_ApplicationLifecycle	Application Lifecycle	VendorProduct	ObjectLifecycleEditor	
DEM_ApplicationLifecycle	Application Lifecycle	MasterPlatform	ObjectLifecycleEditor	
DEM_ApplicationLifecycle	Application Lifecycle	Deployment	ObjectLifecycleEditor	
DEM_ApplicationLifecycle	Application Lifecycle	Device	ObjectLifecycleEditor	
DEM_ApplicationLifecycle	Application Lifecycle	TacticalBusinessSup- port	ObjectLifecycleEditor	
DEM_ApplicationLifecycle	Application Lifecycle	BusinessSupport	ObjectLifecycleEditor	
DEM_ApplicationLifecycle	Application Lifecycle	MarketProduct	ObjectLifecycleEditor	
DEM_ApplicationLifecycle	Application Lifecycle	SolutionBusinessSup- port	ObjectLifecycleEditor	
DEM_ApplicationLifecycle	Application Lifecycle	SolutionApplication	ObjectLifecycleEditor	

Page View Name	Page View Caption	Class	Class Editor	Class Object View
DEM_ApplicationLifecycle	Application Lifecycle	SolutionLocalCompo- nent	ObjectLifecycleEditor	
DEM_ApplicationLifecycle	Application Lifecycle	ComponentCatalogEle- ment	ObjectLifecycleEditor	
DEM_ApplicationLifecycle	Application Lifecycle	SolutionComponent	ObjectLifecycleEditor	
DEM_ApplicationLifecycle	Application Lifecycle	Technology	ObjectLifecycleEditor	
DEM_ApplicationLifecycle	Application Lifecycle	Stack	ObjectLifecycleEditor	
DOM_AppDiagrams	Additional Domain Appli- cation Diagrams	DomainApplicationDi- agram	ObjectDiagram	GraphicView:DOM_APP_OtherStat-icDiagram
DOM_ComponentsLifecycle	Components Lifecycle	ICTObject	ObjectLifecycleEditor	
DOM_ComponentsLifecycle	Components Lifecycle	Component	ObjectLifecycleEditor	
DOM_Diagrams	Additional Domain Func- tion Diagrams	DomainFunctionDi- agram	ObjectDiagram	GraphicView:DOM_Function_OtherStat-icDiagram

Page View Name	Page View Caption	Class	Class Editor	Class Object View
DOM_StandardPlatform- Lifecycle	Standard Platforms Lifecycle	ICT0bject	ObjectLifecycleEditor	
DOM_StandardPlatform- Lifecycle	Standard Platforms Lifecycle	Component	ObjectLifecycleEditor	
DOM_StandardPlatform- Lifecycle	Standard Platforms Lifecycle	StandardPlatform	ObjectLifecycleEditor	
DPL_Diagrams	Deployment Diagrams	DeploymentDiagram		GraphicView:DPL_StaticDiagram
DSHB_CIO_Dashboard	Management Cockpit	Domain		GraphicView:DSHB_DOM_Dashboard
DSHB_CIO_Dashboard	Management Cockpit	Project		GraphicView:DSHB_PRJ_Dashboard
ENTRLS_Milestones	Enterprise Release Mile- stones	Milestone	MLST_ER_Editor	ObjectView:MLST_ER_ObjectView
ENTRLS_TimeSchedule	Enterprise Release Time Schedule	ICT0bject	ObjectLifecycleEditor	
ENTRLS_TimeSchedule	Enterprise Release Time Schedule	Application	ObjectLifecycleEditor	

Page View Name	Page View Caption	Class	Class Editor	Class Object View
ENTRLS_TimeSchedule	Enterprise Release Time Schedule	Component	ObjectLifecycleEditor	
ENTRLS_TimeSchedule	Enterprise Release Time Schedule	StandardPlatform	ObjectLifecycleEditor	
EvaluationTypeIndicators_R0	Indicators	IndicatorType		ObjectView:INDTYP_RO_ObjectView
GL_GlossaryItems	Glossary Items	GlossaryItem	GLITM_Free_Editor	
Home_Assignments	Assignments	Assignment	ASMT_AssignmentRe- sponsible	
Home_Assignments	Assignments	OrganizationalChange		WorkSpace:ORG_Root:ORG_RootOrganiza- tionalChanges
Home_Assignments	Assignments	ComplianceControlSet- Instance		ObjectView:CMPL_UserEvaluationsOb- jectView
Home_Favorites	Favorites	ALFA_SHORTCUT	ALFA_SHORTCUT_Editor	
Home_Received_Assign- ments	Received Assignments	Assignment	ASMT_AssignmentRe- sponsible	

Page View Name	Page View Caption	Class	Class Editor	Class Object View
Home_Received_Assign- ments	Received Assignments	OrganizationalChange		WorkSpace:ORG_Root:ORG_RootOrganizationalChanges
Home_Received_Assign- ments	Received Assignments	ComplianceControlSet- Instance		ObjectView:CMPL_UserEvaluationsOb- jectView
HTM_TPL_Styles	HTML Template Styles	HTML_Tem- plateStyleSheet	HTML_Tem- plateStyleSheet	
HTM_TPL_Templates	HTML Templates	HTML_TemplateBody	HTML_TemplateBody	
ICTO_Lifecycle	Lifecycle	ICT0bject	ObjectLifecycleEditor	
ICTO_Lifecycle	Lifecycle	Application	ObjectLifecycleEditor	
ICTO_Lifecycle	Lifecycle	Component	ObjectLifecycleEditor	
ICTO_Lifecycle	Lifecycle	StandardPlatform	ObjectLifecycleEditor	
ICTO_Lifecycle	Lifecycle	VendorProduct	ObjectLifecycleEditor	

Page View Name	Page View Caption	Class	Class Editor	Class Object View
ICTO_Lifecycle	Lifecycle	MasterPlatform	ObjectLifecycleEditor	
ICTO_Lifecycle	Lifecycle	Deployment	ObjectLifecycleEditor	
ICTO_Lifecycle	Lifecycle	Device	ObjectLifecycleEditor	
ICTO_Lifecycle	Lifecycle	TacticalBusinessSup- port	ObjectLifecycleEditor	
ICTO_Lifecycle	Lifecycle	BusinessSupport	ObjectLifecycleEditor	
ICTO_Lifecycle	Lifecycle	MarketProduct	ObjectLifecycleEditor	
ICTO_Lifecycle	Lifecycle	SolutionBusinessSup- port	ObjectLifecycleEditor	
ICTO_Lifecycle	Lifecycle	SolutionApplication	ObjectLifecycleEditor	
ICTO_Lifecycle	Lifecycle	SolutionLocalCompo- nent	ObjectLifecycleEditor	

Page View Name	Page View Caption	Class	Class Editor	Class Object View
ICTO_Lifecycle	Lifecycle	ComponentCatalogEle- ment	ObjectLifecycleEditor	
ICTO_Lifecycle	Lifecycle	SolutionComponent	ObjectLifecycleEditor	
ICTO_Lifecycle	Lifecycle	Technology	ObjectLifecycleEditor	
ICTO_Lifecycle	Lifecycle	Stack	ObjectLifecycleEditor	
ICTO_SBBDiagrams	Solution Building Block Diagrams	SBBDiagram		GraphicView:ICTO_SBB_StaticDiagram
INDTYP_RO_Computa- tionRules	Computation Rules	IndicatorTypeComputa- tionRule		ObjectView:IDCT_CR_RO_ObjectView
INDTYP_RO_Computa- tionRules	Computation Rules	IndicatorType		ObjectView:INDTYP_RO_ObjectView
ITMapFolders	Master Plan Map Folders	ITMapFolder	ITMapFolder	
ITMPM_Matrix	Business Support Map	ITMapNotepad	ITMAP_Notepad_Editor	

Page View Name	Page View Caption	Class	Class Editor	Class Object View
ITMPM_TimeSchedule	Business Support Lifecy- cle	BusinessSupport	ObjectLifecycleEditor	
ITMPM_TimeSchedule	Business Support Lifecy- cle	TacticalBusinessSup- port	ObjectLifecycleEditor	
ITMPM_TimeScheduleReport	Business Support Lifecy- cle Report	BusinessSupport	ObjectLifecycleEditor	
ITMPM_TimeScheduleReport	Business Support Lifecy- cle Report	TacticalBusinessSup- port	ObjectLifecycleEditor	
ITSOLMAP_TimeSchedule	Business Support Lifecy- cle	BusinessSupport	ObjectLifecycleEditor	
ITSOLMAP_TimeSchedule	Business Support Lifecy- cle	TacticalBusinessSup- port	ObjectLifecycleEditor	
ITSOLMAP_TimeSchedule	Business Support Lifecy- cle	SolutionBusinessSup- port	ObjectLifecycleEditor	
MGR_Lifecycle	Migration Lifecycle	Component	ObjectLifecycleEditor	

Page View Name	Page View Caption	Class	Class Editor	Class Object View
NET_Diagrams	Network Diagrams	NetworkDiagram		GraphicView:NET_StaticDiagram
Object_SkillRequests	Required Skills	SkillRequest	Object_SkillRequestEditor	
Object_SkillsAndResources	Skill Requests and Resource Requests	SkillRequest	Object_SkillRequestEditor	
ObjectEvaluation	Evaluation	IndicatorType	Indicator_Editor	
ObjectEvaluation_R0	Evaluation	IndicatorType	Indicator_Editor	
ObjectTimeStatusPlan	Lifecycle	ICT0bject	ObjectLifecycleEditor	
ObjectTimeStatusPlan	Lifecycle	Application	ObjectLifecycleEditor	
ObjectTimeStatusPlan	Lifecycle	Component	ObjectLifecycleEditor	
ObjectTimeStatusPlan	Lifecycle	StandardPlatform	ObjectLifecycleEditor	
ObjectTimeStatusPlan	Lifecycle	VendorProduct	ObjectLifecycleEditor	

Page View Name	Page View Caption	Class	Class Editor	Class Object View
ObjectTimeStatusPlan	Lifecycle	MasterPlatform	ObjectLifecycleEditor	
ObjectTimeStatusPlan	Lifecycle	Deployment	ObjectLifecycleEditor	
ObjectTimeStatusPlan	Lifecycle	Device	ObjectLifecycleEditor	
ObjectTimeStatusPlan	Lifecycle	TacticalBusinessSup- port	ObjectLifecycleEditor	
ObjectTimeStatusPlan	Lifecycle	BusinessSupport	ObjectLifecycleEditor	
ObjectTimeStatusPlan	Lifecycle	MarketProduct	ObjectLifecycleEditor	
ObjectTimeStatusPlan	Lifecycle	SolutionBusinessSup- port	ObjectLifecycleEditor	
ObjectTimeStatusPlan	Lifecycle	SolutionApplication	ObjectLifecycleEditor	
ObjectTimeStatusPlan	Lifecycle	SolutionLocalCompo- nent	ObjectLifecycleEditor	

Page View Name	Page View Caption	Class	Class Editor	Class Object View
ObjectTimeStatusPlan	Lifecycle	ComponentCatalogEle- ment	ObjectLifecycleEditor	
ObjectTimeStatusPlan	Lifecycle	SolutionComponent	ObjectLifecycleEditor	
ObjectTimeStatusPlan	Lifecycle	Technology	ObjectLifecycleEditor	
ObjectTimeStatusPlan	Lifecycle	Stack	ObjectLifecycleEditor	
ObjectTimeStatusPlan	Lifecycle	PlatformCatalogElement	ObjectLifecycleEditor	
ObjectTimeStatusPlan	Lifecycle	OrgaUnit	ObjectLifecycleEditor	
ObjectWebLinks	Web Links	ALFA_URI	ALFA_URI	
PLAT_SOL_Matrix	Solution Platform Architecture	SolutionPlatform	PLATCOM_Edit	
PLAT_SOL_PlatformElements	Technical Platform Ele- ments	SolutionPlatform	PLATCOM_Edit	

Page View Name	Page View Caption	Class	Class Editor	Class Object View
PLATCOM_Compo- nentsLifecycle	Platform Components Lifecycle	Component	ObjectLifecycleEditor	
PrioritizationSchemes	Prioritization Schemes	PrioritizationScheme	PrioritizationScheme	GraphicView:CONF_PrioritizationScheme
PRJ_ApplicationLifecycle	Application Lifecycle	ICTObject	ObjectLifecycleEditor	
PRJ_ApplicationLifecycle	Application Lifecycle	Application	ObjectLifecycleEditor	
PRJ_ApplicationLifecycle	Application Lifecycle	Component	ObjectLifecycleEditor	
PRJ_ApplicationLifecycle	Application Lifecycle	StandardPlatform	ObjectLifecycleEditor	
PRJ_ApplicationLifecycle	Application Lifecycle	VendorProduct	ObjectLifecycleEditor	
PRJ_ApplicationLifecycle	Application Lifecycle	MasterPlatform	ObjectLifecycleEditor	
PRJ_ApplicationLifecycle	Application Lifecycle	Deployment	ObjectLifecycleEditor	
PRJ_ApplicationLifecycle	Application Lifecycle	Device	ObjectLifecycleEditor	

Page View Name	Page View Caption	Class	Class Editor	Class Object View
PRJ_ApplicationLifecycle	Application Lifecycle	TacticalBusinessSup- port	ObjectLifecycleEditor	
PRJ_ApplicationLifecycle	Application Lifecycle	BusinessSupport	ObjectLifecycleEditor	
PRJ_ApplicationLifecycle	Application Lifecycle	MarketProduct	ObjectLifecycleEditor	
PRJ_ApplicationLifecycle	Application Lifecycle	SolutionBusinessSup- port	ObjectLifecycleEditor	
PRJ_ApplicationLifecycle	Application Lifecycle	SolutionApplication	ObjectLifecycleEditor	
PRJ_ApplicationLifecycle	Application Lifecycle	SolutionLocalCompo- nent	ObjectLifecycleEditor	
PRJ_ApplicationLifecycle	Application Lifecycle	ComponentCatalogEle- ment	ObjectLifecycleEditor	
PRJ_ApplicationLifecycle	Application Lifecycle	SolutionComponent	ObjectLifecycleEditor	
PRJ_ApplicationLifecycle	Application Lifecycle	Technology	ObjectLifecycleEditor	

Page View Name	Page View Caption	Class	Class Editor	Class Object View
PRJ_ApplicationLifecycle	Application Lifecycle	Stack	ObjectLifecycleEditor	
PRJ_ITMapsAndDiagrams	Solution Maps and Application Diagrams	ApplicationDiagram	StaticDiagram	GraphicView:ApplicationDiagramStatusLink
PRJ_ITMapsAndDiagrams	Solution Maps and Application Diagrams	SolutionApplicationDi- agram	StaticDiagram	GraphicView:SolutionApplicationDiagram- StatusLink
PRJ_Scenarios	Project Scenarios	Project	PRJ_Scenario_Editor	
PRJ_TMPL_SkillRequests	Skill Request Templates	SkillRequest	SKLR_AsTemplate_Editor	
PRJ_ToBeApplicationLifecycle	Application Lifecycle	ICTObject	ObjectLifecycleEditor	
PRJ_ToBeApplicationLifecycle	Application Lifecycle	Application	ObjectLifecycleEditor	
PRJ_ToBeApplicationLifecycle	Application Lifecycle	Component	ObjectLifecycleEditor	
PRJ_ToBeApplicationLifecycle	Application Lifecycle	StandardPlatform	ObjectLifecycleEditor	
PRJ_ToBeApplicationLifecycle	Application Lifecycle	VendorProduct	ObjectLifecycleEditor	

Page View Name	Page View Caption	Class	Class Editor	Class Object View
PRJ_ToBeApplicationLifecycle	Application Lifecycle	MasterPlatform	ObjectLifecycleEditor	
PRJ_ToBeApplicationLifecycle	Application Lifecycle	Deployment	ObjectLifecycleEditor	
PRJ_ToBeApplicationLifecycle	Application Lifecycle	Device	ObjectLifecycleEditor	
PRJ_ToBeApplicationLifecycle	Application Lifecycle	TacticalBusinessSup- port	ObjectLifecycleEditor	
PRJ_ToBeApplicationLifecycle	Application Lifecycle	BusinessSupport	ObjectLifecycleEditor	
PRJ_ToBeApplicationLifecycle	Application Lifecycle	MarketProduct	ObjectLifecycleEditor	
PRJ_ToBeApplicationLifecycle	Application Lifecycle	SolutionBusinessSup- port	ObjectLifecycleEditor	
PRJ_ToBeApplicationLifecycle	Application Lifecycle	SolutionApplication	ObjectLifecycleEditor	
PRJ_ToBeApplicationLifecycle	Application Lifecycle	SolutionLocalCompo- nent	ObjectLifecycleEditor	

Page View Name	Page View Caption	Class	Class Editor	Class Object View
PRJ_ToBeApplicationLifecycle	Application Lifecycle	ComponentCatalogEle- ment	ObjectLifecycleEditor	
PRJ_ToBeApplicationLifecycle	Application Lifecycle	SolutionComponent	ObjectLifecycleEditor	
PRJ_ToBeApplicationLifecycle	Application Lifecycle	Technology	ObjectLifecycleEditor	
PRJ_ToBeApplicationLifecycle	Application Lifecycle	Stack	ObjectLifecycleEditor	
PRJ_ToBeApplicationLifecy- cleChildren	Aggregated Child Project Application Lifecycle	ICTObject	ObjectLifecycleEditor	
PRJ_ToBeApplicationLifecy- cleChildren	Aggregated Child Project Application Lifecycle	Application	ObjectLifecycleEditor	
PRJ_ToBeApplicationLifecy- cleChildren	Aggregated Child Project Application Lifecycle	Component	ObjectLifecycleEditor	
PRJ_ToBeApplicationLifecy- cleChildren	Aggregated Child Project Application Lifecycle	StandardPlatform	ObjectLifecycleEditor	
PRJ_ToBeApplicationLifecy- cleChildren	Aggregated Child Project Application Lifecycle	VendorProduct	ObjectLifecycleEditor	

Page View Name	Page View Caption	Class	Class Editor	Class Object View
PRJ_ToBeApplicationLifecy- cleChildren	Aggregated Child Project Application Lifecycle	MasterPlatform	ObjectLifecycleEditor	
PRJ_ToBeApplicationLifecy- cleChildren	Aggregated Child Project Application Lifecycle	Deployment	ObjectLifecycleEditor	
PRJ_ToBeApplicationLifecy- cleChildren	Aggregated Child Project Application Lifecycle	Device	ObjectLifecycleEditor	
PRJ_ToBeApplicationLifecy- cleChildren	Aggregated Child Project Application Lifecycle	TacticalBusinessSup- port	ObjectLifecycleEditor	
PRJ_ToBeApplicationLifecy- cleChildren	Aggregated Child Project Application Lifecycle	BusinessSupport	ObjectLifecycleEditor	
PRJ_ToBeApplicationLifecy- cleChildren	Aggregated Child Project Application Lifecycle	MarketProduct	ObjectLifecycleEditor	
PRJ_ToBeApplicationLifecy- cleChildren	Aggregated Child Project Application Lifecycle	SolutionBusinessSup- port	ObjectLifecycleEditor	
PRJ_ToBeApplicationLifecy- cleChildren	Aggregated Child Project Application Lifecycle	SolutionApplication	ObjectLifecycleEditor	

Page View Name	Page View Caption	Class	Class Editor	Class Object View
PRJ_ToBeApplicationLifecy- cleChildren	Aggregated Child Project Application Lifecycle	SolutionLocalCompo- nent	ObjectLifecycleEditor	
PRJ_ToBeApplicationLifecy- cleChildren	Aggregated Child Project Application Lifecycle	ComponentCatalogEle- ment	ObjectLifecycleEditor	
PRJ_ToBeApplicationLifecy- cleChildren	Aggregated Child Project Application Lifecycle	SolutionComponent	ObjectLifecycleEditor	
PRJ_ToBeApplicationLifecy- cleChildren	Aggregated Child Project Application Lifecycle	Technology	ObjectLifecycleEditor	
PRJ_ToBeApplicationLifecy- cleChildren	Aggregated Child Project Application Lifecycle	Stack	ObjectLifecycleEditor	
PROC_AppProjectsReport	Applications and Work Items	Application		ObjectView:PROC_ObjectView
PROC_ServiceDiagrams	Service Diagrams	BusinessProcessSer- viceDiagram		GraphicView:PROC_ServiceStaticDiagram
PROC_ServiceProviderReport	Business Service Provider Analysis	BusinessService		ObjectView:BSVC_ObjectView_Process

Page View Name	Page View Caption	Class	Class Editor	Class Object View
PROC_ServiceRequest	Business Services	BusinessService	BusinessServiceProcess	ObjectView:BSVC_ObjectView_Process
PROD_BusinessServices	Business Service Requests	BusinessService	BusinessServiceProcess	ObjectView:BSVC_ObjectView_Process
PROD_BusinessSupport	Operational Business Support	BusinessSupport	PROD_BusinessSupport	
RISKSET_Risks	Risks	Risk	RISK_Simple_Editor	
RISKSET_R0_Risks	Risks	Risk	RISK_Simple_Editor	
SET_RoleTypes	Role Types	RoleTypeConfig	ROLETYPCONF_Editor	
SLNPRMD_Dependencies	Business Process De- pendencies	SolutionBusinessPro- cess		ObjectView:SLNPROC_Assign_ObjectView
SLNPROC_ServiceRequest	Business Service Requests	SolutionBusinessService	BusinessServiceProcess	ObjectView:BSVC_SLNPROC_ObjectView
SnapshotManager	Snapshot Manager	Snapshot	Snapshot	

Page View Name	Page View Caption	Class	Class Editor	Class Object View
SPL_ComponentsLifecycle	Component Lifecycle	Component	ObjectLifecycleEditor	
SPL_Diagrams	Platform Diagrams	StandardPlatformDia- gram	ObjectDiagram	GraphicView:SPL_StaticDiagram
SPL_Lifecycle	Lifecycle	StandardPlatform	ObjectLifecycleEditor	
SPL_Lifecycle	Lifecycle	ICT0bject	ObjectLifecycleEditor	
SPL_Lifecycle	Lifecycle	Component	ObjectLifecycleEditor	
SPL_Lifecycle	Lifecycle	PlatformCatalogElement	ObjectLifecycleEditor	
STK_Upgrades	Stack Upgrades	Stack		ObjectView:STK_UPG_ObjectView
TSI_ArchitectureOverlap_Re- port	Architecture Overlap Report	ProjectProposal		ObjectView:PRJP_ObjectView
USER_Assignments	User's Assignments	Assignment	ASMT_AssignmentRe- sponsible	

Page View Name	Page View Caption	Class	Class Editor	Class Object View
USER_RO_Profiles_View	Assigned User Profiles	ALFA_USERPROFILE		ObjectView:ADMIN_Profile_RO_Ob-jectView
VM_Goal_GIDCT	Indicator Definitions	GoalIndicatorTemplate	GoalOwnIndicatorTemplate	
VM_GoalDependencies_View	Goal Dependencies	GoalCauseEffectRela- tion	GoalCauseEffectRelation	
VM_KPITracking_View	Update Performance	OrgaUnit	VM_UpdatePerformance	
VM_KPITracking_View	Update Performance	CntxVMOrgaUnit	VM_UpdatePerformance	
VM_ORG_Subgoals	Sub-Goals	Goal		ObjectView:VM_ORG_GOAL_ObjectView
VM_OrgaGoalOverview_View	Goal Overview	GoalIndicator		GraphicView:VM_GoalIDCDetailRe- port_View
VM_SC_GoalOverview_View	Goal Overview	GoalIndicator		GraphicView:VM_GoalIDCDetailRe- port_View
VM_SC_GoalsByPerspectives	Perspectives and Goals	Perspective	Perspective	

Page View Name	Page View Caption	Page View Caption Class Class Editor		Class Object View
VM_SCT_PerspectiveTem- plates	Perspectives	PerspectiveTemplate	Perspective	
VM_STGY_Subgoals	SY_Subgoals Sub-Goals			ObjectView:VM_STGY_GOAL_ObjectView
VM_Strategies	Strategies	Policy		ObjectView:PLCY_ObjectView
VSTS_CapabilityEvaluation	Capability Aspect Evalua- tion	IndicatorType	ObjectEvaluation	

Chapter 9: Standard Views Accessible via Administrative User Profiles

Some standard views in Alfabet may only be accessed by user profiles that are explicitly defined to be administrative user profiles. For more information about specifying a user profile as an administrative user profile, see the chapter *Defining and Managing User Profiles* in the reference manual *User and Solution Administration*. Please note that business functions that are relevant for an administrative user profile must be explicitly added to the user profile. For an overview of all business functions, see the section <u>Business Functions and Their Sub-Functionalities</u>.

Page View Name	PageView Cap- tion	Description	Availability in Standard Functionalities	Availability in Standard Ex- plorer Root Nodes	Availability in Object Profiles
ADMIN_AdifJobs	ADIF Jobs Administration	Initiate a job based on an ADIF scheme and track the progress of the job.	ADMIN_AdifJobs (ADIF Jobs Administration)		
ADMIN_ArchiveManager	Archive Manager	Delete and archive Alfabet objects in order to remove unwanted objects from the Alfabet database.	ADMIN_ArchiveManager (Archive Manager)	ObjectSelectors ()	
ADMIN_AutomatedHelp- ContentManager	Automated Assistants	Re-enable assistants that have been disabled by users.	ADMIN_AutomatedHelp- ContentManager (Auto- mated Assistants Admin- istration)		
ADMIN_AutomatedTrans- lationReview	Automated Data Translation	Review the strings for data translation that have been retrieved by means of the automated translation capability.	ADMIN_AutomatedTransla- tionReview (Automated Data Translations)		

Page View Name	PageView Cap- tion	Description	Availability in Standard Functionalities	Availability in Standard Ex- plorer Root Nodes	Availability in Object Profiles
ADMIN_BroadcastMes- sages	Manage Broad- cast Messages	Define and activate broadcast messages for the user community.	ADMIN_BroadcastMes- sages (Broadcast Mes- sages)		
ADMIN_ContactsOverview	Contact Over- view	View existing contacts and define new contacts for Alfabet.	ADMIN_ContactsOverview (Contact Administration)		
ADMIN_DevOps_AppAu- thorize	MS Azure DevOps Authori- zation				
ADMIN_EventRetry	Reprocess Events	•			
ADMIN_MessageLogging	Email Message Log	View a log displaying the email notifications that have been sent.	ADMIN_MessageLogging (Email Message Log)		
ADMIN_PreProcessedIn- tentsReview	AlfaBot Interaction Analysis	Review the success of user entries for intents and amend the training phrases according to determined demands.	ADMIN_PreProcessedIn- tentsReview (AlfaBot Inter- action Analysis)		

Page View Name	PageView Cap- tion	Description	Availability in Standard Functionalities	Availability in Standard Ex- plorer Root Nodes	Availability in Object Profiles
ADMIN_ProfileBusiness- Modules	Business Mod- ules	Assign business modules to the selected user profile.			
ADMIN_ProfileExternReports	External Reports				
ADMIN_ProfileUsers_View	Users	Assign users to a user profile.			ADMIN_Profile_Ob- jectView
ADMIN_ProflieReports	Reports	Define access permissions for configured reports for the selected user profile.			ADMIN_Profile_Ob- jectView
ADMIN_ProflieSqlJobs	Query Jobs	•			
ADMIN_Publications	Publication Manager	Delete publications from the database.	ADMIN_Publications (Publication Manager)		
ADMIN_Reports	Reports Admin- istration	Administrate user access to customer configured reports.	ADMIN_Reports (Report Administration)		

Page View Name	PageView Cap- tion	Description	Availability in Standard Functionalities	Availability in Standard Ex- plorer Root Nodes	Availability in Object Profiles
ADMIN_RootProfiles_View	All User Profiles	View existing and create new user profiles.		ADMIN_Profi- leManager (User Profile Manager)	
ADMIN_UsersOverview	User Administration	View all defined users and define new users for Alfabet.	ADMIN_UsersOverview (User Administration)		
ADMINTRIAL_UsersOver- view	Overview	•	ADMINTRIAL_UsersOver- view (Trial User Administra- tion)		
APPG_AdminDesktop	Application Group Admin- istration Desk- top	Modify the assignment of objects that result from changes to the application group structure.	APPG_AdminDesktop (Application Group Administration)		
BMK_Administration	Bookmark Ad- ministration	Create bookmarks and structure them in folders.			
COMG_AdminDesktop	Component Group Admin- istration Desk- top	Modify the assignment of objects that result from changes to the component group structure.	COMG_AdminDesktop (Component Group Admin- istration)		

Page View Name	PageView Cap- tion	Description	Availability in Standard Functionalities	Availability in Standard Ex- plorer Root Nodes	Availability in Object Profiles
CONF_BusinessQuestion- sOptOut	Business Ques- tions Opt-Outs	Specify the user profiles and users that shall opt out of the business question.			
DOM_AdminDesktop	Domain Admin- istration Desk- top	Modify the assignment of objects that result from changes to the domain model hierarchy.	DOM_AdminDesktop (Do- main Administration)		
ICTOC_AdminDesktop	ICT Object Cate- gory Administra- tion Desktop	Modify the assignment of objects that result from changes to the ICT object category structure.	ICTOC_AdminDesktop (ICT Object Category Admin- istration)		
IDOC_FolderUsers	Authorized Us- ers	Specify which users have access permission to a specified document folder.			IDOC_FOLDER_Ob- jectView
IDOC_RootFolders	Root Document Folders	View and edit the default access permissions for the document folders at the top level of the document hierarchy.		IDOC_Explorer (Internal Docu- ment Selector)	
IDOC_UserGroupRights	Authorized User Groups	Specify access permissions for user groups to a specified document folder.			

Page View Name	PageView Cap- tion	Description	Availability in Standard Functionalities	Availability in Standard Ex- plorer Root Nodes	Availability in Object Profiles
LicenseManage- ment_GenerateLicense	License Genera- tion	Create license files based on a set of license parameters.	LicenseManagement_Cre- ateLicenseFile (Create Alfabet License File)		
ORG_AdminDesktop	Organization Ad- ministration Desktop	Modify the assignment of objects that result from changes to the organization hierarchy.	ORG_AdminDesktop (Or- ganization Administration)		
REP_Profiles	User Profiles	Make configured reports available to a selected user profile.			REP_ObjectView
REP_UserGroups	User Groups	Make configured reports available to a selected user group.			REP_ObjectView
REP_Users	Users	View the users that have added the report to their reports table, and add the report to the reports table of users that have access permissions to the report.			REP_ObjectView
USER_Assignments	User's Assign- ments	View, reassign, or close open assignments that have been sent to the current user.			USER_ObjectView

Page View Name	PageView Cap- tion	Description	Availability in Standard Functionalities	Availability in Standard Ex- plorer Root Nodes	Availability in Object Profiles
USER_Dashboards	User's Story- boards	View and reassign the storyboards that the current user owns.			USER_ObjectView
USER_Monitors	User's Monitors	View the monitors that the current user is the owner of.			USER_ObjectView
USER_SentAssignments	User's Sent Assignments	View or close open assignments that have been sent by the current user.			USER_ObjectView
USER_Workflows	User's Workflows	View and reassign the workflows that the current user is the owner of.			USER_ObjectView
USRG_Persons	Users	Add persons to the selected user group.			USRG_ObjectView
USRG_Reports	Reports	Define access permissions for configured reports for users in the selected user group.			USRG_ObjectView
USRG_Roots	Root User Groups	Define a user group at the top level of the hierarchy.		USRG_Explorer (User Groups)	

Page View Name	PageView Cap- tion	Description	Availability in Standard Functionalities	Availability in Standard Ex- plorer Root Nodes	Availability in Object Profiles
USRG_SubGroups	Subordinate User Groups	Define subordinate user groups for the selected user group.			USRG_ObjectView
WF_Admin_MainView	Workflow Ad- ministration	Administrate and track the progress of workflows and resolve existing conflicts in running workflows.	WF_Administration (Work-flow Administration)		

Chapter 10: Available Standard Reports for Base Object Classes in Configured Reports

Some standard Alfabet page views may be accessed via configured reports. The standard page views **Business Support Map Reports**, **Information Flow Diagrams**, and **Lifecycle Charts** may be included in configured reports defined for the object classes listed in the table below. The **Project Tracking Overview** Report may be included in configured reports for the object class Project. Please note that standard portfolio views may be accessed via configured reports defined for all object classes for which portfolios have been configured in the **Evaluations and Portfolios** functionality in the **Configuration** module.

For more information about configuring a report in which standard Alfabet reports are available, see the section *Configuring Reports* in the reference manual *Configuring Alfabet with Alfabet Expand*.

Object Class Name	Object Class Caption	Available Views
Application	Application	Business Support Map Report Lifecycle Information Flow Diagram
ApplicationGroup	Application Group	Business Support Map Report Business Support Map Report Information Flow Diagram
Bucket	Bucket	PRJ_TimeScheduleReport
BusinessData	Business Data	Information Flow Diagram
BusinessFunction	Business Function	Business Support Map Report

Object Class Name	Object Class Caption	Available Views
Business0bject	Business Object	Information Flow Diagram
BusinessProcess	Business Process	Business Support Map Report Information Flow Diagram
BusinessService	Business Service	Information Flow Diagram
BusinessSupport	Operational Business Support	Business Support Map Report Business Support Map Report
Component	Component	Lifecycle Information Flow Diagram
ComponentCatalogElement	Component Catalog Element	Lifecycle
Deployment	Deployment	Lifecycle
Device	Device	Lifecycle
Domain	Domain	Business Support Map Report

Object Class Name	Object Class Caption	Available Views
		Information Flow Diagram
ICT0bject	ICT Object	Business Support Map Report Lifecycle
InformationFlow	Information Flow	Information Flow Diagram
LocalComponent	Local Component	Information Flow Diagram
MarketProduct	Market Product	Business Support Map Report Lifecycle Information Flow Diagram
MarketProductGroup	Market Product Group	Information Flow Diagram
MasterPlatform	Master Platform	Lifecycle
OrganizationGroup	Organization Group	Business Support Map Report
OrgaUnit	Organization	Business Support Map Report

Object Class Name	Object Class Caption	Available Views
		Information Flow Diagram
SolutionApplication	Solution Application	Lifecycle
SolutionComponent	Solution Component	Lifecycle
SolutionInformationFlow	Solution Information Flow	Information Flow Diagram
SolutionLocalComponent	Solution Local Component	Lifecycle
Stack	Stack	Lifecycle
StandardPlatform	Standard Platform	Lifecycle
TacticalBusinessSupport	Tactical Business Support	Business Support Map Report Business Support Map Report
Technology	Technology	Lifecycle
VendorProduct	Vendor Product	Lifecycle

Chapter 11: Overview of Preconfigured Text Templates and Their Variables

The text templates define the email text, relevant references to objects and their object class properties, and hyperlinks to the relevant objects in the solution interface. You can make the following changes to any text template available in Alfabet Expand:

- The Subject field of the email can be specified via the Caption attribute of the text template.
- The text template can be either formatted as ASCII or HTML. Please note that the HTML must be XML-conform HTML, compliant with HTML 5, and use standard HTML tags.
- There are three different types of variables that can be included in a text template:
 - Predefined standard variables: These are variables that are predefined by Software AG and serve the purpose of referencing the relevant data in the Alfabet database. For example, the variable {Object:RefImage} typically allows the base object referenced by the text template to be included in the text template. You can add, remove, or move the entire variable via copy and paste. If the expression in the curly brackets {XX} is changed, the text template may fail to work correctly.
 - Object variables: A specified set of variables is available that allows information such as the object targeted by the notification or a user referenced by the object. The syntax of these references are {<ObjectClass>:<ObjectClassProperty>}, whereby the set of object classes that can be specified in <ObjectClass> are predefined. Any scalar property defined for the <ObjectClass> expression can be referenced in the <ObjectClassProperty>. For example, if an application is the base object referenced by the email, you would enter {Object:ID} to include the ID of an application or {Object:Description} to include the description of an application. You can add, remove, or move the entire variable via copy and paste.
 - Query variables: It is possible to specify an Alfabet query or SQL query to add more complex references to the text template that cannot be captured via scalar properties (for example, additional referenced information or a document link). If you plan to specify an Alfabet query or native SQL query to the text template, you must enter the variable {Query: <QueryName>} to the text template, whereby the <QueryName> expression is determined by the value of the Name attribute specified for the query text configuration object.
- The text displayed in the templates can be edited, as needed.
- Locale texts can be created for each text template in order to provide the email in the relevant secondary languages supported by your enterprise.

The **Text Templates** node is displayed in the **Presentations** tab. Expand the **Text Templates** node to see the template folders containing the preconfigured text templates . You may see local text templates subordinate to the text templates.

The following information is available:

- Text Templates for Activation of User Passwords
 - Protected Text Template: ActivationEmailNewPassword
 - Protected Text Template: ActivationEmailURLLink

- <u>Text Templates for Assignments</u>
 - Protected Text Template: AssignmentNew
 - Protected Text Template: AssignmentNoteCreated
 - Protected Text Template: AssignmentReassigned
 - Protected Text Template: AssignmentReminderNotification
 - Protected Text Template: AssignmentsReturned
 - Protected Text Template: AssignmentStatusChanged
- <u>Text Templates for Workflows</u>
 - Protected Text Template: WorkflowActivityNew
 - Protected Text Template: WorkflowChangeOwner
 - Protected Text Template: WorkflowFinished
 - Protected Text Template: WorkflowPaused
 - Protected Text Template: WorkflowReminder
 - Protected Text Template: WorkflowResumed
 - Protected Text Template: WorkflowStepDelegated
 - Protected Text Template: WorkflowStepEscalated
 - Protected Text Template: WorkflowStepRefused
- Text Templates for Discussions
 - Protected Text Template: DSC_ActivationStandard
 - Protected Text Template: DSC_ContributionNotification
- <u>Text Templates for Business Support Maps</u>
 - Protected Text Template: ITMapNoteCreated
- <u>Text Templates for Consistency Monitors</u>
 - Protected Text Template: ConsistencyMonitorDefault
 - Protected Text Template: ConsistencyMonitorMail
- Text Templates for Notification Monitors
 - Protected Text Template: NotificationMonitorDefault
- <u>Text Templates for Activity, Inactivity, and Date Monitors</u>
 - Protected Text Template: MonitorObjectChanged
 - Protected Text Template: MonitorObjectCountdownReview
 - Protected Text Template: MonitorObjectDateAlert
 - Protected Text Template: MonitorObjectNotChanged

- <u>Text Templates for the Feedback Bot</u>
 - Private Text Template: FeedbackBot_ContactForm
 - Private Text Template: FeedbackBot_SpecificFeedback
- <u>Text Templates for Organizational Changes</u>
 - Protected Text Template: ASMT_ORG_Application
 - Protected Text Template: ASMT_ORG_BusinessProcess
 - Protected Text Template: ASMT_ORG_Demand
 - Protected Text Template: ASMT_ORG_Goal
 - Protected Text Template: ASMT_ORG_ICTObject
 - Protected Text Template: ASMT_ORG_Map
 - Protected Text Template: ASMT_ORG_MarketProduct
 - Protected Text Template: ASMT_ORG_Organization
 - Protected Text Template: ASMT_ORG_Project
 - Protected Text Template: ASMT_ORG_Solution
 - Protected Text Template: ASMT_ORG_Strategy
 - Protected Text Template: ASMT_ORG_Strategic_TacticalBS
 - Protected Text Template: ASMT_ORG_VirtualOrganization
 - Protected Text Template: ASMT_ORG_Artifact
 - Protected Text Template: ASMT_ORG_Change
- Text Templates for Business Process Changes
 - Protected Text Template: ASMT_PROC_Application
 - Protected Text Template: ASMT_PROC_BusinessProcess
 - Protected Text Template: ASMT_PROC_Component
 - Protected Text Template: ASMT_PROC_Demand
 - Protected Text Template: ASMT_PROC_Map
 - Protected Text Template: ASMT_PROC_Organization
 - Protected Text Template: ASMT_PROC_Project
 - Protected Text Template: ASMT_PROC_Strategic_TacticalBS
 - Protected Text Template: ASMT_PROC_Artifact
 - Protected Text Template: ASMT_PROC_Change
 - Protected Text Template: TextTemp_ObjectChangeDefaultResponsible

Text Templates for Activation of User Passwords

The **AE** folder contains text templates for email notifications associated with the activation of a user password. For more information about specifying the message in the emails or configuring custom text templates to use in place of the standard text templates, see the section *Specifying Custom Text Templates for Password Generation* in the reference manual *Configuring Alfabet with Alfabet Expand* For an overview of the configuration required to generate user passwords, see the section *Defining, Clearing, and Resetting a User's Password* in the reference manual *User and Solution Administration*.

To access the text templates available for password activation, expand the **Text Templates** node in the **Presentations** tab. Expand the **AE** node to display the following text templates used in the user password generation capability.



The text in the email template as well as the permissible object variables may be edited. Predefined variables may not be edited but they may be moved to different location in the text. Please note the following regarding the definition of predefined variables and object variables in text templates:

- Predefined standard variables: These are variables that are predefined by Software AG and serve the purpose of referencing the relevant data in the Alfabet database. The expression {Artifact:Image}, for example, will display the properties defined in the Image Properties attribute of the relevant class settings of the object that the email is about. For example, if the image properties Name, Version are specified for the relevant class setting for the object class Application, the email would display the application's name and version number (for example, TradeNet 6.0.3)

 wherever{Artifact:Image} is located in the text. The expression in the curly brackets {XX} cannot be changed. You can move the entire predefined variable via copy and paste or remove it from the text template completely
- Object variables: These are configurable variables that allow relevant information to be added to the text template. The syntax of these references is {<ObjectClass>:<ObjectClassProperty>}, whereby the set of object classes that can be specified in <ObjectClass> are predefined. For object variables, the <ObjectClassProperty> part of the expression can be defined to display the values of scalar properties available for the object that the email is about. The expression {Artifact:<ObjectClassProperty>}, for example, will display only the object class properties that you specify for the relevant object class. For example, if you specify {Artifact: ID, Name, StartDate}, the email would display the application's ID, name, and start date (for example, APP-3243 Trade*Net 20/01/2013) wherever{Artifact:ID, Name, ObjectState} is located in the text. For the object variable {Person:<ObjectClassProperty>}, for example, you could specify {Person:FirstName} {Person:Name} to include the user's first and last name or {Person: Email} to include the email address defined for the user. You can move the entire predefined variable via copy and paste or remove it from the text template completely

The following protected text templates are available:

- Protected Text Template: ActivationEmailNewPassword
- Protected Text Template: ActivationEmailURLLink

Protected Text Template: ActivationEmailNewPassword

The ActivationEmailNewPassword text template is used when a new user password is generated for a user.



The expression in curly brackets {XX} cannot be changed in predefined variables. You can move the entire predefined variable via copy and paste or remove it from the text template completely.

The following predefined variables and configurable object variables may be used in this text template:

Predefined Variable	Purpose
{NewPassword}	Displays the user's new password.

Object Variable <objectclass>:<objectclassproperty></objectclassproperty></objectclass>	Purpose
{Person: <objectclassproperty>}</objectclassproperty>	References the user to whom the password is to be sent.

Protected Text Template: ActivationEmailURLLink

The ActivationEmailURLLink text template is used when a new user password is generated for a user. The email contains the link that the user must click to activate the email.



The expression in curly brackets {XX} cannot be changed in predefined variables. You can move the entire predefined variable via copy and paste or remove it from the text template completely.

The following predefined variables and configurable object variables may be used in this text template:

Predefined Variable	Purpose
{UserName}	Displays the user name of the user receiving the new password.
{Link}	Displays the link that the user must click to activate the new password.

Object Variable <objectclass>:<objectclassproperty></objectclassproperty></objectclass>	Purpose
{Person: <objectclassproperty>}</objectclassproperty>	References the user to whom the password is to be sent.

Text Templates for Assignments

Software AG provides several default text templates that are used for the email notifications sent in the context of the assignments capability. For an overview of the configuration required to implement the assignments capability, see the section *Configuring the Assignment Capability* in the reference manual *Configuring Alfabet with Alfabet Expand*.

To access the text templates available for assignments, expand the **Text Templates** node in the **Presentations** tab. Expand the **ASMT** node to display the following text templates used in the assignment capability.



The text in the email template as well as the permissible object variables may be edited. Predefined variables may not be edited but they may be moved to different location in the text. Please note the following regarding the definition of predefined variables and object variables in text templates:

- Predefined standard variables: These are variables that are predefined by Software AG and serve the purpose of referencing the relevant data in the Alfabet database. The expression {Artifact:Image}, for example, will display the properties defined in the Image Properties attribute of the relevant class settings of the object that the email is about. For example, if the image properties Name, Version are specified for the relevant class setting for the object class Application, the email would display the application's name and version number (for example, TradeNet 6.0.3) wherever{Artifact:Image} is located in the text. The expression in the curly brackets {XX} cannot be changed. You can move the entire predefined variable via copy and paste or remove it from the text template completely
- Object variables: These are configurable variables that allow relevant information to be added to the text template. The syntax of these references is {<ObjectClass>:<ObjectClassProperty>}, whereby the set of object classes that can be specified in <ObjectClass> are predefined. For object variables, the <ObjectClassProperty> part of the expression can be defined to display the values of scalar properties available for the object that the email is about. The expression {Artifact:<ObjectClassProperty>}, for example, will display only the object class properties that you specify for the relevant object class. For example, if you specify {Artifact:ID, Name, StartDate}, the email would display the application's ID, name, and start date (for example, APP-3243 Trade*Net 20/01/2013) wherever{Artifact:ID, Name, ObjectState} is located in the text. For the object variable {Person:<ObjectClassProperty>}, for example, you could specify {Person:FirstName} {Person:Name} to include the user's first and last name or {Person:Email} to include the email address defined for the user. You can move the

entire predefined variable via copy and paste or remove it from the text template completely

The following protected text templates are available:

- Protected Text Template: AssignmentNew
- Protected Text Template: AssignmentNoteCreated
- Protected Text Template: AssignmentReassigned
- Protected Text Template: AssignmentReminderNotification
- Protected Text Template: AssignmentsReturned
- Protected Text Template: AssignmentStatusChanged

Protected Text Template: AssignmentNew

The AssignmentNew text template is used when a new assignment is created in the *Creating and Managing Assignments for Objects* for an object.



The expression in curly brackets {XX} cannot be changed in predefined variables. You can move the entire predefined variable via copy and paste or remove it from the text template completely.

The following predefined variables and configurable object variables may be used in this text template:

Predefined Variable	Purpose
{Object:RefImage}	References the object that the assignment was created for. Displays a concatenation of the image properties specified in the class setting relevant for the object. These are defined via the Image Properties attribute in the class settings assigned to the user profile that the user will use to access Alfabet with.
{Object:Comments}	Displays the comments defined for the assignment.
{Link:ReceivedAs-signments}	Displays a URL to the assignee's Working With the Assignments Assigned to You.
{Link:HomeStart}	Displays a URL to the assignee's Working With the Assignments Assigned to You. (for backward compatibility)
{Link:Assignment}	Displays a URL to the object view of assignment
{Link:ObjectView}	Displays a URL to the object view of the object that the assignment is about.

Predefined Variable	Purpose
{Link:Object}	Displays a URL to the object view of the base object (for backward compatibility)

Object Variable <objectclass>:<objectclass- Property></objectclass- </objectclass>	Purpose
{Assignment: <objectclassproperty>}</objectclassproperty>	References the assignment.
{Object: <objectclassproperty>}</objectclassproperty>	References the object that the assignment was created for.
{Person: <objectclassproperty>}</objectclassproperty>	References the assignee of the assignment.
{Creator: <objectclassproperty>}</objectclassproperty>	References the person who triggered the creation of the assignment.

Protected Text Template: AssignmentNoteCreated

The AssignmentNoteCreated text template is used when a note associated with the assignment has been written in the notepad available in the **Assignments** page view for an object and the note author has determined that the originator and/or assignee should be informed about the note.



The expression in curly brackets {XX} cannot be changed in predefined variables. You can move the entire predefined variable via copy and paste or remove it from the text template completely.

The following predefined variables and configurable object variables may be used in this text template:

Predefined Variable	Purpose
{Object:Re-fImage}	References the object that the assignment was created for. Displays a concatenation of the image properties specified in the class setting relevant for the object. These are defined via the Image Properties attribute in the class settings assigned to the user profile that the user will use to access Alfabet with.
{Note:Text}	Displays the text defined in the notepad entry of the assignment

Predefined Variable	Purpose
{Link:As- signment}	Displays a URL to the object view of assignment
{Link:Ob- jectView}	Displays a URL to the object view of the object that the assignment is about.

Object Variable <objectclass>:<objectclass- Property></objectclass- </objectclass>	Purpose
{Assignment: <assignmentclassproperty>}</assignmentclassproperty>	References the assignment.
{Object: <objectclassproperty>}</objectclassproperty>	References the object that the assignment was created for.
{Person: <personclassproperty>}</personclassproperty>	References the assignee of the assignment.
{Creator: <personclassproperty>}</personclassproperty>	References the person who triggered the creation of the assignment.

Protected Text Template: AssignmentReassigned

The AssignmentReassigned text template is used when an assignment has been reassigned to another user and the originator and/or assignee should be informed about the reassignment.



The expression in curly brackets {XX} cannot be changed in predefined variables. You can move the entire predefined variable via copy and paste or remove it from the text template completely.

Predefined Variable	Purpose
{Object:RefImage}	References the object that the assignment was created for. Displays a concatenation of the image properties specified in the class setting relevant for the object. These are defined via the Image Properties attribute in the class settings assigned to the user profile that the user will use to access Alfabet with.

Predefined Variable	Purpose
{Object:Comments}	Displays the comments defined for assignment.
{Link:ReceivedAs- signments}	Displays a URL to the assignee's Working With the Assignments Assigned to You.
{Link:HomeStart}	Displays a URL to the assignee's Working With the Assignments Assigned to You. (for backward compatibility)
{Link:Assignment}	Displays a URL to the object view of assignment
{Link:ObjectView}	Displays a URL to the object view of the object that the assignment is about.
{Link:Object}	Displays a URL to the object view of the object that the assignment is about. (for backward compatibility)

Object Variable <objectclass>:<objectclass- Property></objectclass- </objectclass>	Purpose
{Assignment: <assignmentclassproperty>}</assignmentclassproperty>	References the assignment.
{Object: <objectclassproperty>}</objectclassproperty>	References the object that the assignment was created for.
{Person: <personclassproperty>}</personclassproperty>	References the assignee of the assignment.
{Creator: <personclassproperty>}</personclassproperty>	References the person who triggered the creation of the assignment.

Protected Text Template: AssignmentReminderNotification

The AssignmentReminderNotification text template is used when an assignment has been reassigned to another user and the originator and/or assignee should be informed about the reassignment.



The expression in curly brackets $\{XX\}$ cannot be changed in predefined variables. You can move the entire predefined variable via copy and paste or remove it from the text template completely.

The following predefined variables and configurable object variables may be used in this text template:

Predefined Variable	Purpose
{Assignment:Creator}	Displays the user that triggered the creation of the assignment.
{Assignment:Target- Date}	Displays the target date defined for assignment.
{Object:ObjectType}	Displays the object class of the object that the assignment is about.
{Link:Assignment}	Displays a URL to the object view of assignment
{Link:ObjectView}	Displays a URL to the object view of the object that the assignment is about.

Object Variable <objectclass>:<objectclass- Property></objectclass- </objectclass>	Purpose
{Assignment: <assignmentclassproperty>}</assignmentclassproperty>	References the assignment.
{Object: <objectclassproperty>}</objectclassproperty>	References the object that the assignment was created for.
{Person: <personclassproperty>}</personclassproperty>	References the assignee of the assignment.
{Creator: <personclassproperty>}</personclassproperty>	References the person who triggered the creation of the assignment.

Protected Text Template: AssignmentsReturned

The AssignmentsReturned text template is used a mandatory assignment is returned to its originator because the assignee has not completed the assignment by the designated target date.



The expression in curly brackets {XX} cannot be changed in predefined variables. You can move the entire predefined variable via copy and paste or remove it from the text template completely.

Predefined Varia- ble	Purpose
{Assign-ments:Returned}	Displays the assignments that have been returned to the originator. The results may include multiple lines. The syntax of the reference is: <assignmentname> returned from <personname>.</personname></assignmentname>
{Link:Receive-dAssignments}	Displays a URL to the assignee's Working With the Assignments Assigned to You.

Object Variable <objectclass>:<objectclassproperty></objectclassproperty></objectclass>	Purpose
{Person: <personclassproperty>}</personclassproperty>	References the receiver of the email notification

Protected Text Template: AssignmentStatusChanged

The AssignmentStatusChanged text template is used when an assignment's status is changed in the Working With the Assignments Assigned to You.



The expression in curly brackets {XX} cannot be changed in predefined variables. You can move the entire predefined variable via copy and paste or remove it from the text template completely.

Predefined Variable	Purpose
{Assignment:Old-Status}	Displays the previous status value of the assignment.
{Link:Assignment}	Displays a URL to the object view of assignment
{Link:ObjectView}	Displays a URL to the object view of the object that the assignment is about.

Object Variable <objectclass>:<objectclass- Property></objectclass- </objectclass>	Purpose
{Assignment: <assignmentclassproperty>}</assignmentclassproperty>	References the assignment
{Object: <objectclassproperty>}</objectclassproperty>	References the object that the assignment was created for
{Person: <personclassproperty>}</personclassproperty>	References the assignee of the assignment
{Creator: <personclassproperty>}</personclassproperty>	References the originator of the assignment

Text Templates for Workflows

Software AG provides several default text templates that are used for the email notifications sent in the context of the workflows capability. The **WF** folder contains all text templates for email notifications associated with workflow activities. A text template is available for each action involved in a workflow that requires notification to the relevant responsible users. For detailed information about configuring email notifications for workflows, see the section *Configuring Workflows*.

To access the text templates available for workflows, expand the **Text Templates** node in the **Presenta-**

tions tab. Expand the **WF** node to display the following text templates used in the workflow capability. The following text templates can be implemented as-is, modified, or copied as a basis for a new text template. The variables can be used in the subject line (Caption attribute) and body (Text attribute) of the workflow text templates.



Please note that in the context of email notifications, regardless of whether or not a locale text template is created, any translated captions of object classes, object class stereotypes, object class properties, etc. will be displayed in the email if the user triggering the email has the relevant language selected for the Alfabet interface.

The following information is available:

- Protected Text Template: WorkflowActivityNew
- Protected Text Template: WorkflowChangeOwner
- Protected Text Template: WorkflowFinished
- Protected Text Template: WorkflowPaused
- Protected Text Template: WorkflowReminder
- Protected Text Template: WorkflowResumed
- Protected Text Template: WorkflowStepDelegated
- Protected Text Template: WorkflowStepEscalated

Protected Text Template: WorkflowStepRefused

Protected Text Template: WorkflowActivityNew

The WorkflowActivityNew text template can be implemented when a new workflow step is entered.



The expression in curly brackets {XX} cannot be changed in predefined variables. You can move the entire predefined variable via copy and paste or remove it from the text template completely.

Predefined Variable	Purpose
Link:CurrentStep	Displays a URL to the object view of the workflow step from which the notification has been triggered. The class setting for the relevant user profile will determine whether the object view for the object class or object class stereotype will open when the link is clicked.
Link:Workflow	Displays a URL to the object view of the associated workflow. The class setting for the relevant user profile will determine whether the object view for the object class or object class stereotype will open when the link is clicked.
Link:Work- flowActivities	Displays a URL to the relevant My Workflow Activities functionalities (WF_UserWorkflowActivities, WF_UserWorkflowActivitiesExt, and WF_UserWorkflowActivitiesCommon) of the associated workflow step.
Link:WorkflowEx- plorer	Displays a URL to the Workflow Activities Explorer functionality (WFS_Explorer) of the email recipient.
Link:ObjectView	Displays a URL to the object view of the relevant workflow or workflow step for which the notification is created. The target of the variable Link:ObjectView will open either the workflow or the workflow step object profile, depending on the context. The class setting for the relevant user profile will determine whether the object view for the object class or object class stereotype will open when the link is clicked. Please note that the variables Link:CurrentStep and Link:Workflow allow you to explicitly target the object view of either the workflow step or the workflow.
Link:Workflow- BaseObject	Displays a URL to open the object view of the base object of a workflow. The class setting for the relevant user profile will determine whether the object view for the object class or object class stereotype will open when the link is clicked.

Predefined Variable	Purpose
Link:Workflow- SourceObject	Displays a URL to open the object view of the source object of a workflow. The class setting for the relevant user profile will determine whether the object view for the object class or object class stereotype will open when the link is clicked.
Link:StepBaseOb- ject	Displays a URL to open the object view of the base object used in the current step of the workflow. The class setting for the relevant user profile will determine whether the object view for the object class or object class stereotype will open when the link is clicked.
Query: <queryname></queryname>	Enter the name of the query defined for the text template in the <queryname> placeholder. The link will open the results of the referenced query that will be executed in the context of the email.</queryname>
Object:RefImage	Displays the base object that the workflow is about. Please note that the data displayed for the variable <code>Object:RefImage</code> will depend on the class setting of the relevant object's class. The <code>Image Properties</code> attribute defined for the class setting of the relevant class specifies the data displayed for the <code>Object:RefImage variable</code> .
Object:ClassName	Displays the name of the object class of the object that the workflow is about.
Object:ClassCap- tion	Displays the caption of the object class of the object that the workflow is about.
Object:Stereo- typeName	Displays the name of the object class stereotype of the object that the workflow is about.
Object:Stereo- typeCaption	Displays the caption of the object class stereotype of the object that the workflow is about.

Object Variable <objectclass>:<objectclassproperty></objectclassproperty></objectclass>	Purpose
{Workflow: <workflowclassproperty>}</workflowclassproperty>	References the workflow for which the notification is being trig- gered.
{WorkflowStep: <workflow- StepClassProperty>}</workflow- 	References the workflow for which the notification is being triggered.

Object Variable <objectclass>:<objectclassproperty></objectclassproperty></objectclass>	Purpose
{Object: <objectclassproperty>}</objectclassproperty>	References the object that the workflow is about.
{Person: <personclassproperty>}</personclassproperty>	References the user to whom notification about the workflow or workflow step is to be sent.
{Sender: <personclassproperty>}</personclassproperty>	References the user who is performing the action that is triggering the notification about the workflow or workflow step.

Protected Text Template: WorkflowChangeOwner

The WorkflowChangeOwner text template is used when the owner of the workflow has been changed.



The expression in curly brackets {XX} cannot be changed in predefined variables. You can move the entire predefined variable via copy and paste or remove it from the text template completely.

Predefined Variable	Purpose
Link:CurrentStep	Displays a URL to the object view of the workflow step from which the notification has been triggered. The class setting for the relevant user profile will determine whether the object view for the object class or object class stereotype will open when the link is clicked.
Link:Workflow	Displays a URL to the object view of the associated workflow. The class setting for the relevant user profile will determine whether the object view for the object class or object class stereotype will open when the link is clicked.
Link:Work- flowActivities	Displays a URL to the relevant My Workflow Activities functionalities (WF_UserWorkflowActivities, WF_UserWorkflowActivitiesExt, and WF_UserWorkflowActivitiesCommon) of the associated workflow step.
Link:WorkflowEx- plorer	Displays a URL to the Workflow Activities Explorer functionality (WFS_Explorer) of the email recipient.
Link:ObjectView	Displays a URL to the object view of the relevant workflow or workflow step for which the notification is created. The target of the variable Link:ObjectView will open either the workflow or the workflow step object profile, depending on the context. The class setting for the relevant user profile will determine

Predefined Variable	Purpose
	whether the object view for the object class or object class stereotype will open when the link is clicked.
	Please note that the variables Link: CurrentStep and Link: Workflow allow you to explicitly target the object view of either the workflow step or the workflow.
Link:Workflow- BaseObject	Displays a URL to open the object view of the base object of a workflow. The class setting for the relevant user profile will determine whether the object view for the object class or object class stereotype will open when the link is clicked.
Link:Workflow- SourceObject	Displays a URL to open the object view of the source object of a workflow. The class setting for the relevant user profile will determine whether the object view for the object class or object class stereotype will open when the link is clicked.
Link:StepBaseOb- ject	Displays a URL to open the object view of the base object used in the current step of the workflow. The class setting for the relevant user profile will determine whether the object view for the object class or object class stereotype will open when the link is clicked.
Query: <queryname></queryname>	Enter the name of the query defined for the text template in the <queryname> placeholder. The link will open the results of the referenced query that will be executed in the context of the email.</queryname>
Object:RefImage	Displays the base object that the workflow is about. Please note that the data displayed for the variable <code>Object:RefImage</code> will depend on the class setting of the relevant object's class. The Image Properties attribute defined for the class setting of the relevant class specifies the data displayed for the <code>Object:RefImage</code> variable.
Object:ClassName	Displays the name of the object class of the object that the workflow is about.
Object:ClassCap- tion	Displays the caption of the object class of the object that the workflow is about.
Object:Stereo- typeName	Displays the name of the object class stereotype of the object that the workflow is about.
Object:Stereo- typeCaption	Displays the caption of the object class stereotype of the object that the workflow is about.

Predefined Variable	Purpose
Message:Text	Displays the message text that has been entered by the user if a comment is required for a workflow step or for system messages. Please note that this variable is not meaningful for a workflow step action On Enter Step.
LastMessage:Text	Displays the message text from the most previous workflow event that has been entered by a user. Please note that this variable is not meaningful for a workflow step action On Exit Step.

Object Variable <objectclass>:<objectclassproperty></objectclassproperty></objectclass>	Purpose
{Workflow: <workflowclassproperty>}</workflowclassproperty>	References the workflow for which the notification is being triggered.
{WorkflowStep: <workflow- StepClassProperty>}</workflow- 	References the workflow for which the notification is being triggered.
{Object: <objectclassproperty>}</objectclassproperty>	References the object that the workflow is about.
{Person: <personclassproperty>}</personclassproperty>	References the user to whom notification about the workflow or workflow step is to be sent.
{Sender: <personclassproperty>}</personclassproperty>	References the user who is performing the action that is triggering the notification about the workflow or workflow step.

Protected Text Template: WorkflowFinished

This text template can be implemented when a workflow is completed.



The expression in curly brackets $\{XX\}$ cannot be changed in predefined variables. You can move the entire predefined variable via copy and paste or remove it from the text template completely.

Predefined Variable	Purpose
Link:Workflow	Displays a URL to the object view of the associated workflow. The class setting for the relevant user profile will determine whether the object view for the object class or object class stereotype will open when the link is clicked.
Link:Work- flowActivities	Displays a URL to the relevant My Workflow Activities functionalities (WF_UserWorkflowActivities, WF_UserWorkflowActivitiesExt, and WF_UserWorkflowActivitiesCommon) of the associated workflow step.
Link:WorkflowEx- plorer	Displays a URL to the Workflow Activities Explorer functionality (WFS_Explorer) of the email recipient.
Link:Workflow- BaseObject	Displays a URL to open the object view of the base object of a workflow. The class setting for the relevant user profile will determine whether the object view for the object class or object class stereotype will open when the link is clicked.
Link:Workflow- SourceObject	Displays a URL to open the object view of the source object of a workflow. The class setting for the relevant user profile will determine whether the object view for the object class or object class stereotype will open when the link is clicked.
Link:StepBaseOb- ject	Displays a URL to open the object view of the base object used in the current step of the workflow. The class setting for the relevant user profile will determine whether the object view for the object class or object class stereotype will open when the link is clicked.
Query: <queryname></queryname>	Enter the name of the query defined for the text template in the <queryname> placeholder. The link will open the results of the referenced query that will be executed in the context of the email.</queryname>
Object:RefImage	Displays the base object that the workflow is about. Please note that the data displayed for the variable <code>Object:RefImage</code> will depend on the class setting of the relevant object's class. The <code>Image Properties</code> attribute defined for the class setting of the relevant class specifies the data displayed for the <code>Object:RefImage variable</code> .
Object:ClassName	Displays the name of the object class of the object that the workflow is about.
Object:ClassCap- tion	Displays the caption of the object class of the object that the workflow is about.

Predefined Variable	Purpose
Object:Stereo- typeName	Displays the name of the object class stereotype of the object that the workflow is about.
Object:Stereo- typeCaption	Displays the caption of the object class stereotype of the object that the workflow is about.

Object Variable <objectclass>:<objectclassproperty></objectclassproperty></objectclass>	Purpose
{Workflow: <workflowclassproperty>}</workflowclassproperty>	References the workflow for which the notification is being triggered.
{Person: <personclassproperty>}</personclassproperty>	References the user to whom notification about the workflow or workflow step is to be sent.
{Sender: <personclassproperty>}</personclassproperty>	References the user who is performing the action that is triggering the notification about the workflow or workflow step.

Protected Text Template: WorkflowPaused

The WorkflowPaused text template can be implemented when a workflow has been paused.



The expression in curly brackets {XX} cannot be changed in predefined variables. You can move the entire predefined variable via copy and paste or remove it from the text template completely.

Predefined Variable	Purpose
Link:Workflow	Displays a URL to the object view of the associated workflow. The class setting for the relevant user profile will determine whether the object view for the object class or object class stereotype will open when the link is clicked.
Link:Work- flowActivities	Displays a URL to the relevant My Workflow Activities functionalities (WF_UserWorkflowActivities, WF_UserWorkflowActivitiesExt, and WF_UserWorkflowActivitiesCommon) of the associated workflow step.

Predefined Variable	Purpose
Link:WorkflowEx- plorer	Displays a URL to the Workflow Activities Explorer functionality (WFS_Explorer) of the email recipient.
Link:Workflow- BaseObject	Displays a URL to open the object view of the base object of a workflow. The class setting for the relevant user profile will determine whether the object view for the object class or object class stereotype will open when the link is clicked.
Link:Workflow- SourceObject	Displays a URL to open the object view of the source object of a workflow. The class setting for the relevant user profile will determine whether the object view for the object class or object class stereotype will open when the link is clicked.
Link:StepBaseOb- ject	Displays a URL to open the object view of the base object used in the current step of the workflow. The class setting for the relevant user profile will determine whether the object view for the object class or object class stereotype will open when the link is clicked.
Query: <queryname></queryname>	Enter the name of the query defined for the text template in the <queryname> placeholder. The link will open the results of the referenced query that will be executed in the context of the email.</queryname>
Object:RefImage	Displays the base object that the workflow is about. Please note that the data displayed for the variable <code>Object:RefImage</code> will depend on the class setting of the relevant object's class. The Image Properties attribute defined for the class setting of the relevant class specifies the data displayed for the <code>Object:RefImage</code> variable.
Object:ClassName	Displays the name of the object class of the object that the workflow is about.
Object:ClassCap- tion	Displays the caption of the object class of the object that the workflow is about.
Object:Stereo- typeName	Displays the name of the object class stereotype of the object that the workflow is about.
Object:Stereo- typeCaption	Displays the caption of the object class stereotype of the object that the workflow is about.

Object Variable <objectclass>:<objectclassproperty></objectclassproperty></objectclass>	Purpose
{Workflow: <workflowclassproperty>}</workflowclassproperty>	References the workflow for which the notification is being triggered.
{Person: <personclassproperty>}</personclassproperty>	References the user to whom notification about the workflow or workflow step is to be sent.
{Sender: <personclassproperty>}</personclassproperty>	References the user who is performing the action that is triggering the notification about the workflow or workflow step.

Protected Text Template: WorkflowReminder

The **WorkflowReminder** text templates can be implemented when a workflow's deadline has fallen into the specified period configured via the **Performance Duration** attribute.



The expression in curly brackets {XX} cannot be changed in predefined variables. You can move the entire predefined variable via copy and paste or remove it from the text template completely.

Predefined Variable	Purpose
Link:CurrentStep	Displays a URL to the object view of the workflow step from which the notification has been triggered. The class setting for the relevant user profile will determine whether the object view for the object class or object class stereotype will open when the link is clicked.
Link:Workflow	Displays a URL to the object view of the associated workflow. The class setting for the relevant user profile will determine whether the object view for the object class or object class stereotype will open when the link is clicked.
Link:Work- flowActivities	Displays a URL to the relevant My Workflow Activities functionalities (WF_UserWorkflowActivities, WF_UserWorkflowActivitiesExt, and WF_UserWorkflowActivitiesCommon) of the associated workflow step.
Link:WorkflowEx- plorer	Displays a URL to the Workflow Activities Explorer functionality (WFS_Explorer) of the email recipient.
Link:ObjectView	Displays a URL to the object view of the relevant workflow or workflow step for which the notification is created. The target of the variable Link:ObjectView

Predefined Variable	Purpose
	will open either the workflow or the workflow step object profile, depending on the context. The class setting for the relevant user profile will determine whether the object view for the object class or object class stereotype will open when the link is clicked.
	Please note that the variables Link: CurrentStep and Link: Workflow allow you to explicitly target the object view of either the workflow step or the workflow.
Link:Workflow- BaseObject	Displays a URL to open the object view of the base object of a workflow. The class setting for the relevant user profile will determine whether the object view for the object class or object class stereotype will open when the link is clicked.
Link:Workflow- SourceObject	Displays a URL to open the object view of the source object of a workflow. The class setting for the relevant user profile will determine whether the object view for the object class or object class stereotype will open when the link is clicked.
Link:StepBaseOb- ject	Displays a URL to open the object view of the base object used in the current step of the workflow. The class setting for the relevant user profile will determine whether the object view for the object class or object class stereotype will open when the link is clicked.
Query: <queryname></queryname>	Enter the name of the query defined for the text template in the <queryname> placeholder. The link will open the results of the referenced query that will be executed in the context of the email.</queryname>
Object:RefImage	Displays the base object that the workflow is about. Please note that the data displayed for the variable <code>Object:RefImage</code> will depend on the class setting of the relevant object's class. The <code>Image Properties</code> attribute defined for the class setting of the relevant class specifies the data displayed for the <code>Object:RefImage variable</code> .
Object:ClassName	Displays the name of the object class of the object that the workflow is about.
Object:ClassCap- tion	Displays the caption of the object class of the object that the workflow is about.
Object:Stereo- typeName	Displays the name of the object class stereotype of the object that the workflow is about.
Object:Stereo- typeCaption	Displays the caption of the object class stereotype of the object that the workflow is about.

Object Variable <objectclass>:<objectclassproperty></objectclassproperty></objectclass>	Purpose
{Workflow: <workflowclassproperty>}</workflowclassproperty>	References the workflow for which the notification is being triggered.
{WorkflowStep: <workflow- StepClassProperty>}</workflow- 	References the workflow for which the notification is being triggered.
{Object: <objectclassproperty>}</objectclassproperty>	References the object that the workflow is about.
{Person: <personclassproperty>}</personclassproperty>	References the user to whom notification about the workflow or workflow step is to be sent.
{Sender: <personclassproperty>}</personclassproperty>	References the user who is performing the action that is triggering the notification about the workflow or workflow step.

Protected Text Template: WorkflowResumed

The **WorkflowResumed** text template can be implemented when a workflow has resumed after it has been paused.



The expression in curly brackets {XX} cannot be changed in predefined variables. You can move the entire predefined variable via copy and paste or remove it from the text template completely.

Predefined Variable	Purpose
Link:Workflow	Displays a URL to the object view of the associated workflow. The class setting for the relevant user profile will determine whether the object view for the object class or object class stereotype will open when the link is clicked.
Link:Work- flowActivities	Displays a URL to the relevant My Workflow Activities functionalities (WF_UserWorkflowActivities, WF_UserWorkflowActivitiesExt, and WF_UserWorkflowActivitiesCommon) of the associated workflow step.
Link:WorkflowEx- plorer	Displays a URL to the Workflow Activities Explorer functionality (WFS_Explorer) of the email recipient.

Predefined Variable	Purpose
Link:Workflow- BaseObject	Displays a URL to open the object view of the base object of a workflow. The class setting for the relevant user profile will determine whether the object view for the object class or object class stereotype will open when the link is clicked.
Link:Workflow- SourceObject	Displays a URL to open the object view of the source object of a workflow. The class setting for the relevant user profile will determine whether the object view for the object class or object class stereotype will open when the link is clicked.
Link:StepBaseOb- ject	Displays a URL to open the object view of the base object used in the current step of the workflow. The class setting for the relevant user profile will determine whether the object view for the object class or object class stereotype will open when the link is clicked.
Query: <queryname></queryname>	Enter the name of the query defined for the text template in the <queryname> placeholder. The link will open the results of the referenced query that will be executed in the context of the email.</queryname>
Object:RefImage	Displays the base object that the workflow is about. Please note that the data displayed for the variable <code>Object:RefImage</code> will depend on the class setting of the relevant object's class. The <code>Image Properties</code> attribute defined for the class setting of the relevant class specifies the data displayed for the <code>Object:RefImage variable</code> .
Object:ClassName	Displays the name of the object class of the object that the workflow is about.
Object:ClassCap- tion	Displays the caption of the object class of the object that the workflow is about.
Object:Stereo- typeName	Displays the name of the object class stereotype of the object that the workflow is about.
Object:Stereo- typeCaption	Displays the caption of the object class stereotype of the object that the workflow is about.

Object Variable <objectclass>:<objectclassproperty></objectclassproperty></objectclass>	Purpose
{Workflow: <workflowclassproperty>}</workflowclassproperty>	References the workflow for which the notification is being triggered.
{Person: <personclassproperty>}</personclassproperty>	References the user to whom notification about the workflow or workflow step is to be sent.
{Sender: <personclassproperty>}</personclassproperty>	References the user who is performing the action that is triggering the notification about the workflow or workflow step.

Protected Text Template: WorkflowStepDelegated

The **WorkflowStepDelegated** text template can be implemented when a workflow step is delegated to another user.



The expression in curly brackets {XX} cannot be changed in predefined variables. You can move the entire predefined variable via copy and paste or remove it from the text template completely.

Predefined Variable	Purpose
Link:CurrentStep	Displays a URL to the object view of the workflow step from which the notification has been triggered. The class setting for the relevant user profile will determine whether the object view for the object class or object class stereotype will open when the link is clicked.
Link:Workflow	Displays a URL to the object view of the associated workflow. The class setting for the relevant user profile will determine whether the object view for the object class or object class stereotype will open when the link is clicked.
Link:Work- flowActivities	Displays a URL to the relevant My Workflow Activities functionalities (WF_UserWorkflowActivities, WF_UserWorkflowActivitiesExt, and WF_UserWorkflowActivitiesCommon) of the associated workflow step.
Link:WorkflowEx- plorer	Displays a URL to the Workflow Activities Explorer functionality (WFS_Explorer) of the email recipient.
Link:ObjectView	Displays a URL to the object view of the relevant workflow or workflow step for which the notification is created. The target of the variable Link:ObjectView

Predefined Variable	Purpose
	will open either the workflow or the workflow step object profile, depending on the context. The class setting for the relevant user profile will determine whether the object view for the object class or object class stereotype will open when the link is clicked.
	Please note that the variables Link: CurrentStep and Link: Workflow allow you to explicitly target the object view of either the workflow step or the workflow.
Link:Workflow- BaseObject	Displays a URL to open the object view of the base object of a workflow. The class setting for the relevant user profile will determine whether the object view for the object class or object class stereotype will open when the link is clicked.
Link:Workflow- SourceObject	Displays a URL to open the object view of the source object of a workflow. The class setting for the relevant user profile will determine whether the object view for the object class or object class stereotype will open when the link is clicked.
Link:StepBaseOb- ject	Displays a URL to open the object view of the base object used in the current step of the workflow. The class setting for the relevant user profile will determine whether the object view for the object class or object class stereotype will open when the link is clicked.
Query: <queryname></queryname>	Enter the name of the query defined for the text template in the <queryname> placeholder. The link will open the results of the referenced query that will be executed in the context of the email.</queryname>
Object:RefImage	Displays the base object that the workflow is about. Please note that the data displayed for the variable <code>Object:RefImage</code> will depend on the class setting of the relevant object's class. The <code>Image Properties</code> attribute defined for the class setting of the relevant class specifies the data displayed for the <code>Object:RefImage variable</code> .
Object:ClassName	Displays the name of the object class of the object that the workflow is about.
Object:ClassCap- tion	Displays the caption of the object class of the object that the workflow is about.
Object:Stereo- typeName	Displays the name of the object class stereotype of the object that the workflow is about.
Object:Stereo- typeCaption	Displays the caption of the object class stereotype of the object that the workflow is about.

Predefined Variable	Purpose
Message:Text	Displays the message text that has been entered by the user if a comment is required for a workflow step or for system messages. Please note that this variable is not meaningful for a workflow step action On Enter Step.
LastMessage:Text	Displays the message text from the most previous workflow event that has been entered by a user. Please note that this variable is not meaningful for a workflow step action On Exit Step.

Object Variable <objectclass>:<objectclassproperty></objectclassproperty></objectclass>	Purpose
{Workflow: <workflowclassproperty>}</workflowclassproperty>	References the workflow for which the notification is being triggered.
{WorkflowStep: <workflow- StepClassProperty>}</workflow- 	References the workflow for which the notification is being triggered.
{Object: <objectclassproperty>}</objectclassproperty>	References the object that the workflow is about.
{Person: <personclassproperty>}</personclassproperty>	References the user to whom notification about the workflow or workflow step is to be sent.
{Sender: <personclassproperty>}</personclassproperty>	References the user who is performing the action that is triggering the notification about the workflow or workflow step.

Protected Text Template: WorkflowStepEscalated

The **WorkflowStepEscalated** text template can be implemented when the workflow has advanced to an Escalation step or when an error has occurred (for example, if no responsible users have been found) and the status of the workflow has therefore escalated.



The expression in curly brackets $\{XX\}$ cannot be changed in predefined variables. You can move the entire predefined variable via copy and paste or remove it from the text template completely.

Predefined Variable	Purpose
Link:CurrentStep	Displays a URL to the object view of the workflow step from which the notification has been triggered. The class setting for the relevant user profile will determine whether the object view for the object class or object class stereotype will open when the link is clicked.
Link:Workflow	Displays a URL to the object view of the associated workflow. The class setting for the relevant user profile will determine whether the object view for the object class or object class stereotype will open when the link is clicked.
Link:Work- flowActivities	Displays a URL to the relevant My Workflow Activities functionalities (WF_UserWorkflowActivities, WF_UserWorkflowActivitiesExt, and WF_UserWorkflowActivitiesCommon) of the associated workflow step.
Link:WorkflowEx- plorer	Displays a URL to the Workflow Activities Explorer functionality (WFS_Explorer) of the email recipient.
Link:ObjectView	Displays a URL to the object view of the relevant workflow or workflow step for which the notification is created. The target of the variable Link:ObjectView will open either the workflow or the workflow step object profile, depending on the context. The class setting for the relevant user profile will determine whether the object view for the object class or object class stereotype will open when the link is clicked. Please note that the variables Link:CurrentStep and Link:Workflow allow you to explicitly target the object view of either the workflow step or the workflow.
Link:Workflow- BaseObject	Displays a URL to open the object view of the base object of a workflow. The class setting for the relevant user profile will determine whether the object view for the object class or object class stereotype will open when the link is clicked.
Link:Workflow- SourceObject	Displays a URL to open the object view of the source object of a workflow. The class setting for the relevant user profile will determine whether the object view for the object class or object class stereotype will open when the link is clicked.
Link:StepBaseOb- ject	Displays a URL to open the object view of the base object used in the current step of the workflow. The class setting for the relevant user profile will determine whether the object view for the object class or object class stereotype will open when the link is clicked.
Query: <queryname></queryname>	Enter the name of the query defined for the text template in the <queryname> placeholder. The link will open the results of the referenced query that will be executed in the context of the email.</queryname>

Predefined Variable	Purpose
Object:RefImage	Displays the base object that the workflow is about. Please note that the data displayed for the variable <code>Object:RefImage</code> will depend on the class setting of the relevant object's class. The <code>Image Properties</code> attribute defined for the class setting of the relevant class specifies the data displayed for the <code>Object:RefImage variable</code> .
Object:ClassName	Displays the name of the object class of the object that the workflow is about.
Object:ClassCap- tion	Displays the caption of the object class of the object that the workflow is about.
Object:Stereo- typeName	Displays the name of the object class stereotype of the object that the workflow is about.
Object:Stereo- typeCaption	Displays the caption of the object class stereotype of the object that the workflow is about.
Message:Text	Displays the message text that has been entered by the user if a comment is required for a workflow step or for system messages. Please note that this variable is not meaningful for a workflow step action On Enter Step.
LastMessage:Text	Displays the message text from the most previous workflow event that has been entered by a user. Please note that this variable is not meaningful for a workflow step action On Exit Step.

Object Variable <objectclass>:<objectclassproperty></objectclassproperty></objectclass>	Purpose
{Workflow: <workflowclassproperty>}</workflowclassproperty>	References the workflow for which the notification is being triggered.
{WorkflowStep: <workflow- StepClassProperty>}</workflow- 	References the workflow for which the notification is being triggered.
{Object: <objectclassproperty>}</objectclassproperty>	References the object that the workflow is about.
{Person: <personclassproperty>}</personclassproperty>	References the user to whom notification about the workflow or workflow step is to be sent.

Object Variable <objectclass>:<objectclassproperty></objectclassproperty></objectclass>	Purpose
{Sender: <personclassproperty>}</personclassproperty>	References the user who is performing the action that is triggering the notification about the workflow or workflow step.

Protected Text Template: WorkflowStepRefused

This text template can be implemented when a new workflow step is entered because the previous workflow step was refused.



The expression in curly brackets {XX} cannot be changed in predefined variables. You can move the entire predefined variable via copy and paste or remove it from the text template completely.

Predefined Variable	Purpose
Link:CurrentStep	Displays a URL to the object view of the workflow step from which the notification has been triggered. The class setting for the relevant user profile will determine whether the object view for the object class or object class stereotype will open when the link is clicked.
Link:Workflow	Displays a URL to the object view of the associated workflow. The class setting for the relevant user profile will determine whether the object view for the object class or object class stereotype will open when the link is clicked.
Link:Work- flowActivities	Displays a URL to the relevant My Workflow Activities functionalities (WF_UserWorkflowActivities, WF_UserWorkflowActivitiesExt, and WF_UserWorkflowActivitiesCommon) of the associated workflow step.
Link:WorkflowEx- plorer	Displays a URL to the Workflow Activities Explorer functionality (WFS_Explorer) of the email recipient.
Link:ObjectView	Displays a URL to the object view of the relevant workflow or workflow step for which the notification is created. The target of the variable Link:ObjectView will open either the workflow or the workflow step object profile, depending on the context. The class setting for the relevant user profile will determine whether the object view for the object class or object class stereotype will open when the link is clicked. Please note that the variables Link:CurrentStep and Link:Workflow allow you to explicitly target the object view of either the workflow step or the workflow.

Predefined Variable	Purpose
Link:Workflow- BaseObject	Displays a URL to open the object view of the base object of a workflow. The class setting for the relevant user profile will determine whether the object view for the object class or object class stereotype will open when the link is clicked.
Link:Workflow- SourceObject	Displays a URL to open the object view of the source object of a workflow. The class setting for the relevant user profile will determine whether the object view for the object class or object class stereotype will open when the link is clicked.
Link:StepBaseOb- ject	Displays a URL to open the object view of the base object used in the current step of the workflow. The class setting for the relevant user profile will determine whether the object view for the object class or object class stereotype will open when the link is clicked.
Query: <queryname></queryname>	Enter the name of the query defined for the text template in the <queryname> placeholder. The link will open the results of the referenced query that will be executed in the context of the email.</queryname>
Object:RefImage	Displays the base object that the workflow is about. Please note that the data displayed for the variable <code>Object:RefImage</code> will depend on the class setting of the relevant object's class. The Image Properties attribute defined for the class setting of the relevant class specifies the data displayed for the <code>Object:RefImage variable</code> .
Object:ClassName	Displays the name of the object class of the object that the workflow is about.
Object:ClassCap- tion	Displays the caption of the object class of the object that the workflow is about.
Object:Stereo- typeName	Displays the name of the object class stereotype of the object that the workflow is about.
Object:Stereo- typeCaption	Displays the caption of the object class stereotype of the object that the workflow is about.
Message:Text	Displays the message text that has been entered by the user if a comment is required for a workflow step or for system messages. Please note that this variable is not meaningful for a workflow step action On Enter Step.

Predefined Variable	Purpose
LastMessage:Text	Displays the message text from the most previous workflow event that has been entered by a user. Please note that this variable is not meaningful for a workflow step action On Exit Step.

Object Variable <objectclass>:<objectclassproperty></objectclassproperty></objectclass>	Purpose
{Workflow: <workflowclassproperty>}</workflowclassproperty>	References the workflow for which the notification is being triggered.
{WorkflowStep: <workflow- StepClassProperty>}</workflow- 	References the workflow for which the notification is being triggered.
{Object: <objectclassproperty>}</objectclassproperty>	References the object that the workflow is about.
{Person: <personclassproperty>}</personclassproperty>	References the user to whom notification about the workflow or workflow step is to be sent.
{Sender: <personclassproperty>}</personclassproperty>	References the user who is performing the action that is triggering the notification about the workflow or workflow step.

Text Templates for Discussions

The **DSC** and **DSC_ActivationStandard** folders contains text templates for email notifications associated with the *Managing and Contributing to the Discussion*. Email notifications may be sent when a discussion is initiated about an object or a contribution is made to the discussion by a member of a discussion group. For more information about the configuration of the discussion functionality, see the section *Defining Discussion Groups for Collaborative Discussions* in the reference manual *User and Solution Administration*.

In the **Presentations** tab, expand the **Text Templates** node. Expand the DSC node to display the following text templates used in the discussion capability.



The text in the email template as well as the permissible object variables may be edited. Predefined variables may not be edited but they may be moved to different location in the text. Please note the following regarding the definition of predefined variables and object variables in text templates:

Predefined standard variables: These are variables that are predefined by Software AG
and serve the purpose of referencing the relevant data in the Alfabet database. The

expression {Artifact:Image}, for example, will display the properties defined in the Image Properties attribute of the relevant class settings of the object that the email is about. For example, if the image properties Name, Version are specified for the relevant class setting for the object class Application, the email would display the application's name and version number (for example, TradeNet 6.0.3) wherever{Artifact:Image} is located in the text. The expression in the curly brackets{XX} cannot be changed. You can move the entire predefined variable via copy and paste or remove it from the text template completely

Object variables: These are configurable variables that allow relevant information to be added to the text template. The syntax of these references is {<ObjectClass>:<ObjectClassProperty>}, whereby the set of object classes that can be specified in <ObjectClass> are predefined. For object variables, the <ObjectClassProperty> part of the expression can be defined to display the values of scalar properties available for the object that the email is about. The expression {Artifact:<ObjectClassProperty>}, for example, will display only the object class properties that you specify for the relevant object class. For example, if you specify {Artifact: ID, Name, StartDate}, the email would display the application's ID, name, and start date (for example, APP-3243 Trade*Net 20/01/2013) wherever{Artifact: ID, Name, ObjectState} is located in the text. For the object variable {Person:<ObjectClassProperty>}, for example, you could specify {Person:FirstName} {Person:Name} to include the user's first and last name or {Person: Email} to include the email address defined for the user. You can move the entire predefined variable via copy and paste or remove it from the text template completely

The following information is available:

- Protected Text Template: DSC_ActivationStandard
- Protected Text Template: DSC_ContributionNotification

Protected Text Template: DSC_ActivationStandard

The DSC_ActivationStandard text template is used when a discussion is initiated about an object in a specified object class. Please note that for the email notification to be sent, the **Send Activation Mail** attribute must be selected in the **Discussion Group** editor of the relevant discussion group. This is specified in the **Discussion Group** functionality available in Alfabet via an administrative user profile.



The expression in curly brackets {XX} cannot be changed in predefined variables. You can move the entire predefined variable via copy and paste or remove it from the text template completely.

Predefined Vari- able	Purpose
{Artifact:Im-age}	References the object that the discussion is about. Displays a concatenation of the image properties specified in the class setting relevant for the object. These are

Predefined Variable	Purpose
	defined via the Image Properties attribute in the class settings assigned to the user profile that the user will use to access Alfabet with.
{Group:Image}	References the discussion group managing the discussion. Displays a concatenation of the image properties specified in the class setting relevant for the discussion group. These are defined via the Image Properties attribute in the class settings assigned to the user profile that the user will use to access Alfabet with.
{Link:Per- sonDiscus- sions}	Displays a URL to the user's Managing and Contributing to the Discussion.

Object Variable <objectclass>:<objectclass- Property></objectclass- </objectclass>	Purpose
{Artifact: <objectclassproperty>}</objectclassproperty>	References the object that the discussion is about.
{Sender: <objectclassproperty>}</objectclassproperty>	References the person that activated the discussion.
{DiscussionGroup: <objectclassproperty>}</objectclassproperty>	References the discussion group managing the discussion.

Protected Text Template: DSC_ContributionNotification

The DSC_ContributionNotification text template is used to notify the members of a discussion group when a contribution is made to the discussion.

- The Send Activation Mail attribute must be selected in the Discussion Group editor of the
 relevant discussion group. This is specified in the Discussion Group functionality available in
 Alfabet via an administrative user profile.
- The Notify Discussion Group Members attribute must be selected by the contributor to the
 discussion in the Discussion Contribution editor of the relevant discussion group. This is carried
 out in the contributor's Managing and Contributing to the Discussion.



The expression in curly brackets {XX} cannot be changed in predefined variables. You can move the entire predefined variable via copy and paste or remove it from the text template completely.

Predefined Variable	Purpose
{Artifact:Im-age}	References the object that the discussion is about. Displays a concatenation of the image properties specified in the class setting relevant for the object. These are defined via the Image Properties attribute in the class settings assigned to the user profile that the user will use to access Alfabet with.
{Group:Image}	References the discussion group managing the discussion. Displays a concatenation of the image properties specified in the class setting relevant for the discussion group. These are defined via the Image Properties attribute in the class settings assigned to the user profile that the user will use to access Alfabet with.
{Link:Per- sonDiscus- sions}	Displays a URL to the user's Managing and Contributing to the Discussion.

Object Variable <objectclass>:<objectclassproperty></objectclassproperty></objectclass>	Purpose
{Artifact: <objectclassproperty>}</objectclassproperty>	References the object that the discussion is about.
{Sender: <objectclassproperty>}</objectclassproperty>	References the person that contributed to the discussion.
{Contribution: <objectclassproperty>}</objectclassproperty>	References the contribution to the discussion (object class DiscussionItem)
{DiscussionGroup: <objectclassproperty>}</objectclassproperty>	References the discussion group managing the discussion.

Text Templates for Business Support Maps

The *ITMapFolder* contains a protected text template that is relevant when users create notes in the note-pad capability when working with business support maps. For more information, see the section *Communicating about Business Supports via the Notepad Functionality* in the reference manual *IT Planning Basic*.



The text in the email template as well as the permissible object variables may be edited. Predefined variables may not be edited but they may be moved to different location in the text. Please note the following regarding the definition of predefined variables and object variables in text templates:

- Predefined standard variables: These are variables that are predefined by Software AG and serve the purpose of referencing the relevant data in the Alfabet database. The expression {Artifact:Image}, for example, will display the properties defined in the Image Properties attribute of the relevant class settings of the object that the email is about. For example, if the image properties Name, Version are specified for the relevant class setting for the object class Application, the email would display the application's name and version number (for example, TradeNet 6.0.3) wherever{Artifact:Image} is located in the text. The expression in the curly brackets {XX} cannot be changed. You can move the entire predefined variable via copy and paste or remove it from the text template completely
- Object variables: These are configurable variables that allow relevant information to be added to the text template. The syntax of these references is {<ObjectClass>:<ObjectClassProperty>}, whereby the set of object classes that can be specified in <ObjectClass> are predefined. For object variables, the <ObjectClassProperty> part of the expression can be defined to display the values of scalar properties available for the object that the email is about. The expression {Artifact:<ObjectClassProperty>}, for example, will display only the object class properties that you specify for the relevant object class. For example, if you specify {Artifact:ID, Name, StartDate}, the email would display the application's ID, name, and start date (for example, APP-3243 Trade*Net 20/01/2013) wherever{Artifact: ID, Name, ObjectState} is located in the text. For the object variable {Person: Object Class Property > }, for example, you could specify {Person:FirstName} {Person:Name} to include the user's first and last name or {Person:Email} to include the email address defined for the user. You can move the entire predefined variable via copy and paste or remove it from the text template completely

In the **Presentations** tab, expand the **Text Templates** node. Expand the ITMAP node to display the following text template used in the context of business support maps.

Protected Text Template: ITMapNoteCreated

Protected Text Template: ITMapNoteCreated

The text template ITMapNoteCreated is used when a note associated with a business support map has been written in the notepad and the user has specified that the user responsible for the business support map should be informed about the note.



The expression in curly brackets {XX} cannot be changed in predefined variables. You can move the entire predefined variable via copy and paste or remove it from the text template completely.

Predefined Var- iable	Purpose
{Note:Text}	Displays the text of the note added to the business support's notepad.

Predefined Variable	Purpose
(Object:Re- fImage)	Displays the base object associated with the business support that the notepad entry is about. This could be an IT strategy for a strategy map, an IT master plan for a master plan map, or a project for a solution map. Displays a concatenation of the image properties specified in the class setting relevant for the object. These are defined via the Image Properties attribute in the class settings assigned to the user profile that the user will use to access Alfabet with.
(XObject:Re-fImage)	Displays the object on the X-dimension of the business support. This is typically the business process or domain that is associated with the business support that the notepad entry is about. Displays a concatenation of the image properties specified in the class setting relevant for the business process or domain. These are defined via the Image Properties attribute in the class settings assigned to the user profile that the user will use to access Alfabet with.
(YObject:Re- fImage)	Displays the object on the Y-dimension of the business support. This is typically the organization or market product that is associated with the business support that the notepad entry is about. Displays a concatenation of the image properties specified in the class setting relevant for the organization or market product. These are defined via the Image Properties attribute in the class settings assigned to the user profile that the user will use to access Alfabet with.
{Link:Object View}	Displays a URL to the object view of the business support that the notepad entry is about. The class setting for the relevant user profile will determine whether the object view for the object class or object class stereotype will open when the link is clicked.

Object Variable <objectclass- jectClass>:<objectclass- Property></objectclass- </objectclass- 	Purpose
{Obeject: <objectclass- Property>}</objectclass- 	References the base object associated with the business support that the notepad entry is about. This could be an IT strategy for a strategy map, an IT master plan for a master plan map, or a project for a solution map.
{Sender: <objectclassproperty>}</objectclassproperty>	References the person that created to the notepad entry.
{Person: <objectclassprop- erty>}</objectclassprop- 	References the person that is receiving the email about the notepad entry.

Object Variable <0b- jectClass>:<0bjectClass- Property>	Purpose
{Note: <objectclassproperty>}</objectclassproperty>	References the note that the notepad entry was made for (object class ITMapNotepad).
{XObject: <objectclass- Property>}</objectclass- 	References the object on the X-dimension of the business support. This is typically the business process or domain that is associated with the business support that the notepad entry is about.
{YObject: <objectclass- Property>}</objectclass- 	References the object on the Y-dimension of the business support. This is typically the organization or market product that is associated with the business support that the notepad entry is about.

Text Templates for Consistency Monitors

The **M_CON** folder contains protected text templates that can be used as to send email notifications about the assignments triggered by the execution of consistency monitors. New text templates can also be created, as needed.

Custom text templates can also be defined for a consistency monitor. In this case, the text templates must be created via the C_MON node. The relevant text template must be assigned to the consistency monitor in the **Text Template** attribute in the **Consistency Monitor** editor. This definition is made in the **Consistency Monitor** functionality available via an administrative user profile. For more information about the configuration of consistency monitors, see *Defining Consistency Monitors* in the reference manual *User and Solution Administration*.



The text in the email template as well as the permissible object variables may be edited. Predefined variables may not be edited but they may be moved to different location in the text. Please note the following regarding the definition of predefined variables and object variables in text templates:

- Predefined standard variables: These are variables that are predefined by Software AG and serve the purpose of referencing the relevant data in the Alfabet database. The expression {Artifact:Image}, for example, will display the properties defined in the Image Properties attribute of the relevant class settings of the object that the email is about. For example, if the image properties Name, Version are specified for the relevant class setting for the object class Application, the email would display the application's name and version number (for example, TradeNet 6.0.3) wherever{Artifact:Image} is located in the text. The expression in the curly brackets {XX} cannot be changed. You can move the entire predefined variable via copy and paste or remove it from the text template completely
- Object variables: These are configurable variables that allow relevant information to be added to the text template. The syntax of these references is {<ObjectClass>:<ObjectClassProperty>}, whereby the set of object classes that can be specified in <ObjectClass> are predefined. For object variables, the

<ObjectClassProperty> part of the expression can be defined to display the values of
scalar properties available for the object that the email is about. The expression
{Artifact:<ObjectClassProperty>}, for example, will display only the object class
properties that you specify for the relevant object class. For example, if you specify
{Artifact:ID, Name, StartDate}, the email would display the application's ID, name,
and start date (for example, APP-3243 Trade*Net 20/01/2013)
wherever{Artifact:ID, Name, ObjectState} is located in the text. For the object
variable {Person:<ObjectClassProperty>}, for example, you could specify
{Person:FirstName} {Person:Name} to include the user's first and last name or
{Person:Email} to include the email address defined for the user. You can move the
entire predefined variable via copy and paste or remove it from the text template
completely

To access the text templates available for consistency monitors, expand the **Text Templates** node in the **Presentations** tab. Expand the MON node to display the following text template available for the consistency monitor capability.

The following information is available:

- Protected Text Template: ConsistencyMonitorDefault
- Protected Text Template: ConsistencyMonitorMail

Protected Text Template: ConsistencyMonitorDefault

This text template is used when an inconsistent object has been found by a consistency monitor. If the assignment shall be generated via batch process, specify the protected text template <code>ConsistencyMonitorMail</code>.



The expression in curly brackets {XX} cannot be changed in predefined variables. You can move the entire predefined variable via copy and paste or remove it from the text template completely.

Predefined Variable	Purpose
{Object:Image}	Displays information about the object that the monitor is about. Displays a concatenation of the image properties specified in the class setting relevant for the object. These are defined via the Image Properties attribute in the class settings assigned to the user profile that the user will use to access Alfabet with.
{Object:Ob- jectType}	Displays the caption of the monitored object class.
{Link:ReceivedAs-signments}	Displays a URL to the user's Working With the Assignments Assigned to You.

Predefined Variable	Purpose
{Link:HomeStart}	Displays a URL to the user's Working With the Assignments Assigned to You (for backward compatibility).
{Link:ObjectView}	Displays a URL to the object view of the monitored object.

Object Variable <objectclass>:<objectclassproperty></objectclassproperty></objectclass>	Purpose
{Object: <objectclassproperty>}</objectclassproperty>	References the object that the monitor is about.

Protected Text Template: ConsistencyMonitorMail

This text template is used when an assignment is generated via batch process for an inconsistent object found by a consistency monitor. If a batch process is configured, the email notification will be sent to the authorized user of an object when a specified consistency is detected. For more information about setting up a batch process, see the section *Batch Processing for Monitors and Change Management with AlfaBatchExecutor.exe* in the reference manual *System Administration*.



The expression in curly brackets {XX} cannot be changed in predefined variables. You can move the entire predefined variable via copy and paste or remove it from the text template completely.

Predefined Variable	Purpose
{Link:ReceivedAssign-ments}	Displays a URL to the user's Working With the Assignments Assigned to You.
{Link:HomeStart}	Displays a URL to the user's Working With the Assignments Assigned to You (for backward compatibility).
{Link:Assignments}	Displays a list of URL to the object views of the assignments created for the consistency monitor.

Object Variable <objectclass>:<objectclassproperty></objectclassproperty></objectclass>	Purpose
{Person: <objectclassproperty>}</objectclassproperty>	References the person receiving the email about the inconsistent object.

Text Templates for Notification Monitors

The **M_NOTE** folder contains a text template that can be used for email notifications that are triggered for notification monitors. Notification monitors are based on configured queries that determine when a monitor should be triggered for an object and to whom email notifications should be sent. For detailed information about the configuration of notification monitors and their text templates, see the section *Configuring Notification Monitors* in the reference manual *Configuring Alfabet with Alfabet Expand*.



The text in the email template as well as the permissible object variables may be edited. Predefined variables may not be edited but they may be moved to different location in the text. Please note the following regarding the definition of predefined variables and object variables in text templates:

- Predefined standard variables: These are variables that are predefined by Software AG and serve the purpose of referencing the relevant data in the Alfabet database. The expression {Artifact:Image}, for example, will display the properties defined in the Image Properties attribute of the relevant class settings of the object that the email is about. For example, if the image properties Name, Version are specified for the relevant class setting for the object class Application, the email would display the application's name and version number (for example, TradeNet 6.0.3)

 wherever{Artifact:Image} is located in the text. The expression in the curly brackets {XX} cannot be changed. You can move the entire predefined variable via copy and paste or remove it from the text template completely
- Object variables: These are configurable variables that allow relevant information to be added to the text template. The syntax of these references is {<ObjectClass>:<ObjectClassProperty>}, whereby the set of object classes that can be specified in <ObjectClass> are predefined. For object variables, the <ObjectClassProperty> part of the expression can be defined to display the values of scalar properties available for the object that the email is about. The expression {Artifact:<ObjectClassProperty>}, for example, will display only the object class properties that you specify for the relevant object class. For example, if you specify {Artifact: ID, Name, StartDate}, the email would display the application's ID, name, and start date (for example, APP-3243 Trade*Net 20/01/2013) wherever{Artifact:ID, Name, ObjectState} is located in the text. For the object variable {Person:<ObjectClassProperty>}, for example, you could specify {Person:FirstName} {Person:Name} to include the user's first and last name or {Person: Email} to include the email address defined for the user. You can move the entire predefined variable via copy and paste or remove it from the text template completely

The following information is available:

Protected Text Template: NotificationMonitorDefault

Protected Text Template: NotificationMonitorDefault

The NotificationMonitorDefault text template is the default template implemented in the **Notification Monitor** functionality. Notification monitors are based on configured queries that determine when a monitor should be triggered for an object and to whom email notifications should be sent.



The expression in curly brackets {XX} cannot be changed in predefined variables. You can move the entire predefined variable via copy and paste or remove it from the text template completely.

The following predefined variables and configurable object variables may be used in this text template:

Predefined Variable	Purpose
{Object:Im-age}	Displays information about the object that the monitor is about. Displays a concatenation of the image properties specified in the class setting relevant for the object. These are defined via the Image Properties attribute in the class settings assigned to the user profile that the user will use to access Alfabet with.
{Object:Ob- jectType}	Displays the caption of the monitored object class.
{Link:Ob- jectView}	Displays a URL to the object view of the monitored object.

Object Variable <objectclass>:<objectclassproperty></objectclassproperty></objectclass>	Purpose
{Object: <objectclassproperty>}</objectclassproperty>	References the object that the monitor is about.
{Person: <objectclassproperty>}</objectclassproperty>	References the person receiving the email about the inconsistent object.

Text Templates for Activity, Inactivity, and Date Monitors

The **MON** folder contains text templates for email notifications associated with the execution of activity, inactivity, and date monitors. A monitor is triggered whenever a defined property is either changed (activity monitor), not changed (inactivity monitor), or reaches a specified date. For more information about

monitors, see the section *Keeping Track of Objects via Monitors* in the reference manual *User and Solution Administration*.



The text in the email template as well as the permissible object variables may be edited. Predefined variables may not be edited but they may be moved to different location in the text. Please note the following regarding the definition of predefined variables and object variables in text templates:

- Predefined standard variables: These are variables that are predefined by Software AG and serve the purpose of referencing the relevant data in the Alfabet database. The expression {Artifact:Image}, for example, will display the properties defined in the Image Properties attribute of the relevant class settings of the object that the email is about. For example, if the image properties Name, Version are specified for the relevant class setting for the object class Application, the email would display the application's name and version number (for example, TradeNet 6.0.3) wherever{Artifact:Image} is located in the text. The expression in the curly brackets {XX} cannot be changed. You can move the entire predefined variable via copy and paste or remove it from the text template completely
- Object variables: These are configurable variables that allow relevant information to be added to the text template. The syntax of these references is {<ObjectClass>:<ObjectClassProperty>}, whereby the set of object classes that can be specified in <ObjectClass> are predefined. For object variables, the <ObjectClassProperty> part of the expression can be defined to display the values of scalar properties available for the object that the email is about. The expression {Artifact:<ObjectClassProperty>}, for example, will display only the object class properties that you specify for the relevant object class. For example, if you specify {Artifact:ID, Name, StartDate}, the email would display the application's ID, name, and start date (for example, APP-3243 Trade*Net 20/01/2013) wherever{Artifact: ID, Name, ObjectState} is located in the text. For the object variable {Person:<ObjectClassProperty>}, for example, you could specify {Person:FirstName} {Person:Name} to include the user's first and last name or {Person:Email} to include the email address defined for the user. You can move the entire predefined variable via copy and paste or remove it from the text template completely

To access the text templates available for activity, inactivity, and date monitors, expand the **Text Templates** node in the **Presentations** tab. Expand the MON node to display the following text templates

used in the monitor capability. The following information is available:

- Protected Text Template: MonitorObjectChanged
- Protected Text Template: MonitorObjectCountdownReview
- Protected Text Template: MonitorObjectDateAlert
- Protected Text Template: MonitorObjectNotChanged

Protected Text Template: MonitorObjectChanged

This text template is used for the email notifications that are sent when an object that is governed by an activity monitor has been changed.



The expression in curly brackets {XX} cannot be changed in predefined variables. You can move the entire predefined variable via copy and paste or remove it from the text template completely.

The following predefined variables and configurable object variables may be used in this text template:

Predefined Variable	Purpose
{Object:ID}	Displays the ID of the object that the monitor is about
{Object:Image}	Displays information about the object that the monitor is about. Displays a concatenation of the image properties specified in the class setting relevant for the object. These are defined via the Image Properties attribute in the class settings assigned to the user profile that the user will use to access Alfabet with.
{Object:ObjectType}	Displays the caption of the monitored object class.
{Link:ObjectView}	Displays a URL to the object view of the monitored object.
{Ob- ject:ChangedValues}	Displays a list of the values that have been changed for monitored object.

Object Variable <objectclass>:<objectclassproperty></objectclassproperty></objectclass>	Purpose
{Object: <objectclassproperty>}</objectclassproperty>	References the object that the monitor is about.
{Person: <objectclassproperty>}</objectclassproperty>	References the person receiving the email about the inconsistent object.

Protected Text Template: MonitorObjectCountdownReview

This text template is used for the assignments that are automatically generated in the context of a system-wide date monitor when a monitor date for an object falls into the review period defined for the monitor. The caption of this text template is used to fill the **Description** property of the assignment that is generated by a system date monitor.

The text template that is used for the assignments generated in the context of the **System-Wide Date**Monitor functionality is the text template AssignmentNew. For more information, see the section *Defining*System Date Monitors in the reference manual User and Solution Administration.



The expression in curly brackets {XX} cannot be changed in predefined variables. You can move the entire predefined variable via copy and paste or remove it from the text template completely.

The following predefined variables and configurable object variables may be used in this text template:

Predefined Variable	Purpose
{Object:ID}	Displays the ID of the object that the monitor is about
{Object:Im-age}	Displays information about the object that the monitor is about. Displays a concatenation of the image properties specified in the class setting relevant for the object. These are defined via the Image Properties attribute in the class settings assigned to the user profile that the user will use to access Alfabet with.
{Ob- ject:Proper- tyInfo}	Displays a list of dates that are relevant for the monitored object.

Object Variable <objectclass>:<objectclassproperty></objectclassproperty></objectclass>	Purpose
{Person: <objectclassproperty>}</objectclassproperty>	References the person receiving the email about the inconsistent object.

Protected Text Template: MonitorObjectDateAlert

This text template is used when the monitor date (for example, start date or end date) for an object that is governed through a personal date monitor falls into the review period defined by the monitor. This message is typically a reminder to the owner of the monitor that the respective date property needs to be reviewed and updated and that the object's state or lifecycle status may need to be updated.

For more information about the implementation of activity, inactivity, and date monitors, see the section *Keeping Track of Objects via Monitors* in the reference manual *Getting Started with Alfabet*.



The expression in curly brackets $\{XX\}$ cannot be changed in predefined variables. You can move the entire predefined variable via copy and paste or remove it from the text template completely.

Predefined Variable	Purpose
{Object:ID}	Displays the ID of the object that the monitor is about
{Object:Im-age}	Displays information about the object that the monitor is about. Displays a concatenation of the image properties specified in the class setting relevant for the object. These are defined via the Image Properties attribute in the class settings assigned to the user profile that the user will use to access Alfabet with.
{Object:Ob- jectType}	Displays the caption of the monitored object class.
{Link:Ob- jectView}	Displays a URL to the object view of the monitored object.
{Ob- ject:Proper- tyInfo}	Displays a list of dates that are relevant for the monitored object.

Object Variable <objectclass>:<objectclassproperty></objectclassproperty></objectclass>	Purpose
{Object: <objectclassproperty>}</objectclassproperty>	References the object that the monitor is about.
{Person: <objectclassproperty>}</objectclassproperty>	References the person receiving the email about the inconsistent object.

Protected Text Template: MonitorObjectNotChanged

This text template is used for the email notifications that are sent when an object that is governed by an inactivity monitor has not been changed or marked reviewed during the inactivity monitor's review period

For more information about the implementation of activity, inactivity, and date monitors, see the section *Keeping Track of Objects via Monitors* in the reference manual *Getting Started with Alfabet*.



The expression in curly brackets {XX} cannot be changed in predefined variables. You can move the entire predefined variable via copy and paste or remove it from the text template completely.

Predefined Variable	Purpose
{Object:ID}	Displays the ID of the object that the monitor is about
{Object:Im-age}	Displays information about the object that the monitor is about. Displays a concatenation of the image properties specified in the class setting relevant for the object. These are defined via the Image Properties attribute in the class settings assigned to the user profile that the user will use to access Alfabet with.
{Object:Ob- jectType}	Displays the caption of the monitored object class.
{Link:Ob- jectView}	Displays a URL to the object view of the monitored object.
{Object:Inac- tivityPeriod}	Displays the number of inactive days for monitored object.

Object Variable <objectclass>:<objectclassproperty></objectclassproperty></objectclass>	Purpose	
{Object: <objectclassproperty>}</objectclassproperty>	References the object that the monitor is about.	
{Person: <objectclassproperty>}</objectclassproperty>	References the person receiving the email about the inconsistent object.	

Text Templates for the Feedback Bot

The **FEEDBACK_BOT** folder contains text templates used for email notifications sent in the context of the Feedback Bot capability. For more information about the configuration required for the Feedback Bot capability, see the section *Configuring the Feedback Bot* in the reference manual *Configuring Alfabet with Alfabet Expand*.

The following information is available:

- Private Text Template: FeedbackBot_ContactForm
- Private Text Template: FeedbackBot_SpecificFeedback

Private Text Template: FeedbackBot_ContactForm

The private text template FeedbackBot_ContactForm may be implemented in the Feedback Bot capability if the XML attribute ShowContactOption is set to True in the XML object *AlfaFeedbackBotConfig*. A custom text template may be created based on the private text template FeedbackBot_ContactForm and modified as needed.



The expression in curly brackets {XX} cannot be changed in predefined variables. You can move the entire predefined variable via copy and paste or remove it from the text template completely.

The following predefined variables and configurable object variables may be used in this text template:

Predefined Variable	Purpose
{Feedback:UserName}	Displays the user name of the user that provided the feedback.
{Feedback:Type}	Displays the type of feedback.
{Feedback:PreferredContact}	Displays whether the user providing the feedback prefers to be contacted via email or phone.
{Feedback:Email}	Displays the email address of the user that provided the feedback.
{Feedback:Phone}	Displays the phone number of the user that provided the feedback.
{Feedback:Comments}	Displays the comments made by the user that provided the feedback.

Object Variable <objectclass>:<objectclass- Property></objectclass- </objectclass>	Purpose
{Person: <objectclassproperty>}</objectclassproperty>	References the person receiving the email about the feedback.

Private Text Template: FeedbackBot_SpecificFeedback

The private text template FeedbackBot_SpecificFeedback may be implemented in the Feedback Bot capability if the XML attribute ShowSpecificFeedbackOption is set to True in the XML object AlfaFeedbackBotConfig. A custom text template may be created based on the private text template FeedbackBot SpecificFeedback and modified as needed.



The expression in curly brackets {XX} cannot be changed in predefined variables. You can move the entire predefined variable via copy and paste or remove it from the text template completely.

Predefined Variable	Purpose
{Feedback:UserName}	Displays the user name of the user that provided the feedback.
{Feedback:Type}	Displays the type of feedback.
{Feedback:Stars}	Displays the number of star-rating value provided by the feedback
{Feedback:Comments}	Displays the comments made by the user that provided the feedback.
{Feedback:Bookmark}	Displays a bookmark (hyperlink) to the view that the user was on when he/she provided the feedback.
{Feedback:CurrentView}	Displays the technical name of the view that the user was on when he/she provided the feedback.
{Feedback:CurrentViewCap-tion}	Displays the caption of the view that the user was on when he/she provided the feedback.
{Feedback:LastFunctionUs-edName}	Displays the technical name of the functionality that the user last used when he/she provided the feedback.
{Feedback:LastFunc-tionUsedCaption}	Displays the caption of the functionality that the user last used when he/she provided the feedback.
{Feedback:BaseObjectReference}	Displays the base object reference associated with the feedback.
{Feedback:BaseObjectImage}	Displays the base object image associated with the feedback.

Object Variable <objectclass>:<objectclass- Property></objectclass- </objectclass>	Purpose
{Person: <objectclassproperty>}</objectclassproperty>	References the person receiving the email about the feedback.

Text Templates for Organizational Changes

The **ORG** folder contains text templates used for the email notifications that are automatically generated in the context of an organizational change made in the *Organizational Changes Page View*.

The caption of these text templates are used to fill the **Description** property of the assignments that are generated as the result of the organizational change. The subject of the email notification is taken from the assignment. In the **Presentations** tab, expand the **Text Templates** node. Expand the **ORG** node to display

the following text templates used in the organizational changes capability.



Please note that you should not set the **Is HTML** attribute to True in the context of the text templates available for organizational changes.



The text in the email template as well as the permissible object variables may be edited. Predefined variables may not be edited but they may be moved to different location in the text. Please note the following regarding the definition of predefined variables and object variables in text templates:

- Predefined standard variables: These are variables that are predefined by Software AG and serve the purpose of referencing the relevant data in the Alfabet database. The expression {Artifact:Image}, for example, will display the properties defined in the Image Properties attribute of the relevant class settings of the object that the email is about. For example, if the image properties Name, Version are specified for the relevant class setting for the object class Application, the email would display the application's name and version number (for example, TradeNet 6.0.3) wherever{Artifact:Image} is located in the text. The expression in the curly brackets{XX} cannot be changed. You can move the entire predefined variable via copy and paste or remove it from the text template completely
- Object variables: These are configurable variables that allow relevant information to be added to the text template. The syntax of these references is {<ObjectClass>:<ObjectClassProperty>}, whereby the set of object classes that can be specified in <ObjectClass> are predefined. For object variables, the <ObjectClassProperty> part of the expression can be defined to display the values of scalar properties available for the object that the email is about. The expression {Artifact:<ObjectClassProperty>}, for example, will display only the object class properties that you specify for the relevant object class. For example, if you specify {Artifact:ID, Name, StartDate}, the email would display the application's ID, name, and start date (for example, APP-3243 Trade*Net 20/01/2013) wherever{Artifact:ID, Name, ObjectState} is located in the text. For the object variable {Person:<ObjectClassProperty>}, for example, you could specify {Person:FirstName} {Person:Name} to include the user's first and last name or

{Person:Email} to include the email address defined for the user. You can move the entire predefined variable via copy and paste or remove it from the text template completely

The following information is available:

- Protected Text Template: ASMT_ORG_Application
- Protected Text Template: ASMT_ORG_BusinessProcess
- Protected Text Template: ASMT_ORG_Demand
- Protected Text Template: ASMT_ORG_Goal
- Protected Text Template: ASMT_ORG_ICTObject
- Protected Text Template: ASMT_ORG_Map
- Protected Text Template: ASMT_ORG_MarketProduct
- Protected Text Template: ASMT_ORG_Organization
- Protected Text Template: ASMT_ORG_Project
- Protected Text Template: ASMT_ORG_Solution
- Protected Text Template: ASMT_ORG_Strategy
- Protected Text Template: ASMT_ORG_Strategic_TacticalBS
- Protected Text Template: ASMT_ORG_VirtualOrganization
- Protected Text Template: ASMT_ORG_Artifact
- Protected Text Template: ASMT_ORG_Change

Protected Text Template: ASMT_ORG_Application

This text template can be implemented when action is required by the owner of an application or solution application that is associated with the changed organization by means of one or more business supports.



The expression in curly brackets {XX} cannot be changed in predefined variables. You can move the entire predefined variable via copy and paste or remove it from the text template completely.

Predefined Variable	Purpose
{SourceObject}	Displays the ID and name of the source object of the change.
{SourceObject}	Displays the ID and name of the successor object of the change.

Object Variable <objectclass>:<objectclassproperty></objectclassproperty></objectclass>	Purpose
{OrganizationalChange: <objectclassproperty>}</objectclassproperty>	References the organizational change object.

Protected Text Template: ASMT_ORG_BusinessProcess

This text template can be implemented when action is required by the owner of a business process that is associated with the changed organization.



The expression in curly brackets {XX} cannot be changed in predefined variables. You can move the entire predefined variable via copy and paste or remove it from the text template completely.

The following predefined variables and configurable object variables may be used in this text template:

Predefined Variable	Purpose
{SourceObject}	Displays the ID and name of the source object of the change.
{SourceObject}	Displays the ID and name of the successor object of the change.

Object Variable <objectclass>:<objectclassproperty></objectclassproperty></objectclass>	Purpose
{OrganizationalChange: <objectclassproperty>}</objectclassproperty>	References the organizational change object.

Protected Text Template: ASMT_ORG_Demand

This text template can be implemented when action is required by the owner of a demand that is associated with the changed organization.



The expression in curly brackets {XX} cannot be changed in predefined variables. You can move the entire predefined variable via copy and paste or remove it from the text template completely.

Predefined Variable	Purpose
{SourceObject}	Displays the ID and name of the source object of the change.
{SourceObject}	Displays the ID and name of the successor object of the change.

Object Variable <objectclass>:<objectclassproperty></objectclassproperty></objectclass>	Purpose
{OrganizationalChange: <objectclassproperty>}</objectclassproperty>	References the organizational change object.

Protected Text Template: ASMT_ORG_Goal

This text template can be implemented when action is required by the responsible user of a goal that references a leading goal of an organization that has vanished.



The expression in curly brackets {XX} cannot be changed in predefined variables. You can move the entire predefined variable via copy and paste or remove it from the text template completely.

	Predefined Variable	Purpose
'.	{SourceObject}	Displays the ID and name of the source object of the change.
	{SourceObject}	Displays the ID and name of the successor object of the change.

Obje	ect Variable <0bjectClass>:<0bjectClassProperty>	Purpose
{Org	ganizationalChange: <objectclassproperty>}</objectclassproperty>	References the organizational change object.

Protected Text Template: ASMT_ORG_ICTObject

This text template can be implemented when action is required by the owner of an ICT object. The owner should review the association of the ICT object to its owning organization regarding the organizational change that has occurred.



The expression in curly brackets {XX} cannot be changed in predefined variables. You can move the entire predefined variable via copy and paste or remove it from the text template completely.

The following predefined variables and configurable object variables may be used in this text template:

Predefined Variable	Purpose
{SourceObject}	Displays the ID and name of the source object of the change.
{SourceObject}	Displays the ID and name of the successor object of the change.

Object Variable <objectclass>:<objectclassproperty></objectclassproperty></objectclass>	Purpose
{OrganizationalChange: <objectclassproperty>}</objectclassproperty>	References the organizational change object.

Protected Text Template: ASMT_ORG_Map

This text template can be implemented when review is required of a master plan map, strategy map, or solution map that involves an organization that is subject to an organizational change.



The expression in curly brackets {XX} cannot be changed in predefined variables. You can move the entire predefined variable via copy and paste or remove it from the text template completely.

Predefined Variable	Purpose
{SourceObject}	Displays the ID and name of the source object of the change.
{SourceObject}	Displays the ID and name of the successor object of the change.

Object Variable <objectclass>:<objectclassproperty></objectclassproperty></objectclass>	Purpose
{OrganizationalChange: <objectclassproperty>}</objectclassproperty>	References the organizational change object.

Protected Text Template: ASMT_ORG_MarketProduct

This text template can be implemented when action is required by the owner of a market product that is associated with a changed organization.



The expression in curly brackets {XX} cannot be changed in predefined variables. You can move the entire predefined variable via copy and paste or remove it from the text template completely.

The following predefined variables and configurable object variables may be used in this text template:

Predefined Variable	Purpose
{SourceObject}	Displays the ID and name of the source object of the change.
{SourceObject}	Displays the ID and name of the successor object of the change.

Object Variable <objectclass>:<objectclassproperty></objectclassproperty></objectclass>	Purpose
{OrganizationalChange: <objectclassproperty>}</objectclassproperty>	References the organizational change object.

Protected Text Template: ASMT_ORG_Organization

This text template can be implemented when action is required by the owners of other organizations that are potentially impacted by an organizational change (such as parent or child organizations).



The expression in curly brackets {XX} cannot be changed in predefined variables. You can move the entire predefined variable via copy and paste or remove it from the text template completely.

Predefined Variable	Purpose
{SourceObject}	Displays the ID and name of the source object of the change.
{SourceObject}	Displays the ID and name of the successor object of the change.

Object Variable <objectclass>:<objectclassproperty></objectclassproperty></objectclass>	Purpose
{OrganizationalChange: <objectclassproperty>}</objectclassproperty>	References the organizational change object.

Protected Text Template: ASMT_ORG_Project

This text template can be implemented when action is required by the owner of a project that is associated with the changing organization.



The expression in curly brackets {XX} cannot be changed in predefined variables. You can move the entire predefined variable via copy and paste or remove it from the text template completely.

Predefined Variable	Purpose
{SourceObject}	Displays the ID and name of the source object of the change.
{SourceObject}	Displays the ID and name of the successor object of the change.

Obje	ect Variable <0bjectClass>:<0bjectClassProperty>	Purpose
{Org	ganizationalChange: <objectclassproperty>}</objectclassproperty>	References the organizational change object.

Protected Text Template: ASMT_ORG_Solution

This text template can be implemented when action is required by the owner of a project solution that is associated with the changing organization by means of the supported goals defined for the project solution.



The expression in curly brackets {XX} cannot be changed in predefined variables. You can move the entire predefined variable via copy and paste or remove it from the text template completely.

The following predefined variables and configurable object variables may be used in this text template:

Predefined Variable	Purpose
{SourceObject}	Displays the ID and name of the source object of the change.
{SourceObject}	Displays the ID and name of the successor object of the change.

Object Variable <objectclass>:<objectclassproperty></objectclassproperty></objectclass>	Purpose
{OrganizationalChange: <objectclassproperty>}</objectclassproperty>	References the organizational change object.

Protected Text Template: ASMT_ORG_Strategy

This text template can be implemented when action is required by the owner of an IT strategy that is associated with the changing organization.



The expression in curly brackets {XX} cannot be changed in predefined variables. You can move the entire predefined variable via copy and paste or remove it from the text template completely.

Predefined Variable	Purpose
{SourceObject}	Displays the ID and name of the source object of the change.
{SourceObject}	Displays the ID and name of the successor object of the change.

Object Variable <objectclass>:<objectclassproperty></objectclassproperty></objectclass>	Purpose
{OrganizationalChange: <objectclassproperty>}</objectclassproperty>	References the organizational change object.

Protected Text Template: ASMT_ORG_Strategic_TacticalBS

This text template can be implemented when action is required by the owner of a strategic business support or tactical business support that is associated with the changing organization.



The expression in curly brackets {XX} cannot be changed in predefined variables. You can move the entire predefined variable via copy and paste or remove it from the text template completely.

The following predefined variables and configurable object variables may be used in this text template:

Predefined Variable	Purpose
{SourceObject}	Displays the ID and name of the source object of the change.
{SourceObject}	Displays the ID and name of the successor object of the change.

Object Variable <objectclass>:<objectclassproperty></objectclassproperty></objectclass>	Purpose
{OrganizationalChange: <objectclassproperty>}</objectclassproperty>	References the organizational change object.

Protected Text Template: ASMT_ORG_VirtualOrganization

This text template can be implemented when review is required of a virtual organization that is associated with an organizational change processed by Alfabet.



The expression in curly brackets {XX} cannot be changed in predefined variables. You can move the entire predefined variable via copy and paste or remove it from the text template completely.

Predefined Variable	Purpose
{SourceObject}	Displays the ID and name of the source object of the change.
{SourceObject}	Displays the ID and name of the successor object of the change.

Object Variable <objectclass>:<objectclassproperty></objectclassproperty></objectclass>	Purpose
{OrganizationalChange: <objectclassproperty>}</objectclassproperty>	References the organizational change object.

Protected Text Template: ASMT_ORG_Artifact

This text template can be implemented when review and update is required by the owner of any object that is associated with the changed organization (for example, through an organizational role). This text template is used when the affected object is not already addressed by another text template.



The expression in curly brackets {XX} cannot be changed in predefined variables. You can move the entire predefined variable via copy and paste or remove it from the text template completely.

Predefined Variable	Purpose
{SourceObject}	Displays the ID and name of the source object of the change.
{SourceObject}	Displays the ID and name of the successor object of the change.

Object Variable <objectclass>:<objectclassproperty></objectclassproperty></objectclass>	Purpose
{OrganizationalChange: <objectclassproperty>}</objectclassproperty>	References the organizational change object.

Protected Text Template: ASMT_ORG_Change

This text template can be implemented when structural changes are made to an organization such as the creation of a new subordinate organization, the deletion of an organization, or the parent organization is changed.



The expression in curly brackets {XX} cannot be changed in predefined variables. You can move the entire predefined variable via copy and paste or remove it from the text template completely.

The following predefined variables and configurable object variables may be used in this text template:

Predefined Variable	Purpose
{SourceObject}	Displays the ID and name of the source object of the change.
{SourceObject}	Displays the ID and name of the successor object of the change.

Object Variable <objectclass>:<objectclassproperty></objectclassproperty></objectclass>	Purpose
{OrganizationalChange: <objectclassproperty>}</objectclassproperty>	References the organizational change object.

Text Templates for Business Process Changes

The **PROC** folder contains text templates used for the email notifications that are automatically generated in the context of a business process change in the *Business Process Changes Page View*. The caption of these text templates are used to fill the **Description** property of the assignments that are generated as the result of the business process change. The subject of the email notification is taken from the assignment.



Please note that you should not set the **Is HTML** attribute to True in the context of the text templates available for business process changes.



The text in the email template as well as the permissible object variables may be edited. Predefined variables may not be edited but they may be moved to different location in the text. Please note the following regarding the definition of predefined variables and object variables in text templates:

• Predefined standard variables: These are variables that are predefined by Software AG and serve the purpose of referencing the relevant data in the Alfabet database. The expression {Artifact:Image}, for example, will display the properties defined in the Image Properties attribute of the relevant class settings of the object that the email is about. For example, if the image properties Name, Version are specified for the relevant class setting for the object class Application, the email would display the application's

name and version number (for example, TradeNet 6.0.3) wherever{Artifact:Image} is located in the text. The expression in the curly brackets {XX} cannot be changed. You can move the entire predefined variable via copy and paste or remove it from the text template completely

Object variables: These are configurable variables that allow relevant information to be added to the text template. The syntax of these references is {<ObjectClass>:<ObjectClassProperty>}, whereby the set of object classes that can be specified in <ObjectClass> are predefined. For object variables, the <ObjectClassProperty> part of the expression can be defined to display the values of scalar properties available for the object that the email is about. The expression {Artifact:<ObjectClassProperty>}, for example, will display only the object class properties that you specify for the relevant object class. For example, if you specify {Artifact: ID, Name, StartDate}, the email would display the application's ID, name, and start date (for example, APP-3243 Trade*Net 20/01/2013) wherever{Artifact:ID, Name, ObjectState} is located in the text. For the object variable {Person: Object Class Property > }, for example, you could specify {Person:FirstName} {Person:Name} to include the user's first and last name or {Person: Email} to include the email address defined for the user. You can move the entire predefined variable via copy and paste or remove it from the text template completely

In the **Presentations** tab, expand the **Text Templates** node. Expand the PROC node to display the following text templates used in the business process changes capability. The following information is available:

- Protected Text Template: ASMT_PROC_Application
- Protected Text Template: ASMT_PROC_BusinessProcess
- Protected Text Template: ASMT_PROC_Component
- Protected Text Template: ASMT_PROC_Demand
- Protected Text Template: ASMT_PROC_Map
- Protected Text Template: ASMT_PROC_Organization
- Protected Text Template: ASMT_PROC_Project
- Protected Text Template: ASMT_PROC_Strategic_TacticalBS
- Protected Text Template: ASMT_PROC_Artifact
- Protected Text Template: ASMT_PROC_Change
- Protected Text Template: TextTemp_ObjectChangeDefaultResponsible

Protected Text Template: ASMT_PROC_Application

This text template can be implemented when action is required by the owner of an application or solution application that supports a business process involved in a business process change. The application owner should review the respective relationships. The relationships could be established directly or through a business support between the application, the business process, and one of the organizations.



The expression in curly brackets {XX} cannot be changed in predefined variables. You can move the entire predefined variable via copy and paste or remove it from the text template completely.

The following predefined variables and configurable object variables may be used in this text template:

Predefined Variable	Purpose
{SourceObject}	Displays the ID and name of the source object of the change.
{SourceObject}	Displays the ID and name of the successor object of the change.

Object Variable <objectclass>:<objectclassproperty></objectclassproperty></objectclass>	Purpose
{OrganizationalChange: <objectclassproperty>}</objectclassproperty>	References the organizational change object.

Protected Text Template: ASMT_PROC_BusinessProcess

This text template can be implemented when action is required by the owners of other business processes that are related to the changed business process (for example, through parent or child relationships).



The expression in curly brackets {XX} cannot be changed in predefined variables. You can move the entire predefined variable via copy and paste or remove it from the text template completely.

Predefined Variable	Purpose
{SourceObject}	Displays the ID and name of the source object of the change.
{SourceObject}	Displays the ID and name of the successor object of the change.

Object Variable <objectclass>:<objectclassproperty></objectclassproperty></objectclass>	Purpose
BusinessProcessChange: <objectclassproperty>}</objectclassproperty>	References the business process change object.

Protected Text Template: ASMT_PROC_Component

This text template can be implemented when action is required by the owner of a component that supports a business process involved in a business process change. The owner should review the respective relationships.



The expression in curly brackets {XX} cannot be changed in predefined variables. You can move the entire predefined variable via copy and paste or remove it from the text template completely.

The following predefined variables and configurable object variables may be used in this text template:

Predefined Variable	Purpose
{SourceObject}	Displays the ID and name of the source object of the change.
{SourceObject}	Displays the ID and name of the successor object of the change.

Object Variable <objectclass>:<objectclassproperty></objectclassproperty></objectclass>	Purpose
BusinessProcessChange: <objectclassproperty>}</objectclassproperty>	References the business process change object.

Protected Text Template: ASMT_PROC_Demand

This text template can be implemented when action is required by the owner of a demand that is associated with the changing business process through the affected architecture assigned to this demand.



The expression in curly brackets {XX} cannot be changed in predefined variables. You can move the entire predefined variable via copy and paste or remove it from the text template completely.

Predefined Variable	Purpose
{SourceObject}	Displays the ID and name of the source object of the change.
{SourceObject}	Displays the ID and name of the successor object of the change.

Object Variable <objectclass>:<objectclassproperty></objectclassproperty></objectclass>	Purpose
BusinessProcessChange: <objectclassproperty>}</objectclassproperty>	References the business process change object.

Protected Text Template: ASMT_PROC_Map

This text template can be implemented when review is required of a master plan map, strategic map, or solution map that involves a business process that is subject to a business process change.



The expression in curly brackets {XX} cannot be changed in predefined variables. You can move the entire predefined variable via copy and paste or remove it from the text template completely.

Predefined Variable	Purpose
{SourceObject}	Displays the ID and name of the source object of the change.
{SourceObject}	Displays the ID and name of the successor object of the change.

Object Variable <objectclass>:<objectclassproperty></objectclassproperty></objectclass>	Purpose
BusinessProcessChange: <objectclassproperty>}</objectclassproperty>	References the business process change object.

Protected Text Template: ASMT_PROC_Organization

This text template can be implemented when review is required by the organization owning the business process change.



The expression in curly brackets {XX} cannot be changed in predefined variables. You can move the entire predefined variable via copy and paste or remove it from the text template completely.

The following predefined variables and configurable object variables may be used in this text template:

Predefined Variable	Purpose
{SourceObject}	Displays the ID and name of the source object of the change.
{SourceObject}	Displays the ID and name of the successor object of the change.

Object Variable <objectclass>:<objectclassproperty></objectclassproperty></objectclass>	Purpose
BusinessProcessChange: <objectclassproperty>}</objectclassproperty>	References the business process change object.

Protected Text Template: ASMT_PROC_Project

This text template can be implemented when action is required by the owner of a project that is associated with the changing business process.



The expression in curly brackets {XX} cannot be changed in predefined variables. You can move the entire predefined variable via copy and paste or remove it from the text template completely.

Predefined Variable	Purpose
{SourceObject}	Displays the ID and name of the source object of the change.
{SourceObject}	Displays the ID and name of the successor object of the change.

Object Variable <objectclass>:<objectclassproperty></objectclassproperty></objectclass>	Purpose
BusinessProcessChange: <objectclassproperty>}</objectclassproperty>	References the business process change object.

Protected Text Template: ASMT_PROC_Strategic_TacticalBS

This text template can be implemented when review is required of a tactical business support or strategic business support that is associated with the changing business process.



The expression in curly brackets {XX} cannot be changed in predefined variables. You can move the entire predefined variable via copy and paste or remove it from the text template completely.

The following predefined variables and configurable object variables may be used in this text template:

Predefined Variable	Purpose
{SourceObject}	Displays the ID and name of the source object of the change.
{SourceObject}	Displays the ID and name of the successor object of the change.

Object Variable <objectclass>:<objectclassproperty></objectclassproperty></objectclass>	Purpose
BusinessProcessChange: <objectclassproperty>}</objectclassproperty>	References the business process change object.

Protected Text Template: ASMT_PROC_Artifact

This text template can be implemented when review and update is required by the owner of any object that is associated with the changed business process (for example, through a role). This text template is used when the affected object is not already addressed by another text template.



The expression in curly brackets {XX} cannot be changed in predefined variables. You can move the entire predefined variable via copy and paste or remove it from the text template completely.

Predefined Variable	Purpose
{SourceObject}	Displays the ID and name of the source object of the change.
{SourceObject}	Displays the ID and name of the successor object of the change.

Object Variable <objectclass>:<objectclassproperty></objectclassproperty></objectclass>	Purpose
BusinessProcessChange: <objectclassproperty>}</objectclassproperty>	References the business process change object.

Protected Text Template: ASMT_PROC_Change

This text template can be implemented when structural changes are made to a business process such as the creation of a new subordinate business process, the deletion of a business process, or the parent business process is changed.



The expression in curly brackets {XX} cannot be changed in predefined variables. You can move the entire predefined variable via copy and paste or remove it from the text template completely.

Predefined Variable	Purpose
{SourceObject}	Displays the ID and name of the source object of the change.
{SourceObject}	Displays the ID and name of the successor object of the change.

Object Variable <objectclass>:<objectclassproperty></objectclassproperty></objectclass>	Purpose
BusinessProcessChange: <objectclassproperty>}</objectclassproperty>	References the business process change object.

Protected Text Template: TextTemp_ObjectChangeDefaultResponsible

This text template is used in the context of organizational or business process changes if an object that is impacted by the change has no authorized user defined. The user defined in the <code>DefaultResponsible</code> attribute of the relevant XML objects <code>BusinessProcessChanges</code> or <code>OrganizationalChanges</code> will be sent the email notification.



The expression in curly brackets {XX} cannot be changed in predefined variables. You can move the entire predefined variable via copy and paste or remove it from the text template completely.

Object variables cannot be configured for this text template:

Chapter 12: Overview of GUI Scheme Attributes

The following information provides examples of the various attributes that can be defined for an **AlfaGu-iScheme** object. The information is structured according to the sections of the attribute grid available for the **AlfaGuiScheme** object. For more information about configuring a GUI scheme for the enterprise, see the section *Configuring GUI Scheme Definitions for the Alfabet Interface* in the reference manual *Configuring Alfabet with Alfabet Expand*.

The following information is available:

- Attributes Displayed in the Grid Section: Application
- Attributes Displayed in the Grid Section: Application Header
- Attributes Displayed in the Grid Section: AlfaBot and Automated Assistant Positions
- Attributes Displayed in the Grid Section: Caption Styling
- Attributes Displayed in the Grid Section: Cockpits
- Attributes Displayed in the Grid Section: Dataset Header Design
- Attributes Displayed in the Grid Section: Data Rows Highlighting
- Attributes Displayed in the Grid Section: Explorer Tree
- Attributes Displayed in the Grid Section: Floating Presentation Toolbar
- Attributes Displayed in the Grid Section: Global Control Skins
- Attributes Displayed in the Grid Section: Light-Weight Text Pop-Ups
- Attributes Displayed in the Grid Section: Login Form
- Attributes Displayed in the Grid Section: Logos
- Attributes Displayed in the Grid Section: Message Boxes
- Attributes Displayed in the Grid Section: Popup Window
- Attributes Displayed in the Grid Section: Presentation Gantt
- Attributes Displayed in the Grid Section: Presentation Matrix
- Attributes Displayed in the Grid Section: Secondary Window Skins
- Attributes Displayed in the Grid Section: Slide-In Toolbar
- Attributes Displayed in the Grid Section: Toolbars
- Attributes Displayed in the Grid Section: View Tabs
- Attributes Displayed in the Grid Section: Windows Caption Styling

Attributes Displayed in the Grid Section: Application

Alfabot Options Styles

This section allows the font color and font style to be configured for the AlfaBot. Expand the attribute section and define the attributes as explained below:

- **Intent Style**: Specify the font color and font style of the link list of possible activities that can be performed via the AlfaBot.
- Options Style: Specify the font color and font style of options that users can select as a response
 in the AlfaBot.

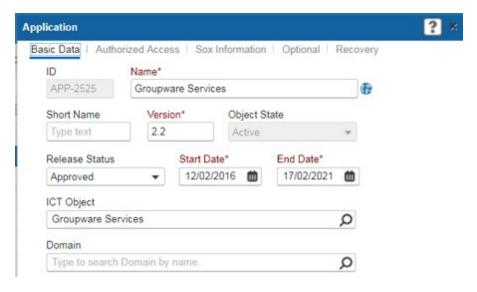
Application Font, Application Font Fallback 1, and Application Font Fallback 2

The **Application Font** attribute specifies the font to be used throughout the user interface including business graphics. The <code>Roboto</code> font is not a standard font available via the web browser, and therefore must be uploaded from the Alfabet Web Application at runtime. The upload of runtime fonts is not permitted per default in the configuration of the Alfabet Web Application. Therefore, if the <code>Roboto</code> font should be used for the user interface, the use of runtime fonts must be explicitly enabled via the server alias. If the <code>Roboto</code> font is not explicitly enabled via the server alias, the fonts defined for the **Application Font Fallback 1** and **Application Font Fallback 2** attributes of the GUI scheme will be used in the Alfabet user interface. For more information about enabling the <code>Roboto</code> font via the server alias, see the section <code>Activating Roboto</code> as the Standard Font for the Alfabet Interface in the reference manual <code>System Administration</code>.

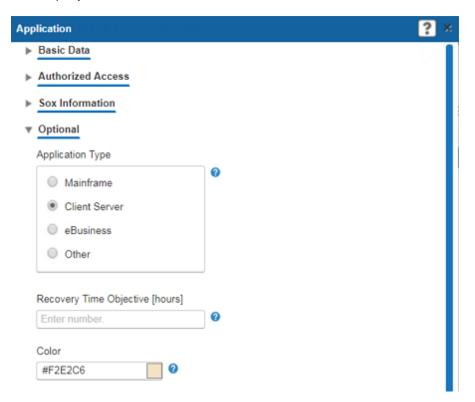
Editor Rendering Options

This section allows the rendering style of the interface controls in the editors to be specified. Expand the attribute section and define the attributes as explained below:

• Rendering Style: Select Traditional to display standard and custom editors as the have been explicitly designed:

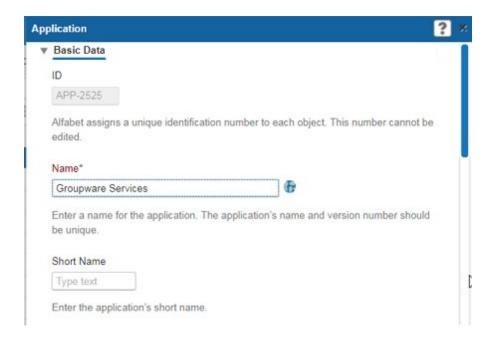


Select Stack to display standard and custom editors as a one- or two-columnar linear list. The tabbed pages will be implemented as section headers that can be expanded or collapsed to display or hide the editor fields. The width of editors displayed in the streamlined stack layout will be automatically adjusted based on the width of the content in the editor.

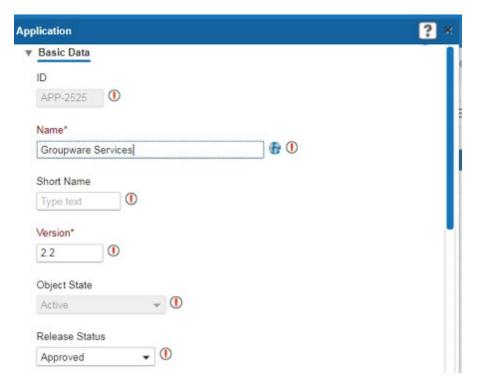


If you select **Stack**, the additional attributes listed below will be shown immediately . Define these attributes as needed.

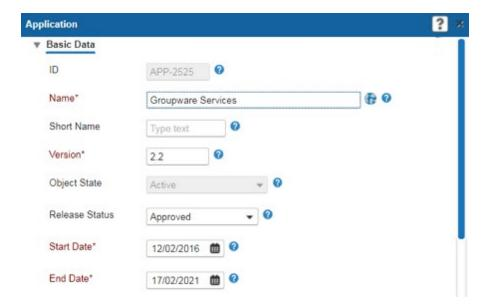
- Collapsable Group Box Caption Font Color: If the Preserve Layout in Group Boxes attribute is set to False, specify the font color of the group boxes when collapsed.
- Collapsable Group Box Frame Font Color: If the Preserve Layout in Group Boxes attribute is set to False, specify the frame color of the group boxes when collapsed.
- Interface Control Hint Icon: Displays the icon displayed to show the help texts defined for the Hint attribute of interface controls. It is recommended that this attribute is not changed.
- Preserve Layout in Group Boxes: Select True if the position of interface controls in a Group Box interface control should follow a traditional rendering style and not be changed to have a stack rendering style. Select False if the interface controls in a Group Box interface control should have a stack rendering style. Group boxes will be collapsed and can be expanded as needed by the user.
- Show Hint In-Line: Set to True to display the help texts defined for the Hint attribute of interface controls in the editor.



• **Stack Layout Type**: Select OneColumn if the captions and interface controls shall be displayed as a single left-aligned column in the editor:



Select ${\tt TwoColumns}$ if the captions and interface controls shall be displayed as two left-aligned columns in the editor:



Focus Background Color

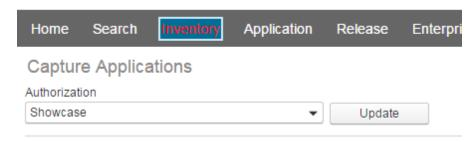


Capture Applications



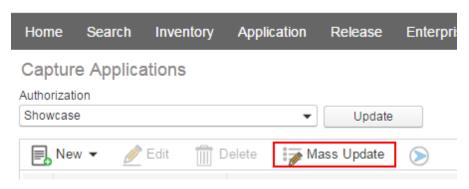
Focus Foreground Color

9 software AG




Focus Outline Color

∮ software^{A6}

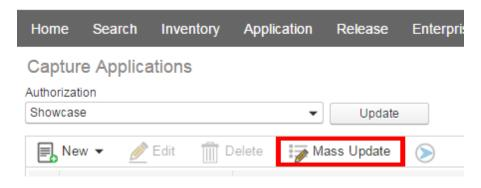


Focus Outline Line Style

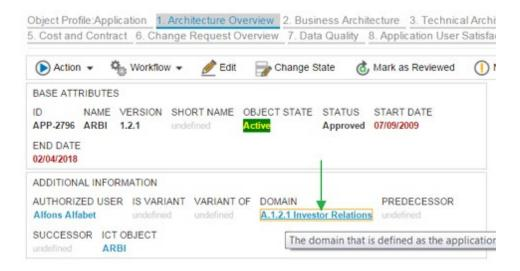


Focus Outline Line Width

9 software[№]



Link Foreground Color



Navigation Menu Background Color



Navigation Menu Boundary Line Color and Navigation Menu Boundary Line Width



Navigation Menu Foreground Color



Navigation Menu Mouse Over Foreground Color



Navigation Menu Top Item Background Color Drop-Down Shown

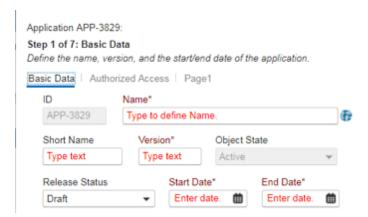


Navigation Menu Top Item Foreground Color Drop-Down Shown



Placeholders Text Color

Placeholders represent the cursory information displayed in the editor field about how to define the data. Texts can be specified via the **Placeholder** attribute of the relevant interface control in the context of the custom editor.

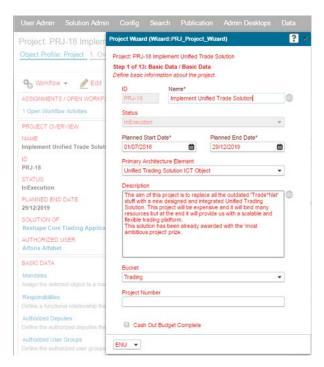


Prevent In-Line Editing in Object Views

Select True if in-line editing shall be disabled in object views for the user profile. Select False if in-line editing shall be allowed in object views for the user profile. Please note that these settings may be overwritten on the level of the class setting. If no value is selected, in-line editing shall be allowed per default (= False). Please note that the definition of the **Prevent In-Line Editing in Object Views** attribute for an object view or class setting will override the setting of the **Prevent In-Line Editing in Object Views** attribute for the associated GUI scheme.

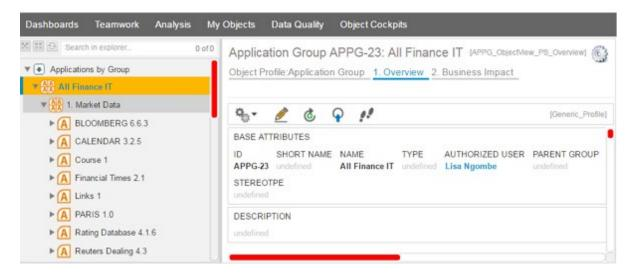
Primary Application Font Color

This attribute colors texts used for texts in datasets, object profiles/object cockpits, editors, section headers, etc.:



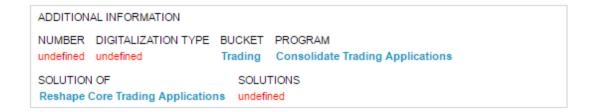
Scrollbar Thumb Color

Please note that this definition cannot be implemented if Alfabet is rendered in Mozilla® Firefox®.



Secondary Application Font Color

This attribute colors texts used for page view descriptions, comments, undefined values, and no data provided texts.



Sub-Menu Item Background Color



Sub-Menu Item Foreground Color



Sub-Menu Item Key Select Background Color

Highlights the subordinate menu items in the main header when using the TAB or arrow keys.



Sub-Menu Item Key Select Foreground Color

Highlights the subordinate menu items in the main header when using the TAB or arrow keys.



Sub-Menu Item Mouse Over Background Color

Please note that this attribute is particularly relevant to support accessibility to Alfabet functionality and content for users that are required to use keyboard shortcuts. Image shows mouse-over action:



Sub-Menu Item Mouse Over Foreground Color

Please note that this attribute is particularly relevant to support accessibility to Alfabet functionality and content for users that are required to use keyboard shortcuts. Image shows mouse-over action:



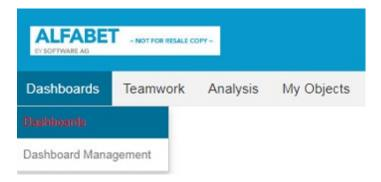
Sub-Menu Item Select Background Color

Please note that this attribute is particularly relevant to support accessibility to Alfabet functionality and content for users that are required to use keyboard shortcuts. Image shows select action:



Sub-Menu Item Select Foreground Color

Please note that this attribute is particularly relevant to support accessibility to Alfabet functionality and content for users that are required to use keyboard shortcuts. Image shows select action:



Tab Bottom Paddings

Specify the distance between the label of a tab and the underline. To specify the padding for the tabs in object views, enter pixel value between 1-6 for the distance in the **Object Profile Tabs** attribute. To specify the padding for the tabs in editors, enter pixel value between 1-6 for the distance in the **Views Tabs** attribute.

Text Input Controls Foreground Color

Specify the color of the text that is entered in editor and filter fields.




Third-Party Data Security Warning

Specify the border and text colors for the third-party data security warning embedded in the AlfaBot. For more information about the configuration of third-party data security warnings, see the reference manual *Configuring Evaluation and Reference Data in Alfabet*.

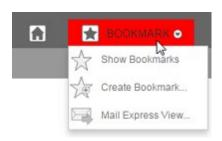
Visual Selection Layout

Specify the color, opacity, and size of the dots surrounding selected objects in diagrams, matrices and word cloud reports.



Attributes Displayed in the Grid Section: Application Header

Button Background Color Drop-Down Shown



Button Foreground Color Drop-Down Shown



Button Image: Bookmark

Select an icon in the drop-down list to display for the **Bookmarks** button.

Button Image: Bookmarks for Current View

Select an icon in the drop-down list to display for the Bookmarks for Current View displayed in the **Bookmarks** menu.

Button Image: Designers

Select an icon in the drop-down list to display for the **Designers** button.

Button Image: Help

Select an icon in the drop-down list to display for the **Help** button.

Button Image: Home

Select an icon in the drop-down list to display for the **Home** button.

Button Image: Meta-Model

Select an icon in the drop-down list to display on for **Meta-Model** button.

Button Image: User

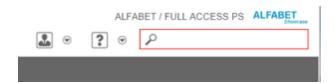
Select an icon in the drop-down list to display on for **User** button.

Drop-Down Sign Image (12x12)

Select an icon in the drop-down list to display a drop-down menu will open when the button is clicked. The image may not be more than 12x12 pixels.

Global Search Style

Specify the background, foreground, and border color and icon for the global search field that is configured in the context of a guide page.



Menu Item Image: Bookmarks Tree Root

Select an icon in the drop-down list to display for the root node **Bookmarks** in the **Bookmark** menu.

Menu Item Image: Create Bookmarks

Select an icon in the drop-down list to display for the Create Bookmarks option in the Bookmark menu.

Menu Item Image: Edit Splash Screen

Select an icon in the drop-down list to display for the Edit Splash Screen option in the Bookmark menu.

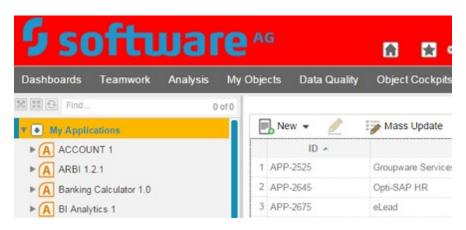
Menu Item Image: Send Express View

Select an icon in the drop-down list to display for the Mail Express View option in the Bookmark menu.

Menu Item Image: Show Bookmarks

Select an icon in the drop-down list to display for the **Show Bookmarks** option in the **Bookmark** menu.

Panel Background Color



Panel Foreground Color

:



Reduce Height

Set to True to reduce the height of the masthead so that it is only a few pixels higher than the global search bar. This will result in the smaller masthead that does not display the alias name/user profile/current mandate information. Set to False to reduce the full masthead including the alias name/user profile/current mandate information.

Show Bookmark Tree In Menu

Set to True to display the sub-menus showing bookmark categories and bookmarks in the **Bookmark** menu.



Sub-Menu Item Background Color

Specifies the background color of the sub-menus in the **Bookmark** menu.

Sub-Menu Item Foreground Color

Specifies the foreground color of the sub-menus in the ${\bf Bookmark}$ menu

Sub-Menu Item Indicator Image (12x12)

Select an icon in the drop-down list that indicates that a sub-menu is available in the Bookmark menu.

Sub-Menu Item Mouse Over Background Color

Specifies the background color of the sub-menus in the **Bookmark** menu when the focus is on the sub-menu. Please note that this attribute is particularly relevant to support accessibility to Alfabet functionality and content for users that are required to use keyboard shortcuts.

Sub-Menu Item Mouse Over Foreground Color

Specifies the foreground color of the sub-menus in the **Bookmark** menu when the focus is on the sub-menu. Please note that this attribute is particularly relevant to support accessibility to Alfabet functionality and content for users that are required to use keyboard shortcuts.

Sub-Menu Item Select Background Color

Specifies the background color of the sub-menus in the **Bookmark** menu when the sub-menu is selected. Please note that this attribute is particularly relevant to support accessibility to Alfabet functionality and content for users that are required to use keyboard shortcuts.

Sub-Menu Item Select Foreground Color

Specifies the foreground color of the sub-menus in the **Bookmark** menu when the sub-menu is selected. Please note that this attribute is particularly relevant to support accessibility to Alfabet functionality and content for users that are required to use keyboard shortcuts.

Attributes Displayed in the Grid Section: AlfaBot and Automated Assistant Positions

Define the following attributes as described for the **Default** attribute. **AlfaBot**, **Automated Assistant Business Function**, **Automated Assistant Cockpit**, **Automated Assistant Editor**, **Automated Assistant Graphic View**, **Automated Assistant Guide Page**, **Automated Assistant Guide View**, **Automated Assistant Guide View**, **Automated Assistant Object View**, **Automated Assistant Report**, **Automated Assistant User Profile**, **Automated Assistant Wizard**:, **Broadcast Message**, **FAQ Bot**, **My Last Event Feedback**, and **User Events Feedback**.

Default

Expand to define the attributes relevant to the size and placement of the automated help assistant that has been defined for all configuration objects:

- Height: Define the height in pixel of the automated help assistant.
- Width: Define the width in pixel of the automated help assistant.
- Window Position: Define the location in the Alfabet user interface where the automated help assistant should be placed when it is open.

Attributes Displayed in the Grid Section: Caption Styling

Attributes Group Caption Font

This attribute allows you to specify the font color and font style for the captions of the Attribute Group interface controls in object cockpits.

Editor Help Control Caption Font

This attribute allows you to specify the font color and font style for the captions displayed in the editor help.

Flow Panel Presentation Object Caption Font

This attribute allows you to specify the font color and font style for the captions of the Presentation Object interface controls embedded in flow panels of object cockpits and guide views. Please note that this configuration will only be applied to the captions of presentation objects in object cockpits if the **Inline Navigation** attribute has been set to False for the Presentation Object interface control.

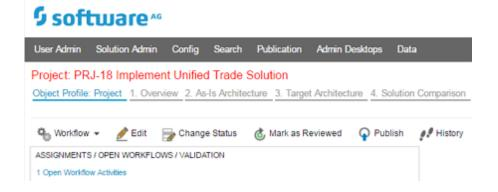
Preview Property Caption Font

This attribute allows you to specify the font color and font style for the captions of the attributes displayed in previews.

Value Control Caption Font

This attribute allows you to specify the font color and font style for the captions of the Value Control interface controls embedded in flow panels of object cockpits.

View Caption Font Color:



View Sub-Caption Font Color



Workspace Caption Font

This attribute allows you to specify the font color and font style for the captions of the workflows displayed in object profiles.

Attributes Displayed in the Grid Section: Cockpits

Cockpit Contained Objects Behavior:

Expand to specify the automatic sizing of the heights of Presentation Object interface controls based on their content displayed. Define the following:

- **Automatically Reduce Height**: Set to True to ensure that views with no data are shrunk and that minimal white space is displayed in the object cockpit.
- Height Difference Threshold (%): Enter a percentage value to specify the minimal height
 difference if the content in page views and configured reports embedded in object cockpits has
 different values. This improves the visualization in that views with marginally different values are
 stretched so that they are consistent in their layout. A minimum height difference of 20% is
 recommended.

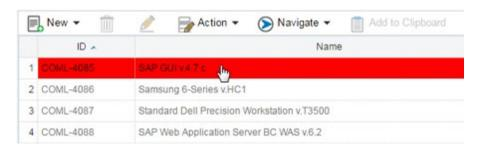
Attributes Displayed in the Grid Section: Dataset Header Design

Dataset Header Skin

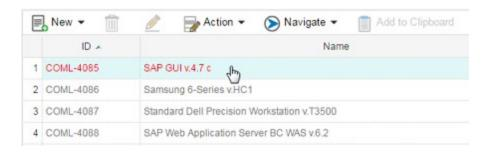
Specify the foreground and background colors for the header row in datasets and Gantt charts. The header specification is applied uniformly across all datasets and Gantt charts in the Alfabet user interface (with the exception of data tables and analytics dashboards).

Attributes Displayed in the Grid Section: Data Rows Highlighting

Hover Background Color



Hover Text Color

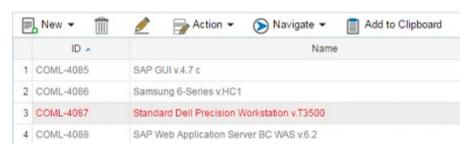


Main Focus Background Color

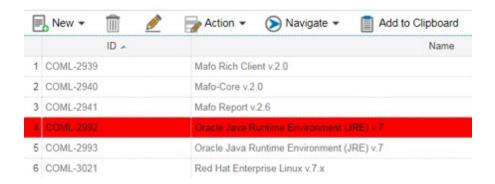
Same as **Hover Background Color** but is activated via keyboard shortcuts rather than them mouse pointer.

Main Focus Text Color

Same as **Hover Text Color** but is activated via keyboard shortcuts rather than them mouse pointer.

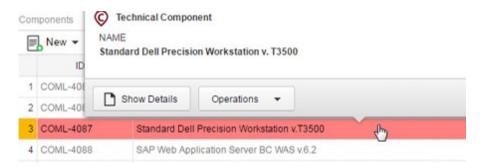


Selection Background Color



Selection Hover Background Color

Please note that the cell displaying the row number will not be colored according to the definition.



Selection Hover Text Color



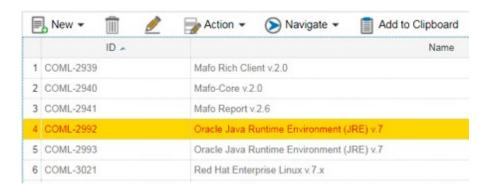
Selection Key Focus Background Color

Same as **Selection Hover Background Color** but is activated via keyboard shortcuts rather than them mouse pointer.

Selection Key Focus Text Color

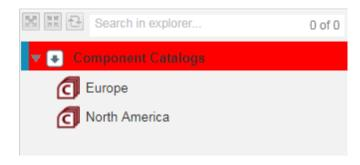
Same as **Selection Hover Text Color** but is activated via keyboard shortcuts rather than them mouse pointer.

Selection Text Color

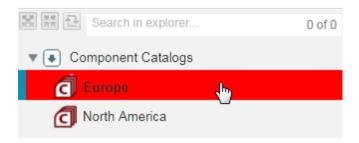


Attributes Displayed in the Grid Section: Explorer Tree

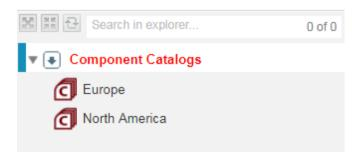
Selected Node Background Color



Selected Node Background Mouse Hover Color



Selected Node Foreground Color



Attributes Displayed in the Grid Section: Floating Presentation Toolbar

Buttons Full Opacity

Select True to turn off the opacity for the floating menus. The default value is False

When set to True:



When set to False:



Attributes Displayed in the Grid Section: Global Control Skins

Common Container Skin

Specify the user interface skin for object cockpits, splash screens, guide views, and console reports. The skin styles allow issues like margins, borders padding, and box shadowing to be specified. Please note that the **Turn GUI Scheme Common Container Skin On for All Flow Panel Cockpits** must be selected on the **Object Views** node to apply the styling.

Common View Controls Skin

Specify the borders and box shadowing for page views.

Primary Button Skin

The primary button is the button that would typically be clicked by the user. For example, in an editor, the primary button is the **OK** button and the secondary button is the **Cancel** button. In a wizard, the primary button is the **Next** button and the secondary button is the **Previous** button.

Specify the visualization of primary buttons in editors to be specified. The new skin styles allow issues like borders, box shadowing, and font color to be specified.

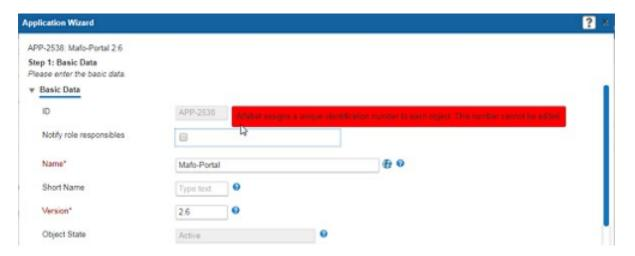
Secondary Button Skin

Specify the visualization of secondary buttons in editors to be specified. The new skin styles allow issues like borders, box shadowing, and font color to be specified. Please note that the "Do not show this message again" button in the broadcast message is considered to be a secondary button.

Attributes Displayed in the Grid Section: Light-Weight Text Pop-Ups

This section allows the **Control Hints Window Skin** attributes which specify the pop-up window displayed when the Help icon is clicked for an interface control in an editor.

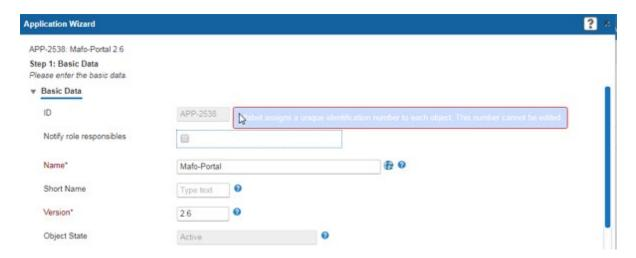
Background Color



Font Color



Window Border Color



Attributes Displayed in the Grid Section: Login Form

Login Alias Name Color

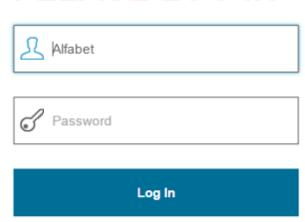


Log In

Alfabet

Login Color: Please Log In

WELCOME PLEASE LOG IN

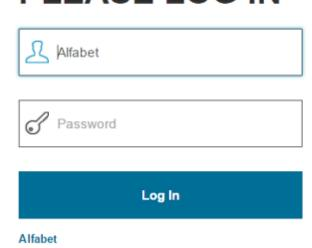


Alfabet 10.13

Alfabet

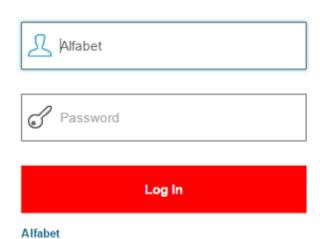
Login Color: Welcome

WELCOME PLEASE LOG IN



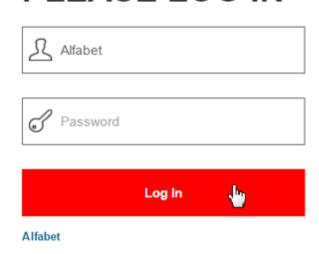
Login Form Button Background Color

WELCOME PLEASE LOG IN



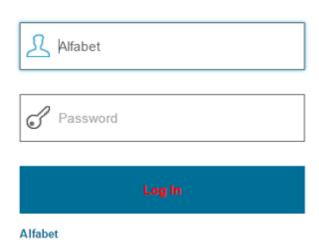
Login Form Button Mouse Hover Background Color

WELCOME PLEASE LOG IN



Login Form Button Text Color

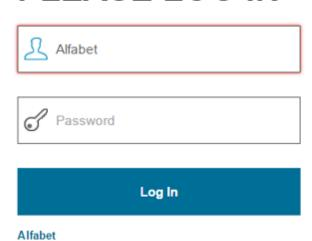
WELCOME PLEASE LOG IN



Login Form Focused Text Field Border Color

Please note that this attribute is particularly relevant to support accessibility to Alfabet functionality and content for users that are required to use keyboard shortcuts.

WELCOME PLEASE LOG IN



Login Form Text Field Border Color

Please note that this attribute is particularly relevant to support accessibility to Alfabet functionality and content for users that are required to use keyboard shortcuts.





Usage Terms Acknowledgement Options

: Expand the **Usage Terms Acknowledgement Options** section to configure a login acknowledgement screen. If configured, users will be mandated to click the acknowledgement button before the actual

content of the Alfabet application is shown. The acknowledgement timestamp will be logged in the database table ALFA USERLOGIN DETAILS. Define the following attributes:

- **Button Text**: Specify a text to be displayed for the acknowledgement button.
- URL: Specify a URL that opens automatically when the user has been authenticated successfully. Enter a valid URL starting with the prefix https://www.orhttp://www.The URL link may contain up to 511 characters.

Attributes Displayed in the Grid Section: Logos

Custom Logo

Click the **Browse** button and select the relevant file type and file that you want to upload and click **OK**. It is recommended that only icons in PNG format are imported to Alfabet. The logo you plan to display in Alfabet may not be larger 36×400 pixels.

Custom Logo Linked to Home

Select True if the user's configured start page should be displayed if the custom logo is clicked. Setting this to True overrides the **Custom Logo URL** attribute.

Custom Logo Location

Specify the location of the header where the custom logo should be displayed.

Custom Logo Tooltip

Enter a short sentence for the tooltip when the user points to the custom logo.

Custom Logo URL

Enter a URL that shall open in the browser when the user clicks the custom logo.

Expiration Page Image

Select an image to display on the page displayed when the user session expires.

Login Page Logo

Select an image to display on the page displayed when the user logins in. Tjhis GUI scheme attribute is relevant for the default GUI scheme and overrides the default logo.

Product Logo Image

Select one of the predefined visualizations of the Alfabet product logo.

Product Logo Linked to Home

Select True if the user's configured start page should be displayed if the product logo is clicked. Setting this to True overrides the **Product Logo URL** attribute.

Product Logo Tooltip

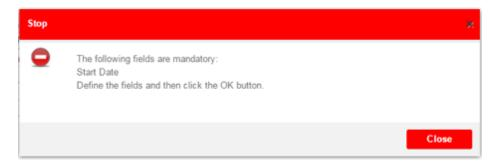
Enter a short sentence for the tooltip when the user points to the Alfabet product logo.

Product Logo URL

Enter a URL that shall open in the browser when the user clicks the Alfabet product logo.

Attributes Displayed in the Grid Section: Message Boxes

Error Dialog Background Color



Error Dialog Foreground Color:



Info Dialog Background Color



Info Dialog Foreground Color



Question Dialog Background Color



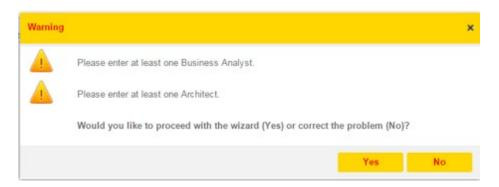
Question Dialog Foreground Color



Warning Dialog Background Color

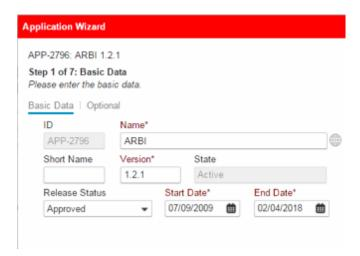


Warning Dialog Foreground Color



Attributes Displayed in the Grid Section: Popup Window

Window Header Background Color



Window Header Foreground Color



Attributes Displayed in the Grid Section: Presentation Gantt

Max. Width Gantt Dataset

Specify the maximum size in pixel of Gantt reports. This is may be particularly relevant for Gantt reports embedded in object cockpits or console reports. The value is applied if one of the rows in the dataset requires more space than what is defined. In this case, a scroll bar will be added to the dataset (potentially in addition to the scroll bar for the timeline section of the Gantt chart). It is recommended that the value is either -1 or no smaller than 300. The default value for the **Max. Width Gantt Dataset** attribute is -1.

Header Style Row

Specify whether object icons or colors shall be displayed in the object column of Gantt charts for all standard views displaying Gantt charts. Select Icon to display the object class icon next to the object name. Select Color to depict the rows with a color-coding that is explained in the legend.

Month Separator Style

Specify the line color, line style, and line width of the monthly demarcations in Gantt charts.

Quarter Separator Style

Specify the line color, line style, and line width of the quarterly demarcations in Gantt charts.

Year Separator Style

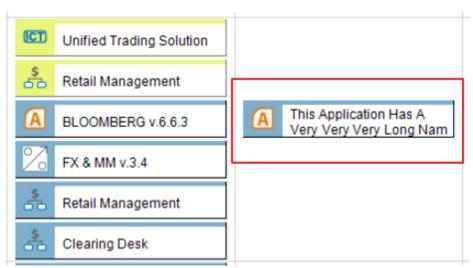
Specify the line color, line style, and line width of the yearly demarcations in Gantt charts.

Attributes Displayed in the Grid Section: Presentation Matrix

Allow Multiline Matrix Item Caption

Select True if matrix captions should be distributed with a linebreak over two lines or select False if matrix captions should be truncated if longer than one line.

For example, when set to ${\tt True}$:



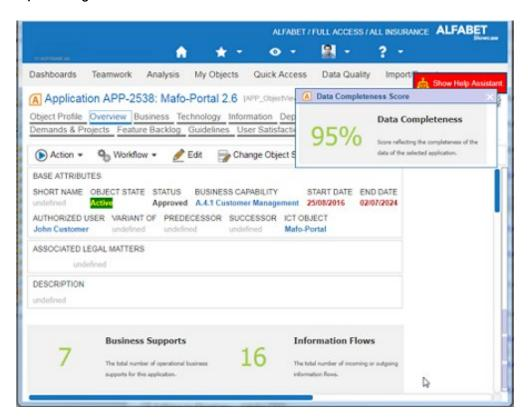
Attributes Displayed in the Grid Section: Secondary Window Skins

The attributes available in the **Secondary Window Skins** section allow you to specify the visualization of the secondary windows for the AlfaBot, FAQ Bot, Feedback Bot, automated assistants, user events feedback, and quality widgets that may be available in the slide-in toolbar in the user interface. The same attributes are available for each type of functionality and therefore will be described below based on the example of automated assistants.

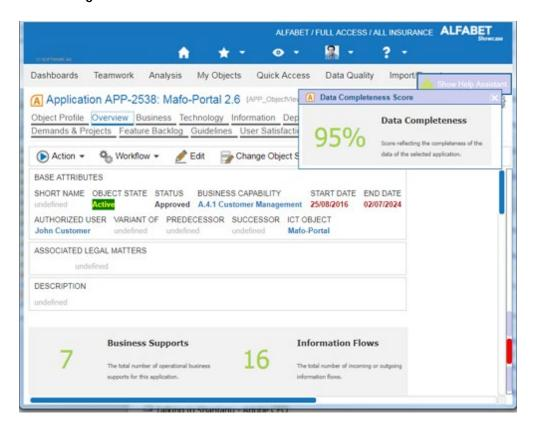
Close Window Button Image

Select the icon that shall be displayed as the Close button in the upper-right corner of the pop-up.

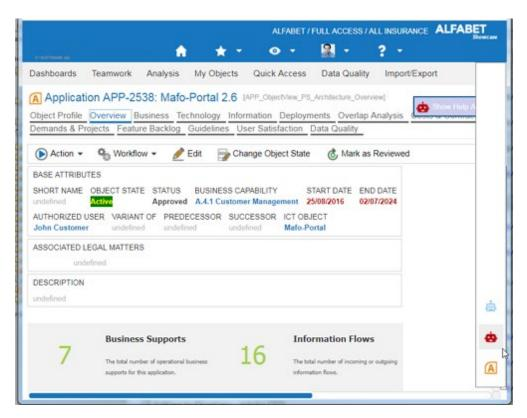
Fly-In Background Color



Notch Background Color



Slide-In Toolbar Button Image



Window Background Color



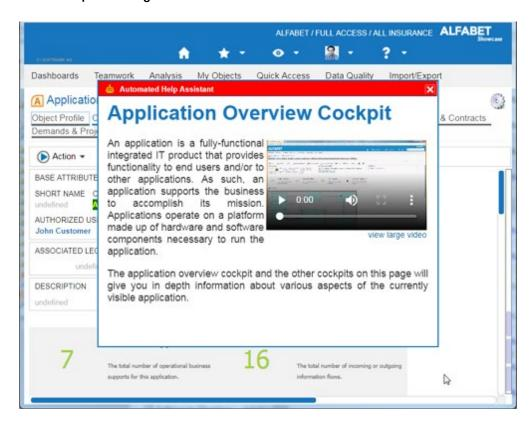
Window Border Color



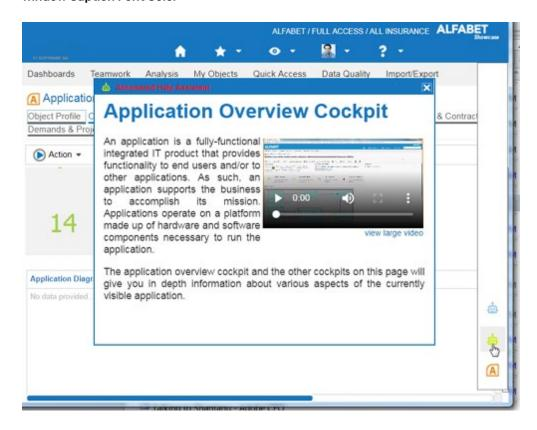
Window Border Width



Window Caption Background Color



Window Caption Font Color



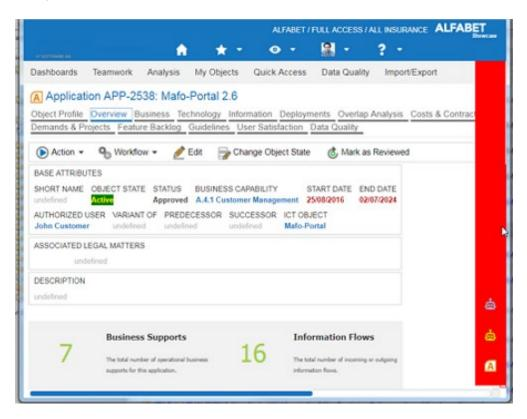
Close Window Button Image



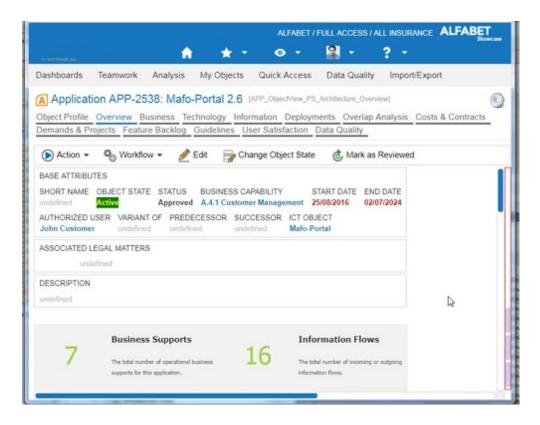
Attributes Displayed in the Grid Section: Slide-In Toolbar

Specify the visualization of the slide-in bar available on the right edge of the user interface which provides various forms of user assistance such as bots, automated assistants, user feedback, and quality widgets.

Background Color

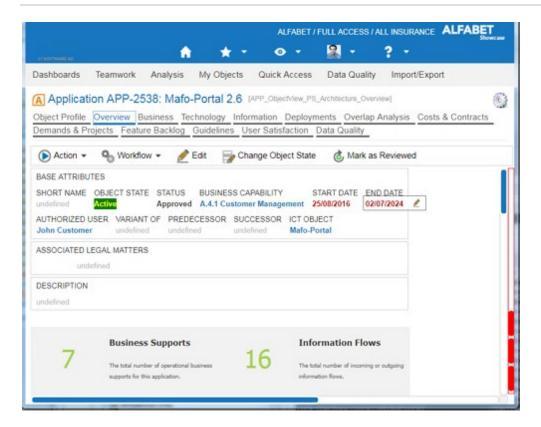


Border Color and Border Width



Show Mode

Select Fixed if the slide-in toolbar including the various icons for user assistance shall be displayed permanently as a static vertical toolbar on the right edge of the screen. Select Slide if the slide-in toolbar shall be activated and visible by moving the mouse to the right edge of the screen. Select Not Shown if the slide-in toolbar shall not be displayed in the user interface. The notches are visible and displayed in red in the image below:



Attributes Displayed in the Grid Section: Toolbars

Object Profile Toolbar Style

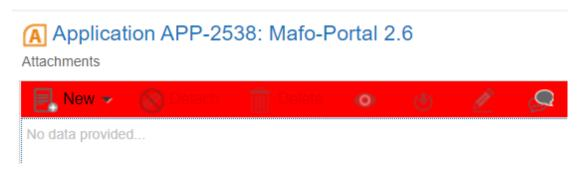
Specify the borders, background color, and grey scaling of images for the toolbar displayed in object views. The **Render Images in Grey Scale** attribute will not apply to Microsoft Internet Explorer.



Presentation Object Toolbar Style

Specify the background color and grey scaling of images for the toolbar displayed in page views and configured reports. Please note that border color and border width cannot be configured for Presentation

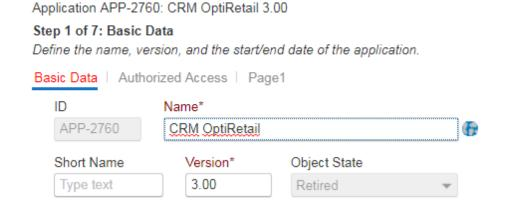
Object interface controls. The **Render Images in Grey Scale** attribute will not apply to Microsoft Internet Explorer



Attributes Displayed in the Grid Section: View Tabs

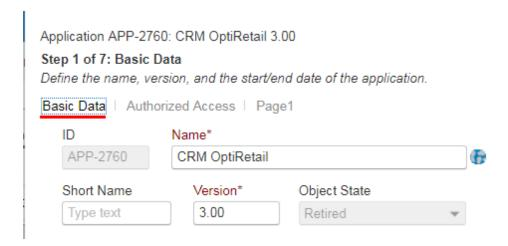
Active View Tab Foreground Color

Specify the foreground color of the tab that has the focus in guide views, editors, or wizards showing tabbed page.



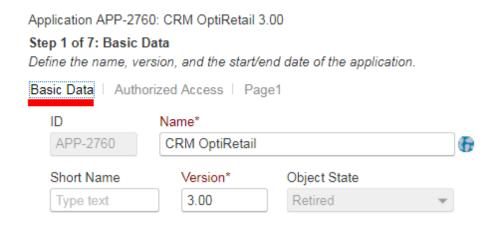
Active View Tab Underline Color

:Specify the underline color of the tab that has the focus in guide views, editors, or wizards showing tabbed page.



Active View Tab Underline Height:

Specify the height of the underline of tab that has the focus in guide views, editors, or wizards showing tabbed page.



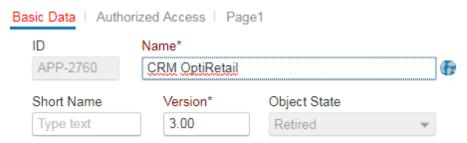
View Tab Foreground Color

Specify the foreground color of tabs that do not have the focus in guide views, editors, or wizards showing tabbed page.

Application APP-2760: CRM OptiRetail 3.00

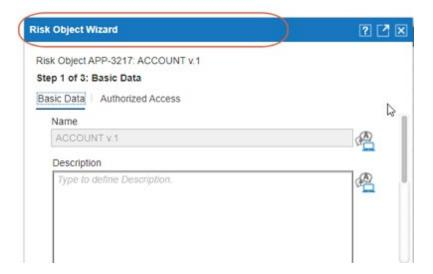
Step 1 of 7: Basic Data

Define the name, version, and the start/end date of the application.



Attributes Displayed in the Grid Section: Windows Caption Styling

Specify styling for **Message Boxes** (system dialogs and user prompts, broadcast messages), **Modal Dialogs** (editors and wizards), and **Secondary Windows** (bots, automated assistants, user feedback, and quality widgets).



Select ClassicWindowsCaption to display a colored header bar at the top.



Select AccentBar to display a colored accent bar on the right edge of the window. The accent bar will be displayed on the left edge if the Alfabet user interface is rendered in Arabic

Chapter 13: Overview of Views Available for Project Management

The following information is available to help you configure the visibility of workspaces and views for projects, project baselines, project scenarios, and project solutions. The following tables will help you to determine which views to hide via the XML object **ObjectViewCustomFilters**. For more information about the configuration of the project management capabilities, see the section **Configuring the Project Management Capability** in the reference manual **Configuring Alfabet with Alfabet Expand**.

Standard Workspaces and Views Available for Projects

The following workspaces and views are displayed in the standard object view available for the object class Project, whereby the **Type** attribute = Project:

	Select	In Order To
	Basic Data	
1	Mandates	Assign the selected object to a mandate.
ŧ	Responsibilities	Define a functional relationship that a user or organization has in relation to the selected object.
	Authorized Deputies	Define the authorized deputies that have deputy responsibility for the selected object.
	Authorized User Groups	Define the authorized user groups for the selected object.

	Select	In Order To
ŧ	Attachments	Attach documents that are relevant to the selected object.
	Dynamic Web Links	Use dynamic Web links that are relevant to the selected object to display complementary information in a separate browser window.
8	Evaluation	Evaluate the selected object by means of calculated indicator values.
	Assignments	Create an assignment for the selected object and assign it to a user.
	Associated Workflows	Displays the workflows and pending activities associated with the selected object.
	Discussion	Initiate a discussion about the selected object as well as contribute to and track the discussion about that object.
	Annotations	Define new notes and view existing notes that have been made about the selected object.
	Issues	Capture issues about the selected object.
	Structure	
*	Project Parent	Assign a project as an ascendant project to the selected project.

	Select	In Order To
ł	Sub-Projects	Define subordinate projects for the selected project.
1	Project Groups	Assign the selected project to an existing project group.
	Measure Types	Assign measure types to provide information about the performance of the object in terms of meeting objectives.
	Project Baselines	
	Project Baselines	Define project baselines for the selected project.
	Project & Project Baseline Comparison Dashboard	View a comparison of the most relevant information about the project and a selected project baseline.
	Project Scenarios	
	Project Scenarios	Design alternative project scenarios for the selected project.
	Project Scenario Merge History	View the history of the project scenarios that have been defined for the selected project.
	Project Comparison Dashboard	View a comparison of how the selected project deviates from another specified project.

	Select	In Order To
	Project Scenario Comparison Dashboard	View a comparison of the most relevant information about the selected project and its project scenarios.
	Finance & Legal	
	Project Buckets	Define the buckets that the project is assigned to as well as the allocation of the project's costs to the buckets.
	Read-Only Cost Types	Assign read-only cost types that may not be edited for the selected object.
ŧ	Business Case	View and define the business case for the selected project.
ŧ	Business Case	View and define the business case for the selected project.
1	Cost Accrual	View and define the requested, budgeted and obligation costs as well as transfer requested costs that have been defined for the project's business case or skill requests.
	Cost Accrual Report	View the sum total of costs for the selected project including the accumulated costs from the business cases of all sub- ordinate projects.
	Business Case Comparison	View a report that compares the costs defined for the business case of the selected project with the aggregated costs defined for the business cases of its sub-projects.

	Select	In Order To
1	Cost Report	View a report displaying the sum of the costs for the business case for the selected project and the sum of the costs of the skill requests of the sub-projects immediately subordinate to the selected project.
ŧ	Cost Centers	Assign cost centers to the selected project.
ŧ	Cash Out Planning	View and edit the cash out plan for the selected project.
1	Benefit Tracking	View and edit the benefits specified for the selected project.
	Contract Deliverables	View and manage all contracts and contract items for which the selected object has been defined as a contract deliverable.
	Contract Deliverables Usage	Define the contract deliverables that are consumed by the selected object.
	Project Alignment	
ŧ	Impacting Value Nodes	Define which value nodes impact the selected object.
1	Input Demands	Create new or add existing demands to a project to indicate the changes that need to be considered when planning the to-be architecture.

	Select	In Order To
	Affecting Policies	View the policies that have been defined to impact the selected object.
	Implemented Policies	View the policies that have been defined to implement the selected object.
	As-Is Architecture Definition	
÷	Affected Architecture	Define and view the architectural scope of the selected project.
	Migrations	Create a new migration for the selected project.
ŧ	Business Support Map Report	View and analyze the prescribed business support map for the selected object.
1	As-Is Architecture Diagram	Design and view a diagram displaying the as-is architecture defined for the selected project.
	ARIS Diagrams	Manage and open links to ARIS diagrams.
	Affected Architecture Analysis	
	Application Contact List	View a list displaying the contact data of all persons with a role defined for the applications associated with the selected object.

	Select	In Order To
ŧ	Application Portfolio	View a portfolio displaying the applications defined in the scope of the selected project.
÷	Application Lifecycle	View the lifecycles of the applications assigned to the selected project.
1	Information Flow Diagram	View a diagram displaying the information flows of all applications associated with the selected object.
	Information Flow Overview	View a report displaying all information flows associated with the selected object.
	Architecture Overlap Report	View a report displaying the architecture elements assigned to the selected project that are also impacted by other projects.
	Project Planning	
1	Project, Skill Request, and Resource Request Time Schedule	View the time schedule of the selected project and its sub-projects as well as their associated skill requests and further refine the project by defining new sub-projects and skill requests.
-	Project, Skill Request, and Resource Request Time Schedule (Gantt)	View the time schedule of the selected project and its sub-projects as well as their associated skill requests and further refine the project by defining new sub-projects and skill requests.
÷	Project Milestones	Define milestones for the selected project and track the planned target dates.

	Select	In Order To
1	Resulting Demands	Define new demands that are a result of the selected project in order to request additional changes to the to-be architecture that have become apparent while defining or implementing the project.
ŧ	Project Deliverables	Define the project deliverables to be delivered by the project. Project deliverables are derived from the to-be architecture of the parent project.
8	Project Dependency	Define the project dependencies between the selected project and other projects of the same project stereotype in a table. A dependency indicates that the completion of another project is a prerequisite for the selected project.
8	Project Dependency Map	Define the project dependencies between the selected project and other projects of the same project stereotype in a matrix view. A dependency indicates that the completion of another project is a prerequisite for the selected project.
	Subordinate Projects Dependency Map	Define the dependencies between the subordinate projects of the selected project and other projects of the same project stereotype as the subordinate project. A dependency indicates that the completion of another project is a prerequisite for the selected project.
	Associated Enterprise Releases	View, analyze and maintain the enterprise releases that the selected object is associated with.
	Providing Organizations	View the organizations configured in skill request templates that can provide a skill as well as define additional organizations that can fulfill the skill requests defined for the selected project.
	Providing Persons	Add persons to the selected project that may be specified to provide the skill for the skill request.

	Select	In Order To
	Project Monitoring	
	Project Evaluation	Define a project evaluation and define or maintain the project's target values, current values, and indicators.
ł	Evaluation History	View the history of the changes made to the indicators in the selected project's project evaluation.
F	Project Tracking Overview Report	View an overview of the selected project's sub-projects as well as the milestones assigned to each project and the indicators defined for the projects.
	Solution Assessment	
1	Business Process Model Solutions	Design alternative solutions for the selected project.
*	Solutions Portfolio	View a portfolio report displaying all solutions assigned to the selected project.
-	Solutions Overview	View an overview of the expected duration and proposed to-be architecture including new and retired objects of each solution defined for the selected project.
	Solution Business Case Comparison	View a report that compares the costs defined for the business case of all solutions defined for the selected project.

	Select	In Order To
	To-Be Architecture Definition	
ŧ	To-Be Architecture	Define and plan the to-be architecture for the selected project.
	Solution Maps and Application Diagrams	Design and view solution diagrams and define solution maps for the selected project.
	Check In To-Be Architecture	View and resolve warnings and conflicts in the proposed to-be architecture and check in the architectural changes to the inventory.
	Projects Business Comparison	View a report displaying which objects in the business architecture including organizations, business functions, business processes, and business data are impacted by the selected project and another project.
	Project Conflict Report	View all architectural conflicts or overlaps that exist between inventory objects and solution objects defined for the selected project and another project.
	Project Overlap by Similar Projects	View projects and their proposed to-be architecture elements that overlap with the selected project in terms of affected architecture elements and understand potential conflicts that may need to be resolved.
	Similar Projects Portfolio	View a portfolio report displaying projects that have at least one architecture element in common with the selected project.

	Select	In Order To
	Similar Projects Gantt	View a Gantt chart displaying projects and their proposed to-be architecture elements that overlap with the selected project in terms of affected architecture elements.
	To-Be Architecture Analysis	
1	Information Flow Diagram	View a diagram displaying the information flows of all applications associated with the selected object.
1	Application Lifecycle	View the lifecycles of the to-be architecture applications proposed in the context of the selected project.
1	Business Support Map Report	View and analyze the prescribed business support map for the selected object.
*	Aggregated Child Project Information Flow Diagram	View a diagram displaying the information flows of all applications associated with the selected object.
1	Aggregated Child Project Application Lifecycle	View the lifecycles of the to-be architecture applications proposed in the context of the child-projects of the selected project.
1	Aggregated Child Project Business Support Map Report	View and analyze the prescribed business support map for the selected object.
	Affected Deployments	View the application deployments that must be realized for the solution objects assigned to the selected project.

	Select	In Order To
	Resource Management	
*	Project Resource Planning	Refine the project execution by specifying the tasks needed to fulfill the skill requests, the organizations or persons needed to provide the skills/resources, and the costs of the requested skills and resources.
	Resource Costs	View the costs of the skills and resources requested for the selected project.
	Resource Time Tracking	View the amount of work that has been done per person on the tasks associated with the skill requests defined for the selected project.
	Affecting Compliance Projects	
	Affecting Compliance Projects	Display the compliance projects impacting the selected object.
	Configured Reports	
	Configured Reports	View and execute the configured reports available to the current user for the selected object class.

Standard Workspaces and Views Available for Project Baselines

The following workspaces and views are displayed in the standard object view available for the object class Project, whereby the **Type** attribute = Baseline:

	Select	In Order To
	Basic Data	
į	Attachments	Attach documents that are relevant to the selected object.
ŧ	Evaluation	Evaluate the selected object by means of calculated indicator values.
	Structure	
ŧ	Sub-Projects	Define subordinate projects for the selected project.
	Measure Types	Assign measure types to provide information about the performance of the object in terms of meeting objectives.
	Project Baselines	
	Project Baseline & Project Comparison Dashboard	View a comparison of how the selected project baseline deviates from the project it was created for.
	Finance & Legal	
	Project Buckets	Define the buckets that the project is assigned to as well as the allocation of the project's costs to the buckets.

	Select	In Order To
	Read-Only Cost Types	Assign read-only cost types that may not be edited for the selected object.
ł	Business Case	View and define the business case for the selected project.
÷	Business Case	View and define the business case for the selected project.
	Cost Accrual Report	View the sum total of costs for the selected project including the accumulated costs from the business cases of all subordinate projects.
	Cost Report	View a report displaying the sum of the costs for the business case for the selected project and the sum of the costs of the skill requests of the sub-projects immediately subordinate to the selected project.
÷	Cost Centers	Assign cost centers to the selected project.
÷	Cash Out Planning	View and edit the cash out plan for the selected project.
ŧ	Benefit Tracking	View and edit the benefits specified for the selected project.
	Project Alignment	

	Select	In Order To
į	Impacting Value Nodes	Define which value nodes impact the selected object.
	As-Is Architecture Definition	
*	Affected Architecture	Define and view the architectural scope of the selected project.
	Project Planning	
į	Project, Skill Request, and Resource Request Time Schedule	View the time schedule of the selected project and its sub-projects as well as their associated skill requests and further refine the project by defining new sub-projects and skill requests.
18	Project, Skill Request, and Resource Request Time Schedule (Gantt)	View the time schedule of the selected project and its sub-projects as well as their associated skill requests and further refine the project by defining new sub-projects and skill requests.
ŧ	Project Milestones	Define milestones for the selected project and track the planned target dates.
	Providing Persons	Add persons to the selected project that may be specified to provide the skill for the skill request.
	To-Be Architecture Definition	

	Select	In Order To
÷	To-Be Architecture	Define and plan the to-be architecture for the selected project.
	Solution Maps and Application Diagrams	Design and view solution diagrams and define solution maps for the selected project.
	To-Be Architecture Analysis	
į	Information Flow Diagram	View a diagram displaying the information flows of all applications associated with the selected object.
÷	Application Lifecycle	View the lifecycles of the to-be architecture applications proposed in the context of the selected project.
*	Business Support Map Report	View and analyze the prescribed business support map for the selected object.
ŧ	Aggregated Child Project Information Flow Diagram	View a diagram displaying the information flows of all applications associated with the selected object.
F	Aggregated Child Project Application Lifecycle	View the lifecycles of the to-be architecture applications proposed in the context of the child-projects of the selected project.
ŧ	Aggregated Child Project Business Support Map Report	View and analyze the prescribed business support map for the selected object.

Select	In Order To
Affected Deployments	View the application deployments that must be realized for the solution objects assigned to the selected project.

Standard Workspaces and Views Available for Project Scenarios

The following workspaces and views are displayed in the standard object view available for the object class Project, whereby the Type attribute = Scenario:

	Select	In Order To
	Basic Data	
ł	Mandates	Assign the selected object to a mandate.
ŧ	Responsibilities	Define a functional relationship that a user or organization has in relation to the selected object.
ŧ	Attachments	Attach documents that are relevant to the selected object.
ŧ	Evaluation	Evaluate the selected object by means of calculated indicator values.

	Select	In Order To
	Structure	
ŧ	Sub-Projects	Define subordinate projects for the selected project.
	Measure Types	Assign measure types to provide information about the performance of the object in terms of meeting objectives.
	Project Scenarios	
	Project Scenario Merge History	View the history of the project scenarios that have been defined for the selected project.
	Project Scenario Comparison Dashboard	View a comparison of the most relevant information about the selected project and its project scenarios.
	Finance & Legal	
	Project Buckets	Define the buckets that the project is assigned to as well as the allocation of the project's costs to the buckets.
	Read-Only Cost Types	Assign read-only cost types that may not be edited for the selected object.
1	Business Case	View and define the business case for the selected project.

	Select	In Order To
ł	Business Case	View and define the business case for the selected project.
-	Cost Report	View a report displaying the sum of the costs for the business case for the selected project and the sum of the costs of the skill requests of the sub-projects immediately subordinate to the selected project.
1	Cash Out Planning	View and edit the cash out plan for the selected project.
÷	Benefit Tracking	View and edit the benefits specified for the selected project.
	Contract Deliverables	View and manage all contracts and contract items for which the selected object has been defined as a contract deliverable.
	Contract Deliverables Usage	Define the contract deliverables that are consumed by the selected object.
	Project Alignment	
ŧ	Impacting Value Nodes	Define which value nodes impact the selected object.
	As-Is Architecture Definition	

	Select	In Order To
ŧ	Affected Architecture	Define and view the architectural scope of the selected project.
	Migrations	Create a new migration for the selected project.
ł	Business Support Map Report	View and analyze the prescribed business support map for the selected object.
ŧ	As-Is Architecture Diagram	Design and view a diagram displaying the as-is architecture defined for the selected project.
	ARIS Diagrams	Manage and open links to ARIS diagrams.
	Affected Architecture Analysis	
	Application Contact List	View a list displaying the contact data of all persons with a role defined for the applications associated with the selected object.
1	Application Portfolio	View a portfolio displaying the applications defined in the scope of the selected project.
1	Application Lifecycle	View the lifecycles of the applications assigned to the selected project.

	Select	In Order To
ŧ	Information Flow Diagram	View a diagram displaying the information flows of all applications associated with the selected object.
	Information Flow Overview	View a report displaying all information flows associated with the selected object.
	Architecture Overlap Report	View a report displaying the architecture elements assigned to the selected project that are also impacted by other projects.
	Project Planning	
ŧ	Project, Skill Request, and Resource Request Time Schedule	View the time schedule of the selected project and its sub-projects as well as their associated skill requests and further refine the project by defining new sub-projects and skill requests.
*	Project, Skill Request, and Resource Request Time Schedule (Gantt)	View the time schedule of the selected project and its sub-projects as well as their associated skill requests and further refine the project by defining new sub-projects and skill requests.
ŧ	Project Milestones	Define milestones for the selected project and track the planned target dates.
1	Resulting Demands	Define new demands that are a result of the selected project in order to request additional changes to the to-be architecture that have become apparent while defining or implementing the project.

	Select	In Order To
i	Project Deliverables	Define the project deliverables to be delivered by the project. Project deliverables are derived from the to-be architecture of the parent project.
	Subordinate Projects Depend- ency Map	Define the dependencies between the subordinate projects of the selected project and other projects of the same project stereotype as the subordinate project. A dependency indicates that the completion of another project is a prerequisite for the selected project.
	Associated Enterprise Releases	View, analyze and maintain the enterprise releases that the selected object is associated with.
	Providing Organizations	View the organizations configured in skill request templates that can provide a skill as well as define additional organizations that can fulfill the skill requests defined for the selected project.
	Providing Persons	Add persons to the selected project that may be specified to provide the skill for the skill request.
	To-Be Architecture Definition	
ŧ	To-Be Architecture	Define and plan the to-be architecture for the selected project.
	Solution Maps and Application Diagrams	Design and view solution diagrams and define solution maps for the selected project.

	Select	In Order To
	Projects Business Comparison	View a report displaying which objects in the business architecture including organizations, business functions, business processes, and business data are impacted by the selected project and another project.
	Project Conflict Report	View all architectural conflicts or overlaps that exist between inventory objects and solution objects defined for the selected project and another project.
	Project Overlap by Similar Projects	View projects and their proposed to-be architecture elements that overlap with the selected project in terms of affected architecture elements and understand potential conflicts that may need to be resolved.
	Similar Projects Portfolio	View a portfolio report displaying projects that have at least one architecture element in common with the selected project.
	Similar Projects Gantt	View a Gantt chart displaying projects and their proposed to-be architecture elements that overlap with the selected project in terms of affected architecture elements.
	To-Be Architecture Analysis	
ŧ	Information Flow Diagram	View a diagram displaying the information flows of all applications associated with the selected object.
1	Application Lifecycle	View the lifecycles of the to-be architecture applications proposed in the context of the selected project.

	Select	In Order To
ŧ	Business Support Map Report	View and analyze the prescribed business support map for the selected object.
ŀ	Aggregated Child Project Information Flow Diagram	View a diagram displaying the information flows of all applications associated with the selected object.
1	Aggregated Child Project Application Lifecycle	View the lifecycles of the to-be architecture applications proposed in the context of the child-projects of the selected project.
1	Aggregated Child Project Business Support Map Report	View and analyze the prescribed business support map for the selected object.
	Affected Deployments	View the application deployments that must be realized for the solution objects assigned to the selected project.
	Configured Reports	
	Configured Reports	View and execute the configured reports available to the current user for the selected object class.

Standard Workspaces and Views Available for Project Solutions

The following workspaces and views are displayed in the standard object view available for the object class Project, whereby the **Type** attribute = Solution:

	Select	In Order To
	Basic Data	
ŧ	Mandates	Assign the selected object to a mandate.
ŧ	Responsibilities	Define a functional relationship that a user or organization has in relation to the selected object.
	Authorized Deputies	Define the authorized deputies that have deputy responsibility for the selected object.
	Authorized User Groups	Define the authorized user groups for the selected object.
ŧ	Attachments	Attach documents that are relevant to the selected object.
	Dynamic Web Links	Use dynamic Web links that are relevant to the selected object to display complementary information in a separate browser window.
ŧ	Evaluation	Evaluate the selected object by means of calculated indicator values.
	Structure	

	Select	In Order To
1	Sub-Projects	Define subordinate projects for the selected project.
	Measure Types	Assign measure types to provide information about the performance of the object in terms of meeting objectives.
	Project Baselines	
	Project Baselines	Define project baselines for the selected project.
	Project & Project Baseline Comparison Dashboard	View a comparison of the most relevant information about the project and a selected project baseline.
	Project Baseline & Project Comparison Dashboard	View a comparison of how the selected project baseline deviates from the project it was created for.
	Project Scenarios	
	Project Scenarios	Design alternative project scenarios for the selected project.
	Project Scenario Merge History	View the history of the project scenarios that have been defined for the selected project.
	Project Comparison Dashboard	View a comparison of how the selected project deviates from another specified project.

	Select	In Order To
	Project Scenario Comparison Dashboard	View a comparison of the most relevant information about the selected project and its project scenarios.
	Finance & Legal	
	Read-Only Cost Types	Assign read-only cost types that may not be edited for the selected object.
ŧ	Business Case	View and define the business case for the selected project.
÷	Business Case	View and define the business case for the selected project.
1	Cost Report	View a report displaying the sum of the costs for the business case for the selected project and the sum of the costs of the skill requests of the sub-projects immediately subordinate to the selected project.
8	Cash Out Planning	View and edit the cash out plan for the selected project.
ŧ	Benefit Tracking	View and edit the benefits specified for the selected project.
	Contract Deliverables	View and manage all contracts and contract items for which the selected object has been defined as a contract deliverable.

	Select	In Order To
	Contract Deliverables Usage	Define the contract deliverables that are consumed by the selected object.
	As-Is Architecture Definition	
}	Affected Architecture	Define and view the architectural scope of the selected project.
	Migrations	Create a new migration for the selected project.
*	Business Support Map Report	View and analyze the prescribed business support map for the selected object.
÷	As-Is Architecture Diagram	Design and view a diagram displaying the as-is architecture defined for the selected project.
	ARIS Diagrams	Manage and open links to ARIS diagrams.
	Affected Architecture Analysis	
	Application Contact List	View a list displaying the contact data of all persons with a role defined for the applications associated with the selected object.

	Select	In Order To
8	Application Portfolio	View a portfolio displaying the applications defined in the scope of the selected project.
ŧ	Application Lifecycle	View the lifecycles of the applications assigned to the selected project.
*	Information Flow Diagram	View a diagram displaying the information flows of all applications associated with the selected object.
	Information Flow Overview	View a report displaying all information flows associated with the selected object.
	Architecture Overlap Report	View a report displaying the architecture elements assigned to the selected project that are also impacted by other projects.
	Project Planning	
•	Project, Skill Request, and Resource Request Time Schedule	View the time schedule of the selected project and its sub-projects as well as their associated skill requests and further refine the project by defining new sub-projects and skill requests.
÷	Project, Skill Request, and Resource Request Time Schedule (Gantt)	View the time schedule of the selected project and its sub-projects as well as their associated skill requests and further refine the project by defining new sub-projects and skill requests.

	Select	In Order To
ł	Resulting Demands	Define new demands that are a result of the selected project in order to request additional changes to the to-be architecture that have become apparent while defining or implementing the project.
1 8	Project Deliverables	Define the project deliverables to be delivered by the project. Project deliverables are derived from the to-be architecture of the parent project.
	Subordinate Projects Depend- ency Map	Define the dependencies between the subordinate projects of the selected project and other projects of the same project stereotype as the subordinate project. A dependency indicates that the completion of another project is a prerequisite for the selected project.
	Associated Enterprise Releases	View, analyze and maintain the enterprise releases that the selected object is associated with.
	Providing Organizations	View the organizations configured in skill request templates that can provide a skill as well as define additional organizations that can fulfill the skill requests defined for the selected project.
	Providing Persons	Add persons to the selected project that may be specified to provide the skill for the skill request.
	Solution Assessment	
1	Business Process Model Solutions	Design alternative solutions for the selected project.

	Select	In Order To
ŧ	Solutions Portfolio	View a portfolio report displaying all solutions assigned to the selected project.
ŀ	Solutions Overview	View an overview of the expected duration and proposed to-be architecture including new and retired objects of each solution defined for the selected project.
Î	Solution Business Case Comparison	View a report that compares the costs defined for the business case of all solutions defined for the selected project.
	To-Be Architecture Definition	
ŧ	To-Be Architecture	Define and plan the to-be architecture for the selected project.
	Solution Maps and Application Diagrams	Design and view solution diagrams and define solution maps for the selected project.
	Projects Business Comparison	View a report displaying which objects in the business architecture including organizations, business functions, business processes, and business data are impacted by the selected project and another project.
	Project Conflict Report	View all architectural conflicts or overlaps that exist between inventory objects and solution objects defined for the selected project and another project.

	Select	In Order To
	Project Overlap by Similar Projects	View projects and their proposed to-be architecture elements that overlap with the selected project in terms of affected architecture elements and understand potential conflicts that may need to be resolved.
	Similar Projects Portfolio	View a portfolio report displaying projects that have at least one architecture element in common with the selected project.
	Similar Projects Gantt	View a Gantt chart displaying projects and their proposed to-be architecture elements that overlap with the selected project in terms of affected architecture elements.
	To-Be Architecture Analysis	
1	Information Flow Diagram	View a diagram displaying the information flows of all applications associated with the selected object.
ŧ	Application Lifecycle	View the lifecycles of the to-be architecture applications proposed in the context of the selected project.
1	Business Support Map Report	View and analyze the prescribed business support map for the selected object.
-	Aggregated Child Project Information Flow Diagram	View a diagram displaying the information flows of all applications associated with the selected object.

	Select	In Order To
8	Aggregated Child Project Application Lifecycle	View the lifecycles of the to-be architecture applications proposed in the context of the child-projects of the selected project.
*	Aggregated Child Project Business Support Map Report	View and analyze the prescribed business support map for the selected object.
	Affected Deployments	View the application deployments that must be realized for the solution objects assigned to the selected project.
	Resource Management	
8	Project Resource Planning	Refine the project execution by specifying the tasks needed to fulfill the skill requests, the organizations or persons needed to provide the skills/resources, and the costs of the requested skills and resources.
	Resource Costs	View the costs of the skills and resources requested for the selected project.
	Resource Time Tracking	View the amount of work that has been done per person on the tasks associated with the skill requests defined for the selected project.
	Affecting Compliance Projects	
	Affecting Compliance Projects	Display the compliance projects impacting the selected object.

	Select	In Order To
_	Configured Reports	
	Configured Reports	View and execute the configured reports available to the current user for the selected object class.

Chapter 14: Overview of Monitored Contexts

Alfabet allows you to monitor modifications that may occur to different aspects or contexts of objects in an object class. Whenever you define an activity monitor or a date monitor, you must define a context to be monitored in the **Monitored Context** field. The table below provides an overview of some monitored contexts potentially available for activity and date monitors as well as a short description of the monitoring activity. The available attributes to monitor will depend on the value specified in the **Monitor Type** attribute of the monitor.



The monitored contexts available for a monitor type are enabled by your solution designer. For more information about configuring monitor templates, see the section *Configuring Monitors* in the reference manual *Configuring Alfabet with Alfabet Expand*.

Monitored Context	Meaning
[class]	Monitors the selected attributes of specified objects.
[class] - Lifecycle	Monitors the selected attributes of the lifecycle phases associated with the specified objects.
[class] - Information Flows	Monitors the selected attributes of the information flows associated with the specified objects.
[class] - Demands	Monitors the selected attributes of the demands associated with the specified objects.
[class] - Projects	Monitors the selected attributes of the projects associated with the specified objects.
[class] - Business Sup- ports	Monitors the selected attributes of the operational business supports associated with the specified objects.
[class] - Business Support - Lifecycle	Monitors the selected attributes of the lifecycle phases associated with the specified objects' business supports.
[class] - Strategic Busi- ness Support	Monitors the selected attributes of the strategic business supports associated with the specified objects.
[class] - Tactical Business Support	Monitors the selected attributes of the tactical business supports associated with the specified objects.

Monitored Context	Meaning
[class] Platform - Compo- nents	Monitors the selected attributes of the standard components associated with the specified objects' platform.
[class] Platform - Stand- ard Platforms	Monitors the selected attributes of the standard platforms associated with the specified objects' platform.

Chapter 15: Workflow Diagram Capability

The following tables provide information about the meaning of the attributes and functionalities available for the workflow diagram capability in Alfabet Expand: For more information about how to configure a workflow diagram, see the section *Making the Workflow Capability Available to the User Community* in the reference manual *Configuring Alfabet with Alfabet Expand*.

- Diagram Menu
- Edit Menu
- View Menu
- Format Menu
- <u>Diagram Property Window</u>

Diagram Menu

Menu Item	Action
Print	Prints the current diagram.
Print Preview	Displays a layout of the diagram for preview.
Print Setup	Opens the dialog box for the print settings.

Edit Menu

Menu Item	Action
Undo	Removes the last action and returns to the previous view. The number of sequential Undo actions is unlimited.
Redo	Recreates the last action that was undone and returns to the previous view.
Cut	Removes the selected diagram element(s) and saves it to a clipboard. If necessary, the diagram element can be pasted somewhere else in the diagram.

Menu Item	Action	
Сору	Copies graphic element(s) to a clipboard. Only graphic elements can be copied in the diagram.	
Paste	Adds selected graphic element(s) saved to the clipboard to a selected location in the d agram.	
Delete	Deletes selected database object(s) or graphic element(s) from the diagram. In the case of a database object, you can choose to either delete the object graphically or delete the database object from the database.	
Copy as Graphics	Allows the copying of a diagram into a Microsoft® Office® environment.	

View Menu

Menu Item	Action
Zoom In	Increases the size of the view.
Zoom Out	Decreases the size of the view.
Fit to Window	Adjusts the diagram to the size of the screen.
Zoom	Calls up the Zoom dialog box in order to define the zoom values.

Format Menu

Menu Item	Option	Action
Align	Adjusts the orie	ntation of the selected object according to the graphic.

Menu Item	Option	Action
Align > Hori- zontal	No change	The currently selected objects will not be changed on the horizontal line.
	Left sides	All selected objects are left-aligned according to the selected object closest to the left edge of the diagram.
	Centers	All selected objects are horizontally centered.
	Right sides	All selected objects are right-aligned according to the selected object closest to the right edge of the diagram.
	Space equally	The distance between the selected objects is equal.
	Center in dia- gram	The selected object will be placed in the middle of the diagram without changing its horizontal line.
Align > Verti- cal	No change	No change should be made to the vertical alignment.
	Tops	All selected objects are top-aligned according to the selected object closest to the top edge of the diagram
	Middles	All selected objects are center-aligned according to average middle axis.
	Bottoms	All selected objects are bottom-aligned according to the selected object closest to the bottom edge of the diagram
	Space equally	The distance between the selected objects is equal.
	Center in dia- gram	The selected object will be placed in the middle of the diagram without changing its vertical line
Size	Adjusts the size of the selected object according to the graphic.	

Menu Item	Option	Action
Size > Width	No change	The width of the currently selected objects will not be changed.
	Shrink to smallest	The width of the selected objects is based on the object smallest in width.
	Grow to larg- est	The width of the selected objects is based on the object largest in width.
	Width	Enter a size in mm to define the width of the selected objects.
Size > Height	No change	The height of the currently selected objects will not be changed.
	Shrink to smallest	The height of the selected objects is based on the object smallest in height.
	Grow to larg- est	The height of the selected objects is based on the object largest in height.
	Height	Enter a size in mm to define the height of the selected objects.

Diagram Property Window

Property	Options	Action
Attrib- utes	Click the + symbol to expand the table and display the attributes defined below.	
	Center Connec- tion	Enter True if the end points of connection items should be determined by the user via the drag-and-drop action. Enter False if the end points of connection items should always be drawn from the center of one diagram object to the center of the other diagram object.
	Draw Grid	Enter True if a grid should be displayed. Enter False if a grid should not be displayed. The grid version can be defined in the attribute Grid Mode .

Property	Options	Action	
		This attribute is only applicable in the context of designing the diagram. The grid is not displayed in the diagram view in Alfabet.	
	Elbowed Connec- tion	Enter True if the connection items (information flows, sequence flows, etc.) should be drawn as an elbow line (with 90° angle). Enter False if the connection items should be created as a straight line.	
	Grid Mode	Enter True if the grid should be displayed as grid lines. Enter False if the grid should be displayed as grid points. This attribute is only applicable in the context of designing the diagram. The grid is not displayed in the diagram view in Alfabet.	
	Hor. Grid Size	Enter an integer to determine the horizontal grid size used in millimeters. This attribute is only applicable in the context of designing the diagram. The grid is not displayed in the diagram view in Alfabet.	
	Rulers	Enter True if a rulers should be displayed. Enter False if rulers should not be displayed. This attribute is only applicable in the context of designing the diagram. The grid is not displayed in the diagram view in Alfabet.	
	Ver. Grid Size	Enter an integer to determine the vertical grid size used in millimeters.	
	View Print Lay- out	Enter True to apply the print layout to the diagram. The margins as well as header/footer are greyed out. Enter False if the print layout should not be applied to the diagram.	
Format		Enter one of the following attributes to determine the paper format to be used as the default for diagrams. Permissible options are: • A4 210x297: Standard A4 paper size • A3 297x420: Standard A3 paper size • A2 420x594: Standard A2 paper size • A1 594x840: Standard A1 paper size • A0 840x1186: Standard A0 paper size • Letter: US Letter paper size (216x279 cm or 8.5x11 in) • Legal: US Legal paper size (216x356 cm or 8.5x14 in)	

Property	Options	Action
		 11x17: US 11x17 paper size (279x432 cm) Custom Format: If you select this format, you must define the Height and Width attributes
Height		Displays the height of the diagram. This field can only be edited if you have defined Custom Format for the Format attribute.
Land- scape		Enter True if the diagram should use the specified paper size in landscape mode. Enter False if the diagram should use the specified paper size in portrait mode.
Lock Toolbox Item		Enter True if the mouse pointer icon should continue to represent the item selected in the toolbar (for example, Application) until a different item is selected in the toolbar. Enter False if the mouse pointer icon should revert back to the pointer tool upon completion of every interaction.
Print At- tributes	Click the + symbol to expand the table and display the attributes defined below.	
	Bottom Margin	Enter an integer to determine the applicable bottom margin in millimeters. This attribute is only applicable in the context of designing the diagram. The grid is not displayed in the diagram view in Alfabet.
	Footer Margin	Enter an integer to determine the applicable footer margin (for example, the margin between the footer and the main diagram) in millimeters. This attribute is only applicable in the context of designing the diagram. The grid is not displayed in the diagram view in Alfabet.
	Header Margin	Enter an integer to determine the applicable header margin (for example, the margin between the header and the main diagram) in millimeters. This attribute is only applicable in the context of designing the diagram. The grid is not displayed in the diagram view in Alfabet.
	Left Mar- gin	Enter an integer to determine the applicable left margin in millimeters. This attribute is only applicable in the context of designing the diagram. The grid is not displayed in the diagram view in Alfabet.

Property	Options	Action	
	Print Physical Mode	Enter True to apply the margin definition to the diagram. The printed image will include all areas that do not belong to the margin definition. Enter False if the margin definition should not be applied to the diagram.	
	Print Scale	Enter an integer to determine the scaling factor that should be applied to the diagram when printing. This attribute lets you shrink a large diagram so that it fits in the print page.	
	Repeat Footer	Enter one of the following attributes to determine how the header should be applied to the various pages of the printed diagram. Options include:	
		 EveryPage: Header is applied to every page of the printed output. ButFirstPage: Header is applied to every but the first page of the printed output. 	
		FirstPage: Header is only applied to the first page of the printed output.	
		None: Header does not apply to the printed output.	
	Repeat Header	Enter one of the following attributes to determine how the footer should be applied to the various pages of the printed diagram. Options include:	
		EveryPage: Footer is applied to every page of the printed output.	
		ButFirstPage: Footer is applied to every but the first page of the printed output.	
		FirstPage: Footer is only applied to the first page of the printed output.	
		None: Footer does not apply to the printed output.	
	Right	Enter an integer to determine the applicable right margin in millimeters.	
	Margin	This attribute is only applicable in the context of designing the diagram. The grid is not displayed in the diagram view in Alfabet.	
	Top Mar-	Enter an integer to determine the applicable top margin in millimeters.	
	gin	This attribute is only applicable in the context of designing the diagram. The grid is not displayed in the diagram view in Alfabet.	
Width		Displays the width of the diagram. This field can only be edited if you have defined Custom Format for the Format attribute.	

ī

Index

access permission object class inheritance	73
acknowledgement	, 5
login	307
ActivationEmailNewPassword	213
ActivationEmailURLLink	213
Active View Tab Foreground Color	322
Active View Tab Underline Color	322
Active View Tab Underline Height	323
activity monitor monitored context	360
Alfabot	
Intent Style	279
Options Style	279
AlfaBot poisiton	295
skin configuration	314
AlfaDocCategory	159
Allow Multiline Matrix Item Caption	313
AppGroupType .	161
Application Font	279
Application Font Fallback	279
application group types	161
ASMT_ORG_Application	260
ASMT_ORG_Artifact	268
ASMT_ORG_BusinessProcess	261
ASMT_ORG_Change	269
ASMT_ORG_Demand	261
ASMT_ORG_Goal	262
ASMT_ORG_ICTObject	263
ASMT_ORG_Map	263
ASMT_0RG_MarketProduct	264
ASMT_ORG_Organization	264
ASMT_0RG_Project	265
ASMT_0RG_Solution	266
ASMT_ORG_Strategic_TacticalBS	267
ASMT_ORG_Strategy	266
ASMT_ORG_VirtualOrganization	267

ASMT_PROC_Application	270, 275
ASMT_PROC_BusinessProcess	271
ASMT_PROC_Change	276
ASMT_PROC_Component	272
ASMT_PROC_Demand	272
ASMT_PROC_Map	273
ASMT_PROC_Organization	274
ASMT_PROC_Project	274
ASMT_PROC_Strategic_TacticalBS	275
assignment	
object classes	73
AssignmentNew	215
AssignmentNoteCreated	216
AssignmentReassigned	217
AssignmentReminderNotification	218
AssignmentsReturned	219
AssignmentStatusChanged	220
attachment	
configuring document category	159
attributes	
text templates	209
Attributes Group Caption Font	296
audit	
configurable object classes	73
Automated Assistant	
skin configuration	314
automated help assistant	
height	295
position width	295 295
Automatically Reduce Height	297
barrier-free	277
explorers	300
login page	304
menu buttons	291
mouse over	289
select action color	289
TAB key tabs	288 322
tabs tabular dataset	298
user interface	278
Bookmark menu button	292
Bookmarks for Current View menu button	292

broadcast message button	302
broadcast message window	
position	295
business data attribute	
cardinality	161
type	161
BusinessDataAttributeCardinality	161
BusinessDataAttributeType	161
Button Background Color Drop-Down	291
button color	291
Button Image	
Bookmark	292
Bookmarks for Current View	292
Designers	292
Help	292
Home	292
Meta-Model	292
User	292
button opacity	301
Buttons Full Opacity	301
capability	
object class	9
package	9
category	450
configuring for documents	159
Center Connection	365
Chart Views button	
content	205
class key	129
classification of demand	163
Close Window Button Image	314
Cockpit Contained Objects Behavior	297
Collapsable Group Box Caption Font Color	280
Collapsable Group Box Frame Font Color	280
color	

button	278
dataset header	297
dataset rows	298
editor field help	302
explorers	300
Gantt chart header	297
interface element	278
login page	304
message boxes	309
mouse over	289
popup windows tabs	312 322
user interface	279
Common Container Skin	301
Common View Controls Skin	301
	301
compliance configuring damage potential enum	166
configuring probability enum	166
component test result	161
component test type	161
ComponentTestResult	161
ComponentTestType	161
configured report	
chart views	205
navigation object classes	73
standard report views	205
connection	
in workflow diagram	365
ConsistencyMonitorDefault	248
ConsistencyMonitorMail	249
contract deliverable unit	161
ContractDeliverableUnit	161
ContractDependencyType	162
ContractPaymentType	162
Control Hints Window Skin	302
custom diagram view type	162
custom logo	308
CustomDiagramViewType	162
damage potential	
configuring enum	166
data retention policy	

access 162 archival rule 163 encryption level 163 retention time 163 storage 163 dataset visualization 298 dataset header color 297 date monitor monitored context 360 DemandClassification 163 DemandPriority 163 dependency type 162 deputy available object classes 73 Designers menu button 292 diagram selection handles 291 diagram groperty menu workflow diagram capability 362 diagram groperty menu workflow diagram capability 365 diagram view type custom 162 discussion group configurable object classes 73 DiscussionGroupType 164 document available object classes 73 document category 159 DomainType 164 Draw Grid 365 Drop-Down Sign Image 292 DRP_Access 162 DRP_EncryptionLevel 163 DRP_Etorage 163 DRP_Storage 163 DRP_Time 163 DRC_ContributionNotification 243 Edit button 171			
encryption level retention time 163 retention time 163 storage 163	access	162	
retention time 163 storage 163 dataset visualization 298 dataset visualization 298 dataset header color 297 date monitor monitored context 360 DemandClassification 163 DemandPriority 163 dependency type 162 deputy available object classes 73 Designers menu button 292 diagram selection handles 291 diagram menu workflow diagram capability 362 diagram property menu workflow diagram capability 365 diagram view type custom 162 discussion group configurable object classes 73 DiscussionGroupType 164 document available object classes 73 document category 159 DomainType 164 Draw Grid 365 Drop-Down Sign Image 292 DRP_Access 162 DRP_ArchivalRule 163 DRP_EncryptionLevel 163 DRP_EncryptionLevel 163 DRP_Storage 163 DRP_Time 163 DSC_ActivationStandard 244 DSC_ContributionNotification 243 Institute 164 dosc.	archival rule	163	
storage 163 dataset visualization 298 dataset header 297 color 297 date monitor 360 DemandClassification 163 DemandPriority 163 dependency type 162 deputy 402 available object classes 73 Designers menu button 292 diagram 291 diagram menu 291 workflow diagram capability 362 diagram property menu 365 workflow diagram capability 365 diagram view type 202 custom 162 discussion group 201 configurable object classes 73 DiscussionGroupType 164 document 301 available object classes 73 document category 159 DomainType 164 Draw Grid 365 Drop-Down Sign Image 292 DRP_Access			
dataset visualization 298 dataset header color 297 date monitor monitored context 360 DemandClassification 163 DemandPriority 163 dependency type 162 deputy available object classes 73 Designers menu button 292 diagram selection handles 291 diagram menu workflow diagram capability 362 diagram view type custom 162 discussion group configurable object classes 73 DiscussionGroupType 164 document available object classes 73 document category 159 DomainType 164 Draw Grid 365 Drop-Down Sign Image 292 DRP_Access 162 DRP_Acress 163 DRP_EncryptionLevel 163 DRP_Storage 163 DRP_Time 163 DSC_ActivationStandard 242 DSC_ContributionNotification 243			
visualization 298 dataset header 297 color 297 date monitor 360 DemandClassification 163 DemandPriority 163 dependency type 162 deputy 362 available object classes 73 Designers menu button 292 diagram 291 diagram menu 362 workflow diagram capability 362 diagram property menu 365 workflow diagram capability 365 diagram view type 20 custom 162 discussion group 20 configurable object classes 73 DiscussionGroupType 164 document 30 available object classes 73 document category 159 DomainType 164 Draw Grid 365 Drop-Down Sign Image 292 DRP_Access 162 DRP_ArchivalRule 163		163	
dataset header		200	
color 297 date monitor 360 DemandClassification 163 DemandPriority 163 dependency type 162 deputy 462 deputy 362 available object classes 73 Designers menu button 292 diagram 291 diagram menu 362 workflow diagram capability 365 diagram property menu 365 workflow diagram capability 365 diagram view type 365 custom 162 discussion group 365 configurable object classes 73 DiscussionGroupType 164 document 400 available object classes 73 document category 159 DomainType 164 Draw Grid 365 Drop-Down Sign Image 292 DRP_Access 162 DRP_Access 162 DRP_ActivialRule 163 <td></td> <td>298</td> <td></td>		298	
date monitor 360 DemandClassification 163 DemandPriority 163 dependency type 162 deputy 360 available object classes 73 Designers menu button 292 diagram 291 diagram menu 362 workflow diagram capability 365 diagram view type 365 custom 162 discussion group 365 configurable object classes 73 DiscussionGroupType 164 document available object classes document category 159 DomainType 164 Draw Grid 365 Drop-Down Sign Image 292 DRP_Access 162 DRP_Access 162 DRP_ArchivalRule 163 DRP_Estorage 163 DRP_Storage 163 DRP_Time 163 DRC_ContributionNotification 243		207	
monitored context 360 DemandClassification 163 DemandPriority 163 dependency type 162 deputy 362 available object classes 73 Designers menu button 292 diagram 291 diagram menu 362 workflow diagram capability 365 diagram view type 365 custom 162 discussion group 365 configurable object classes 73 DiscussionGroupType 164 document available object classes 73 document category 159 DomainType 164 Draw Grid 365 Drop-Down Sign Image 292 DRP_Access 162 DRP_EncryptionLevel 163 DRP_Estorage 163 DRP_Time 163 DSC_ActivationStandard 242 DSC_ContributionNotification 243		271	
DemandClassification 163 DemandPriority 163 dependency type 162 deputy 3 available object classes 73 Designers menu button 292 diagram selection handles 291 diagram menu 362 workflow diagram capability 365 diagram property menu 365 workflow diagram capability 365 diagram view type 2 custom 162 discussion group 2 configurable object classes 73 DiscussionGroupType 164 document available object classes document category 159 DomainType 164 Draw Grid 365 Drop-Down Sign Image 292 DRP_Access 162 DRP_EncryptionLevel 163 DRP_Estorage 163 DRP_Time 163 DSC_ActivationStandard 242 DSC_ContributionNotification 243 <td></td> <td>360</td> <td></td>		360	
DemandPriority 163 dependency type 162 deputy available object classes 73 Designers menu button 292 diagram selection handles 291 diagram menu selection handles 291 diagram menu workflow diagram capability 362 diagram property menu workflow diagram capability 365 diagram view type custom 162 custom 162 discussion group configurable object classes 73 DiscussionGroupType 164 document available object classes 73 document category 159 DomainType 164 Draw Grid 365 Drop-Down Sign Image 292 DRP_Access 162 DRP_Access 162 DRP_ArchivalRule 163 DRP_EncryptionLevel 163 DRP_Storage 163 DRP_Time 163 DRP_Time 163 DRP_Time 163 DSC_ActivationStandard 242 DSC_ContributionNotification			
dependency type 162 deputy available object classes 73 Designers menu button 292 diagram 291 selection handles 291 diagram menu workflow diagram capability 362 diagram property menu workflow diagram capability 365 diagram view type 162 162 custom 162 163 discussion group 201 164 configurable object classes 73 164 document available object classes 73 document category 159 164 Draw Grid 365 5 Drop-Down Sign Image 292 292 DRP_Access 162 202 DRP_ArchivalRule 163 203 DRP_EncryptionLevel 163 203 DRP_Storage 163 203 DRP_Time 163 204 DSC_ActivationStandard 242 242 DSC_ContributionNotification 243			
deputy available object classes Designers menu button 292 diagram selection handles selection handles diagram menu workflow diagram capability diagram property menu workflow diagram capability diagram view type custom discussion group configurable object classes 73 DiscussionGroupType document available object classes 73 document category DomainType Draw Grid Draw Grid Dray Grid DRP_Access 162 DRP_Access 162 DRP_ArchivalRule DRP_EncryptionLevel DRP_Storage 163 DRP_Time 163 DSC_ActivationStandard DSC_ContributionNotification 243	•		
available object classes 73 Designers menu button 292 diagram selection handles 291 diagram menu workflow diagram capability 362 diagram property menu workflow diagram capability 365 diagram view type custom 162 discussion group configurable object classes 73 DiscussionGroupType 164 document available object classes 73 document category 159 DomainType 164 Draw Grid 365 Drop-Down Sign Image 292 DRP_Access 162 DRP_ArchivalRule 163 DRP_EncryptionLevel 163 DRP_Storage 163 DRP_Time 163 DSC_ActivationStandard 242 DSC_ContributionNotification 243		102	
Designers menu button 292 diagram 291 selection handles 291 diagram menu 362 workflow diagram capability 365 diagram property menu 365 workflow diagram capability 365 diagram view type 162 custom 162 discussion group 201 configurable object classes 73 DiscussionGroupType 164 document available object classes vaailable object classes 73 document category 159 DomainType 164 Draw Grid 365 Drop-Down Sign Image 292 DRP_Access 162 DRP_ArchivalRule 163 DRP_EncryptionLevel 163 DRP_Storage 163 DRP_Time 163 DSC_ActivationStandard 242 DSC_ContributionNotification 243		77	
diagram 291 diagram menu 362 workflow diagram capability 362 diagram property menu 365 workflow diagram capability 365 diagram view type 162 custom 162 discussion group 73 configurable object classes 73 DiscussionGroupType 164 document available object classes document category 159 DomainType 164 Draw Grid 365 Drop-Down Sign Image 292 DRP_Access 162 DRP_ArchivalRule 163 DRP_EncryptionLevel 163 DRP_Storage 163 DRP_Time 163 DSC_ActivationStandard 242 DSC_ContributionNotification 243			
selection handles 291 diagram menu 362 workflow diagram capability 362 diagram property menu 365 workflow diagram capability 365 diagram view type 162 custom 162 discussion group 73 configurable object classes 73 DiscussionGroupType 164 document available object classes document category 159 DomainType 164 Draw Grid 365 Drop-Down Sign Image 292 DRP_Access 162 DRP_ArchivalRule 163 DRP_EncryptionLevel 163 DRP_Storage 163 DRP_Time 163 DSC_ActivationStandard 242 DSC_ContributionNotification 243		292	
diagram menu workflow diagram capability diagram property menu workflow diagram capability 365 diagram view type custom 162 discussion group configurable object classes 73 DiscussionGroupType document available object classes 73 document category 159 DomainType 164 Draw Grid 365 Drop-Down Sign Image DRP_Access 162 DRP_ArchivalRule DRP_EncryptionLevel 163 DRP_Storage 163 DRP_Time 163 DSC_ActivationStandard DSC_ContributionNotification 243	-	201	
workflow diagram capability 362 diagram property menu 365 workflow diagram capability 365 diagram view type 162 custom 162 discussion group 73 configurable object classes 73 DiscussionGroupType 164 document 30 available object classes 73 document category 159 DomainType 164 Draw Grid 365 Drop-Down Sign Image 292 DRP_Access 162 DRP_ArchivalRule 163 DRP_EncryptionLevel 163 DRP_Storage 163 DRP_Time 163 DSC_ActivationStandard 242 DSC_ContributionNotification 243		271	
diagram property menu workflow diagram capability diagram view type custom 162 discussion group configurable object classes 73 DiscussionGroupType 164 document available object classes 73 document category 159 DomainType 164 Draw Grid 365 Drop-Down Sign Image 292 DRP_Access 162 DRP_ArchivalRule 163 DRP_EncryptionLevel 163 DRP_Storage 163 DRP_Time 163 DSC_ActivationStandard 242 DSC_ContributionNotification 243		362	
workflow diagram capability 365 diagram view type 162 custom 162 discussion group 73 configurable object classes 73 DiscussionGroupType 164 document 365 available object classes 73 document category 159 DomainType 164 Draw Grid 365 Drop-Down Sign Image 292 DRP_Access 162 DRP_ArchivalRule 163 DRP_EncryptionLevel 163 DRP_Storage 163 DRP_Time 163 DSC_ActivationStandard 242 DSC_ContributionNotification 243		002	
diagram view type custom 162 discussion group configurable object classes 73 DiscussionGroupType 164 document available object classes 73 document category 159 DomainType 164 Draw Grid 365 Drop-Down Sign Image 292 DRP_Access 162 DRP_ArchivalRule 163 DRP_EncryptionLevel 163 DRP_Storage 163 DRP_Time 163 DSC_ActivationStandard 242 DSC_ContributionNotification 243		365	
custom 162 discussion group 73 configurable object classes 73 DiscussionGroupType 164 document 73 document category 159 DomainType 164 Draw Grid 365 Drop-Down Sign Image 292 DRP_Access 162 DRP_ArchivalRule 163 DRP_EncryptionLevel 163 DRP_Storage 163 DRP_Time 163 DSC_ActivationStandard 242 DSC_ContributionNotification 243			
configurable object classes DiscussionGroupType document available object classes 73 document category 159 DomainType 164 Draw Grid 365 Drop-Down Sign Image 292 DRP_Access 162 DRP_ArchivalRule 163 DRP_EncryptionLevel 163 DRP_Storage 163 DRP_Time 163 DSC_ActivationStandard DSC_ContributionNotification 73 164 Additional contents and an application and appl		162	
configurable object classes DiscussionGroupType document available object classes 73 document category 159 DomainType 164 Draw Grid 365 Drop-Down Sign Image 292 DRP_Access 162 DRP_ArchivalRule 163 DRP_EncryptionLevel 163 DRP_Storage 163 DRP_Time 163 DSC_ActivationStandard DSC_ContributionNotification 73 164 Additional contents and an application and appl	discussion group		
document available object classes 73 document category 159 DomainType 164 Draw Grid 365 Drop-Down Sign Image 292 DRP_Access 162 DRP_ArchivalRule 163 DRP_EncryptionLevel 163 DRP_Storage 163 DRP_Time 163 DSC_ActivationStandard 242 DSC_ContributionNotification 243		73	
available object classes document category DomainType 164 Draw Grid 365 Drop-Down Sign Image 292 DRP_Access 162 DRP_ArchivalRule 163 DRP_EncryptionLevel 163 DRP_Storage 163 DRP_Time 163 DSC_ActivationStandard 242 DSC_ContributionNotification 159 164 165 365 166 365 162 163 163 163 163 163 163 164 165 165 165 165 165 165 165	DiscussionGroupType	164	
document category 159 DomainType 164 Draw Grid 365 Drop-Down Sign Image 292 DRP_Access 162 DRP_ArchivalRule 163 DRP_EncryptionLevel 163 DRP_Storage 163 DRP_Time 163 DSC_ActivationStandard 242 DSC_ContributionNotification 243	document		
DomainType 164 Draw Grid 365 Drop-Down Sign Image 292 DRP_Access 162 DRP_ArchivalRule 163 DRP_EncryptionLevel 163 DRP_Storage 163 DRP_Time 163 DSC_ActivationStandard 242 DSC_ContributionNotification 243	available object classes	73	
Draw Grid 365 Drop-Down Sign Image 292 DRP_Access 162 DRP_ArchivalRule 163 DRP_EncryptionLevel 163 DRP_Storage 163 DRP_Time 163 DSC_ActivationStandard 242 DSC_ContributionNotification 243	document category	159	
Drop-Down Sign Image 292 DRP_Access 162 DRP_ArchivalRule 163 DRP_EncryptionLevel 163 DRP_Storage 163 DRP_Time 163 DSC_ActivationStandard 242 DSC_ContributionNotification 243	DomainType	164	
DRP_Access 162 DRP_ArchivalRule 163 DRP_EncryptionLevel 163 DRP_Storage 163 DRP_Time 163 DSC_ActivationStandard 242 DSC_ContributionNotification 243	Draw Grid	365	
DRP_ArchivalRule 163 DRP_EncryptionLevel 163 DRP_Storage 163 DRP_Time 163 DSC_ActivationStandard 242 DSC_ContributionNotification 243	Drop-Down Sign Image	292	
DRP_EncryptionLevel 163 DRP_Storage 163 DRP_Time 163 DSC_ActivationStandard 242 DSC_ContributionNotification 243	DRP_Access	162	
DRP_Storage 163 DRP_Time 163 DSC_ActivationStandard 242 DSC_ContributionNotification 243	DRP_ArchivalRule	163	
DRP_Time 163 DSC_ActivationStandard 242 DSC_ContributionNotification 243	DRP_EncryptionLevel	163	
DRP_Time 163 DSC_ActivationStandard 242 DSC_ContributionNotification 243	DRP_Storage	163	
DSC_ActivationStandard 242 DSC_ContributionNotification 243	-	163	
DSC_ContributionNotification 243		242	
	Edit button	171	

edit menu workflow diagram capability	362
	302
editor preconfigured for page ivew	171
editor field help	.,,
color	302
font	302
Editor Help Control Caption Font	296
Editor Rendering Options	279
editor tab	
barrier-free	322
Elbowed Connection	366
email notification	209
EnvironmentDefClasses	164
Error Dialog Background Color	309
Error Dialog Foreground Color	310
Expiration Page Image	308
explorer	
barrier-free	300
visualization	300
FAQ Bot	
position	295
skin configuration	314
feedback bot	
skin configuration	314
Feedback_ContactUs_Type	
enumeration	167
FeedbackBot_ContactForm	257
FeedbackBot_SpecificFeedback	257
floating toolbar	
opacity	301
Flow Panel Presentation Object Caption Font	296
Fly-In Background	314
Focus Background Color	282
Focus Foreground Color	282
Focus Outline Color	283
Focus Outline Line Style	283
Focus Outline Line Width	283
font	
editor field help	302
user interface	279
Format	366

format menu	
workflow diagram capability	363
full-text search	77
configurable object classes	73
Gantt chart header	207
color	297
Global Search Style	292
grid in workflow diagram	365
Grid Mode	366
	300
GUI scheme in-line editing	286
	200
guide view tab barrier-free	322
Help button	292
	2/2
history tracking configurable object classes	73
Home menu	292
Hor, Grid Size	366
Hover Background Color	298
Hover Text Color	298
ICT object request clasification	144
configuring enum	166
ICT object request object type configuring enum	166
	100
ICT object request priority configuring enum	166
Info Dialog Background Color	310
Info Dialog Foreground Color	310
info message color	309
	307
in-line editing GUI scheme	286
interface	200
color	279
font	279
Interface Control Hint Icon	280
interface element	
color	278
ITMapNoteCreated	245
landscape	367
lifecycle definition	

configurable object classes	73
Link Foreground Color	284
Lock Toolbox Item	367
login	
acknowledgement	307
usage terms	307
Login Alias Name Color	304
Login Color	
Please Log In	304
Welcome	305
login page	
color	304
main Focus Text Color	298
mandate	
configurable object classes	73
matrix	
selection handles	291
Max. Width Gantt Dataset	312
menu	
workflow diagram capability	362
Menu Item Image	
Create Bookmarks	293
Edit Splash Screen	293
Mail Express View	293
Show Bookmarks	293
Meta-Model menu button	292
monitored context	360
MonitorObjectChanged	252
MonitorObjectCountdownReview	253
MonitorObjectDateAlert	254
MonitorObjectNotChanged	255
mouse over	
color	289
My Last Event Feedback	
position	295
Navigate button	171
navigation	
from page view	171
Navigation Menu Background Color	284
Navigation Menu Boundary Line Color	284
Navigation Menu Boundary Line Width	284
Navigation Menu Foreground Color	285

Navigation Menu Mouse Over Foreground Color	285
Navigation Menu Top Item Background Color Drop-Down Shown	285
Navigation Menu Top Item Foreground Color Drop-Down Shown	285
Notch Background	315
notification	
text template attributes	209
NotificationMonitorDefault	251
object class	
assignment	73
capability	9
chart views	205
class key	129
deputy discussion	73 73
document	73 73
history tracking	73
inherits access rights	73
lifecycle	73
mandate	73
navigable from report	73
object state	73
release status	73
searchable	73
standard reports	205 73
stereotype uer group	73 73
uniqueness constraints	129
web link	73
wizard	73
workflow base class	73
object state	
configurable object classes	73
ObjectChangeDefaultResponsible	277
OperationParameterType	165
page view	
preconfigured editor	171
preconfigured navigation	171
Panel Background Color	293
Panel Foreground Color	294
payment type	162
PersonAvailabilityState	165
Placeholders Text Color	285
Preserve Layout in Group Boxes	280
Prevent In-Line Editing in Object Views	

GUI scheme	286	
Preview Property Caption Font	296	
Primary Application Font Color	286	
Primary Button Skin	302	
PrincipleType	165	
Print Attributes	367	
Print Physical Mode	368	
Print Scale	368	
priority of demand	163	
PRJG_Type	165	
Probability	166	
product logo	308	
project group type		
configuring	165	
ProjectDependencyType	165	
protected enumeration		

AlfaDocCategory	159
AppGroupType	161
BusinessDataAttributeCardinality	161
BusinessDataAttributeType	161
ComponentTestResult	161
ComponentTestType	161
ContractDeliverableUnit	161
ContractDependencyType	162
ContractPaymentType	162
CustomDiagramViewType	162
DemandClassification	163
DemandPriority	163
DiscussionGroupType	164
DomainType	164
DRP_Access	162
DRP_ArchivalRule	163
DRP_EncryptionLevel	163
DRP_Storage	163
DRP_Time	163
EnvironmentDefClasses	164
Feedback_ContactUs_Type	167
OperationParameterType	165
PersonAvailabilityState	165
PrincipleType	165
PRJG_Type	165
Probability	166
ProjectDependencyType	165
RQICTO_Classification	166
RQICTO_Priority	166
RQICTO_RequestedObjectTypes	166
ServiceProductGroupType	166
TimeSeriesGroup	167
quality widget	
skin configuration	314
Question Dialog Background Color	310
Question Dialog Foreground Color	311
release status	
configurable object classes	73
request ICT object classification	
configuring enum	166
request ICT object object type	
configuring enum	166
request ICT object priority	
configuring enum	166
RQICTO_Classification	166
RQICTO_Priority	166
ngio i o_i none,	100

RQICTO_RequestedObjectTypes	166
Rulers	366
Scrollbar Thumb Color	287
search	
configurable object classes	73
Search Field Background Color	292
Search Field Border Color	292
Search Field Foreground Color	292
Search Field Icon	292
Secondary Application Font Color	287
Secondary Button Skin	302
Secondary Window Skins	314
Selected Node Background Color	300
Selection Background Color	299
Selection Key Focus Background Color	299
service product group type	166
ServiceProductGroupType	166
Show Bookmark Tree in Menu	294
Show Hint In-Line	280
Slide-In Button Image	315
Slide-In Toobar	319
Stack Layout Type	281
stereotype	
configurable object classes	73
Sub-Menu Item Background Color	287
Sub-Menu Item Foreground Color	288
Sub-Menu Item Key Select Background Color	288
Sub-Menu Item Key Select Foreground Color	288
Sub-Menu Item Mouse Over Background Color	289
Sub-Menu Item Mouse Over Foreground Color	289
Sub-Menu Item Select Background Color	289
Tab Bottom Paddings	290
tabular dataset	
barrier-free	298
technical environment classes	164
Text Input Controls Foreground Color	290
text template	

ActivationEmailNewPassword	213
ActivationEmailURLLink	213
ASMT_ORG_Application	260
ASMT_ORG_Application ASMT_ORG_Artifact	268
ASMT_ORG_BusinessProcess	261
ASMT_ORG_Change ASMT_ORG_Goal	261, 269
	262
ASMT_ORG_ICTObject	263
ASMT_ORG_Map	263
ASMT_ORG_MarketProduct	264
ASMT_ORG_Organization	264
ASMT_ORG_Project	265
ASMT_ORG_Solution	266
ASMT_ORG_Strategic_TacticalBS	267
ASMT_ORG_Strategy	266
ASMT_ORG_VirtualOrganization	267
ASMT_PROC_Application	270, 275
ASMT_PROC_BusinessProcess	271
ASMT_PROC_Change	276
ASMT_PROC_Component	272
ASMT_PROC_Demand	272
ASMT_PROC_Map	273
ASMT_PROC_Organization	274
ASMT_PROC_Project	274
ASMT_PROC_Strategic_TacticalBS	275
AssignmentNew	215
AssignmentNoteCreated	216
AssignmentReassigned	217
AssignmentReminderNotification	218
AssignmentsReturned	219
AssignmentStatusChanged	220
ConsistencyMonitorDefault	248
ConsistencyMonitorMail	249
DSC_ActivationStandard	242
DSC_ContributionNotification FeedbackBot_ContactForm	243
	257 257
FeedbackBot_SpecificFeedback	245
ITMapNoteCreated MapiterChicatChanged	
MonitorObjectChanged	252
MonitorObjectCountdownReview	253
MonitorObjectDateAlert ManitorObjectNotChanged	254
MonitorObjectNotChanged NotificationMonitorDefault	255 251
	251
ObjectChangeDefaultResponsible	277
Workflow Activity Now	
WorkflowActivityNew WorkflowFinished	222 226
WorkflowPaused	
WUINIUWPauseu	228

WorkflowReminder	230
WorkflowResumed	232
WorkflowStepDelegated	234
WorkflowStepEscalated	236
WorkflowStepRefused	239
text template attributes	209
text templates	
attributes	209
Third-Party Service Data Security Warning	291
TimeSeriesGroup	
enumeration	167
uniqueness constraints	129
usage terms	
login	307
Usage Terms Acknowledgement Options	307
user event feedback	
skin configuration	314
User Events Feedback	
position	295
user group	
available object classes	73
user interface	
barrier-free	278
color	279
font	279
User menu button	292
Veiw Tab Foreground Color	323
Ver. Grid Size	366
view menu	
workflow diagram capability	363
View Print Layout	366
View Sub-Caption Font Color	297
Visual Selection Layout	291
Warning Dialog Background Color	311
Warning Dialog Foreground Color	311
warning message	
color	309
web link	
available object classes	73
configuring document category	159
Window Header Background Color	312
Window Header Foreground Color	312
wizard	

configurable object classes	73	
wizard tab	,,	
barrier-free	322	
	322	
word cloud report	004	
selection handles	291	
WorfklowChangeOwner	224	
workflow diagram		
aligning objects	363	
copy and paste	362	
deleting	362	
diagram menu	362	
diagram property menu	365	
edit menu	362	
format menu	363	
formatting connections	365	
grid	365	
resizing	363	
undo	362	
view menu	363	
WorkflowActivityNew	222	
WorkflowActivityRefuse	239	
WorkflowFinished	226	
WorkflowPaused	228	
WorkflowReminder	230	
WorkflowResumed	232	
WorkflowStepDelegated	234	
WorkflowStepEscalated	236	
Workspace Caption Font	297	